





# COMP3311

Week 2 Tutorial



# AGENDA



---

✓ Introduction

---

✓ Admin Stuff

---

✓ Tutorial questions

---

# ICE BREAKERS 😄

- **In your table groups (10min):**

- Introduce yourself!

- Name
    - Year
    - Degree
    - Spirit animal and why 🤔

- Discuss:



- ***Pretend it's the 1800s and there are no digital databases. You're running a library. How would you record and organize your data using pen and paper?***
    - Things to think about:
      - What kind of attributes would you record?
      - How would you group these attributes?
      - How would you link people to what they borrowed?
      - What challenges would arise with updates, lookups, or duplicates?




# DISCUSSION



## Answers:

- writing in cover of the book, name etc (attributes)
  - label each book with keys - genere, author name, title
    - can sort according to attributes !
  - challenges: handling updated data - important to have timestamps
- 
- 



# ADMIN STUFF

- **Getting help:**

- Discourse (forum)
- Help sessions (for assignments)
- Class email (cs3311@cse.unsw.edu.au)
- Email me (z5479432@ad.unsw.edu.au)

- **Assessment Structure**

- Quizzes (Weeks 2,3,4,7,8,10) - 12%
- Assignment 1 (Week 5) - 13%
- Assignment 2 (Week 10) - 15%
- Final (Exam period) - 60%

- **Tutorial**

- 1.5 hr tutorial going through tutorial questions
- Tutorial questions are based on content from the week before
- Solutions for tutorial questions come out the week after
- To access the work done in these tutorials:

<https://github.com/nicoleewang/tutoring/tree/main/3311/25t2/F12A>





# TUTORIAL QUESTIONS

Q6, Q7, Q9, Q11, Q18, Q19