

# Fare4U : Flight Fare Prediction Application

Flight Fare Prediction Summary

Data From Kaggle

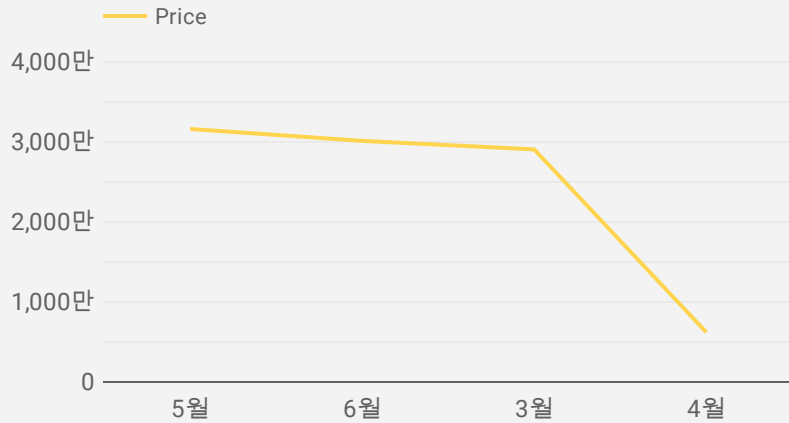
Total data  
**10,682**

Avg Fare Price  
**9,087.21**

Avg Journey Day  
**13.51**

Avg Duration Hour  
**10.2**

## Which month is best to depart?

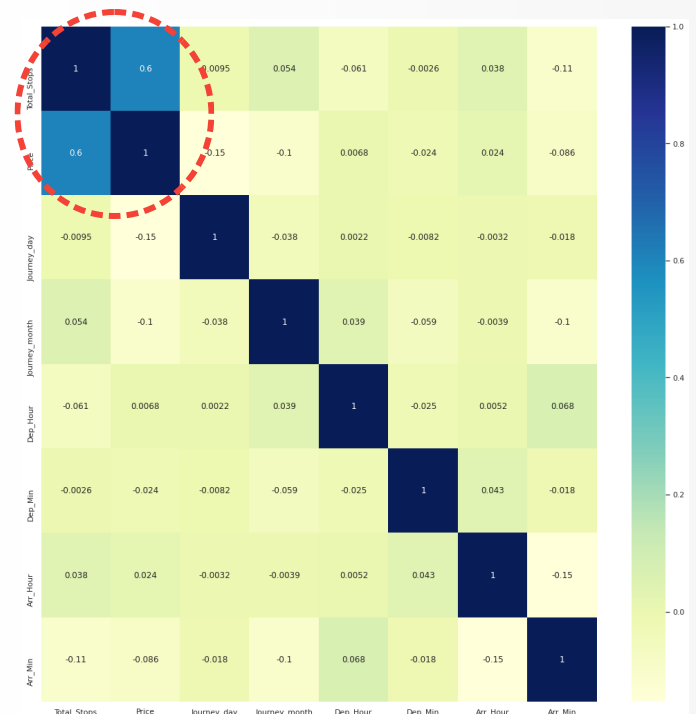


## Count and Fare with different Airline

	Airline	Count ▾	Fare
1.	Jet Airways	3,849	
2.	IndiGo	2,053	
3.	Air India	1,751	
4.	Multiple carriers	1,196	
5.	SpiceJet	818	

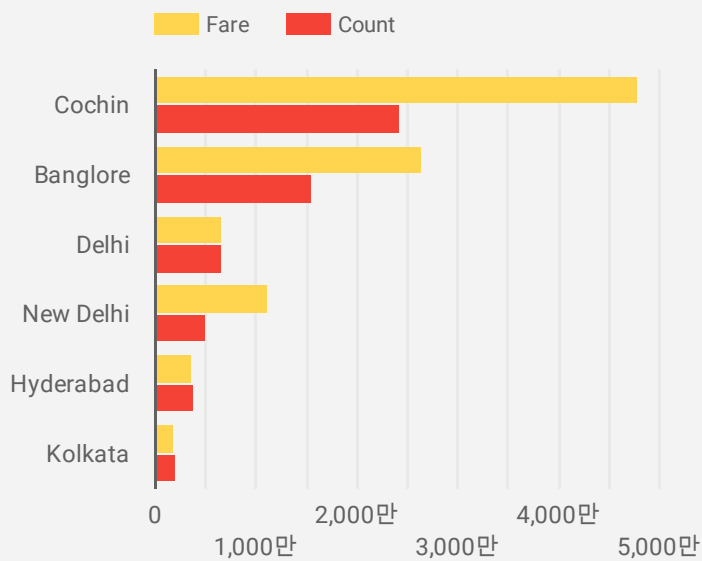
1 - 5 / 12 &lt; &gt;

## Heatmap of correlation between attributes

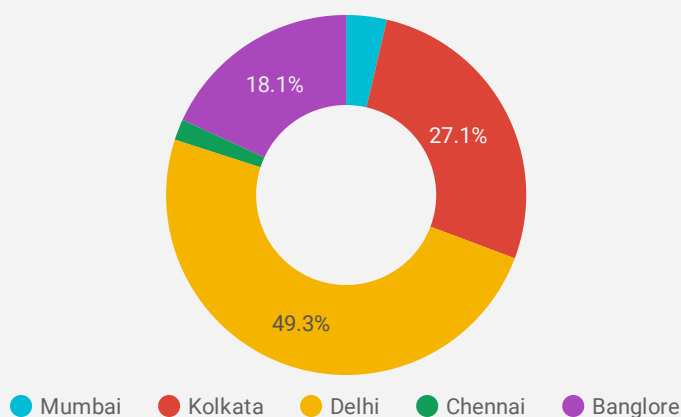


## Fare and Count by Destination

Goal: Engaged Users



## Fare rate by Origin



## What are the top total stops by fare?

