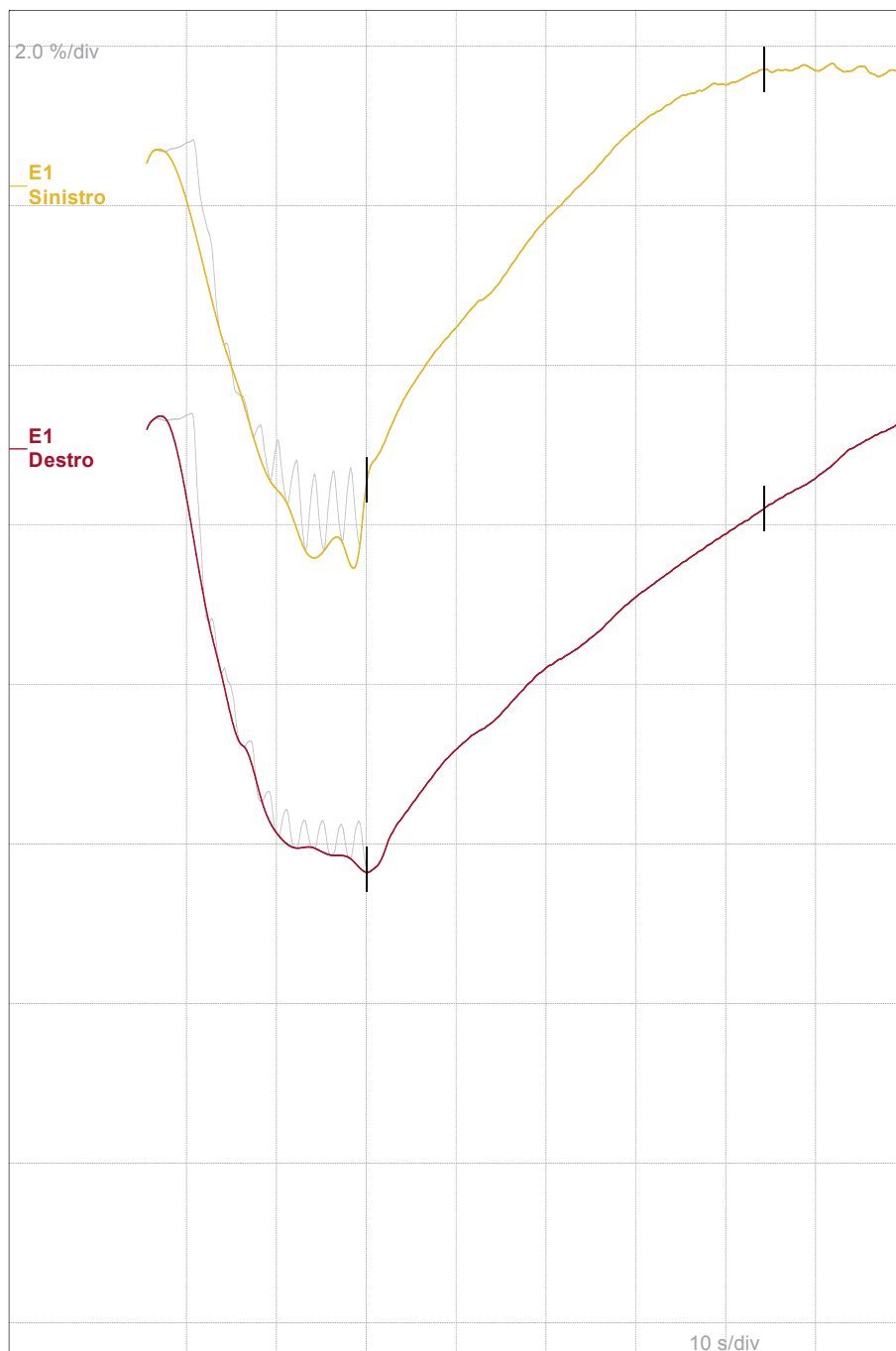


Esame <b>Light Reflection Rheography</b>					Ospedale / Reparto
Cognome, Nome <b>RAPARO, GUIDO</b>			ID-Paz. <b>1</b>		
Data Nascita <b>04-03-1977</b>	Età <b>38 Anni</b>	Altezza <b>175 cm</b>	Peso <b>80 kg</b>	Sesso <b>Masch.</b>	

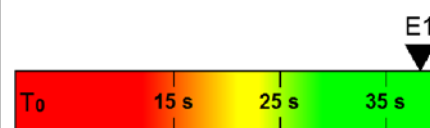


## Test del reflusso venoso (LRR)



Sinistro	T <sub>0</sub>	V <sub>0</sub>
----------	----------------	----------------

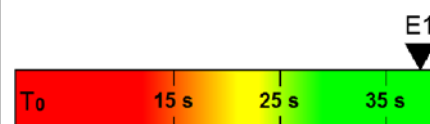
E1	44.1 s	3.7 %
----	--------	-------



Esame	Orario
E1 Standard	18:21

Destro	T <sub>0</sub>	V <sub>0</sub>
--------	----------------	----------------

E1	44.1 s	5.5 %
----	--------	-------



T<sub>0</sub> Tempo di riempimento  
V<sub>0</sub> Sangue movimentato

Note:

E1: SITUAZIONE NORMALE , NON PATOLOGICA