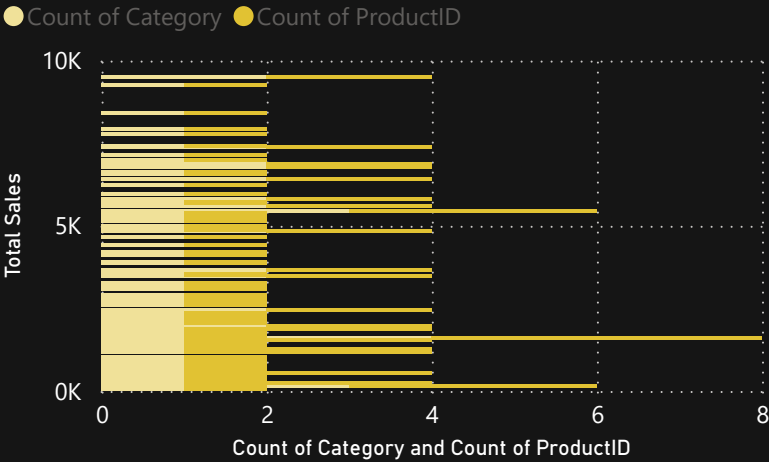


Sales Performance Analysis Dashboard

This dashboard provides insights into total sales performance by product, region, and time. Use filters to explore key metrics interactively.

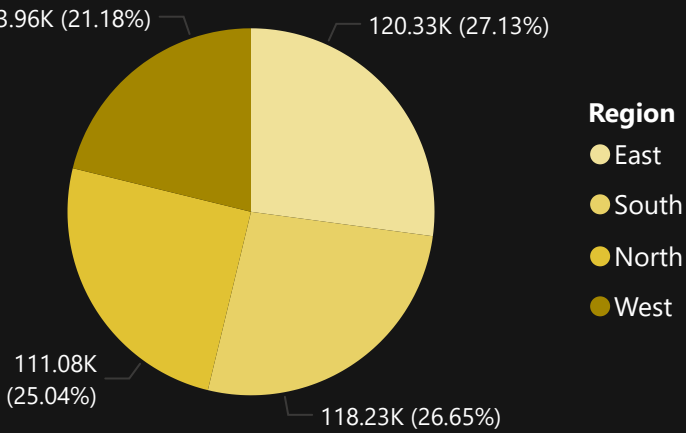
Count of Category and Count of ProductID by Total Sales



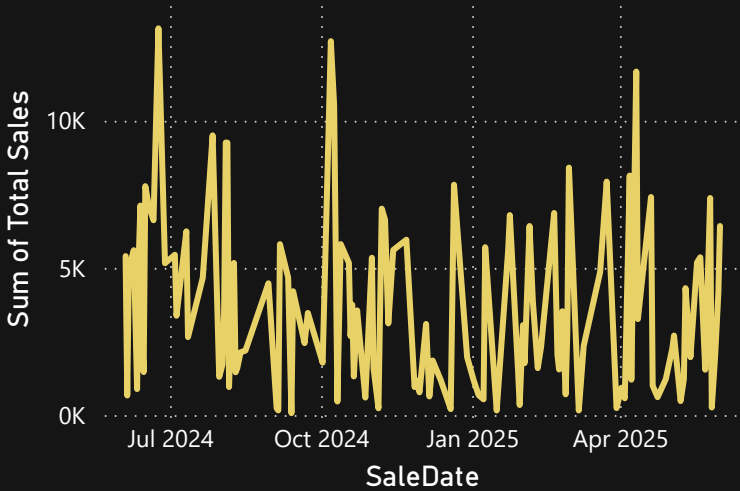
| SalespersonID | SalespersonName | Sum of Total Sales |
|---------------|------------------|--------------------|
| 26 | Joseph Pugh | 19,162.14 |
| 25 | Regina Perez | 16,407.01 |
| 14 | Travis Thompson | 16,337.44 |
| 46 | Victoria Hubbard | 16,049.67 |
| 38 | Jean Beard | 15,669.60 |
| 69 | Cheryl Gutierrez | 14,433.40 |
| 66 | Kayla Archer | 13,960.71 |
| 33 | Tanya Walters | 13,762.98 |
| 16 | Jonathan Hogan | 13,309.69 |
| 37 | Jasmine Rowe | 12,611.93 |
| 6 | Erin Burgess | 12,530.43 |

Total4,43,590.71

Sum of Total Sales by Region



Sum of Total Sales by SaleDate



Region



Category

