



3.28M

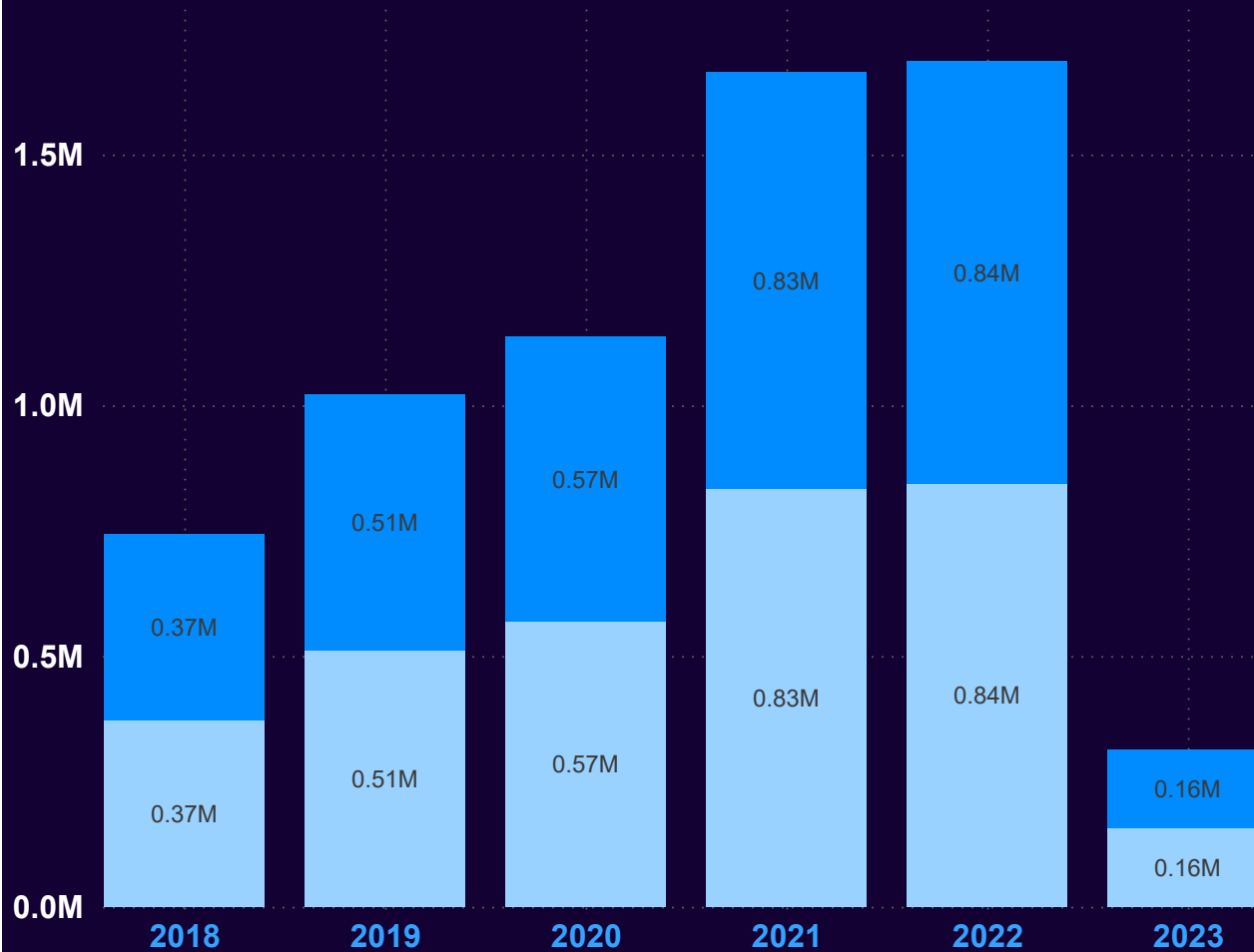
3.28M

3.32M

3.25M

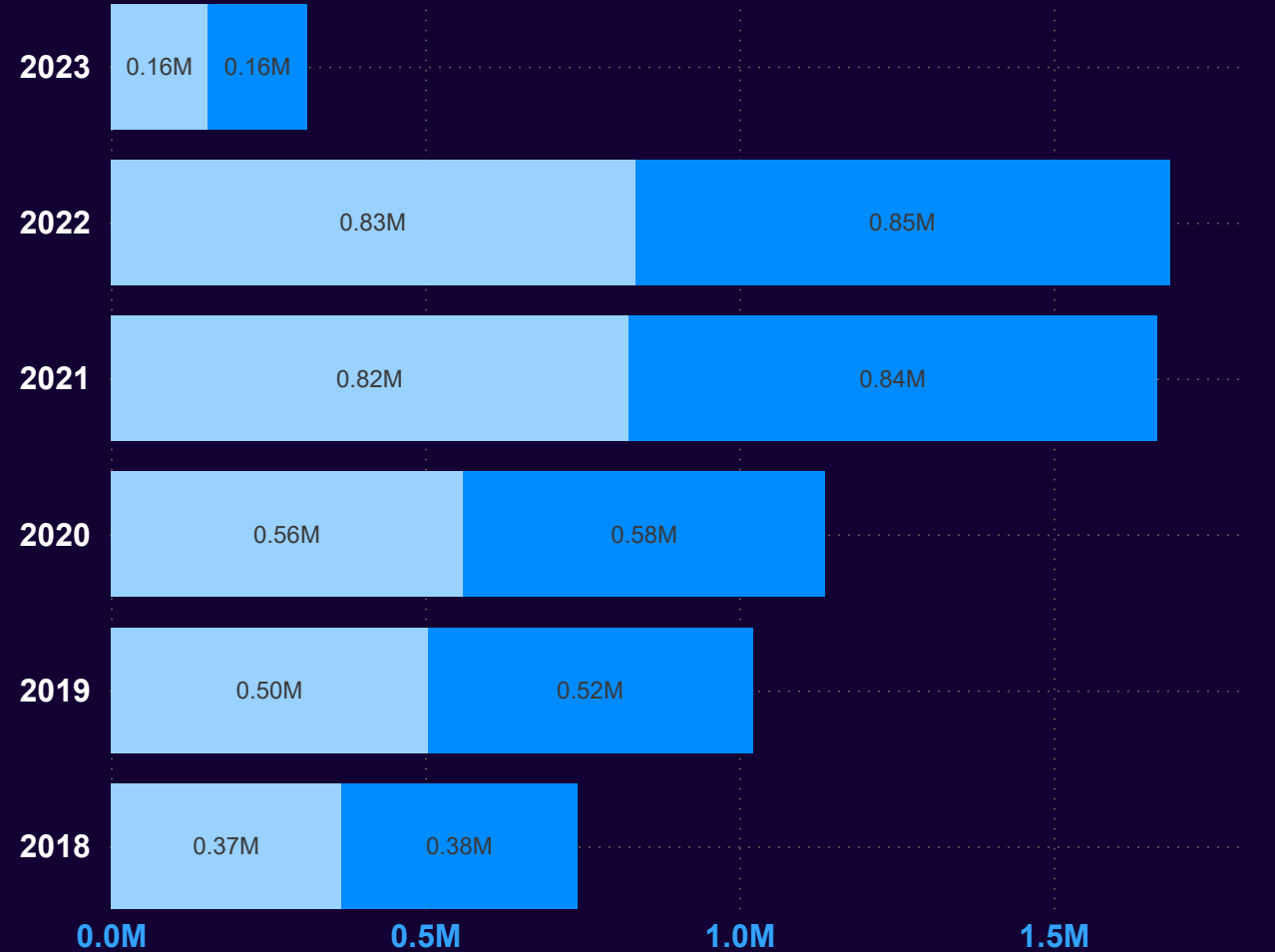
### Tata Consultancy Market Summary

Sum of Tata Open Sum of Tata Close



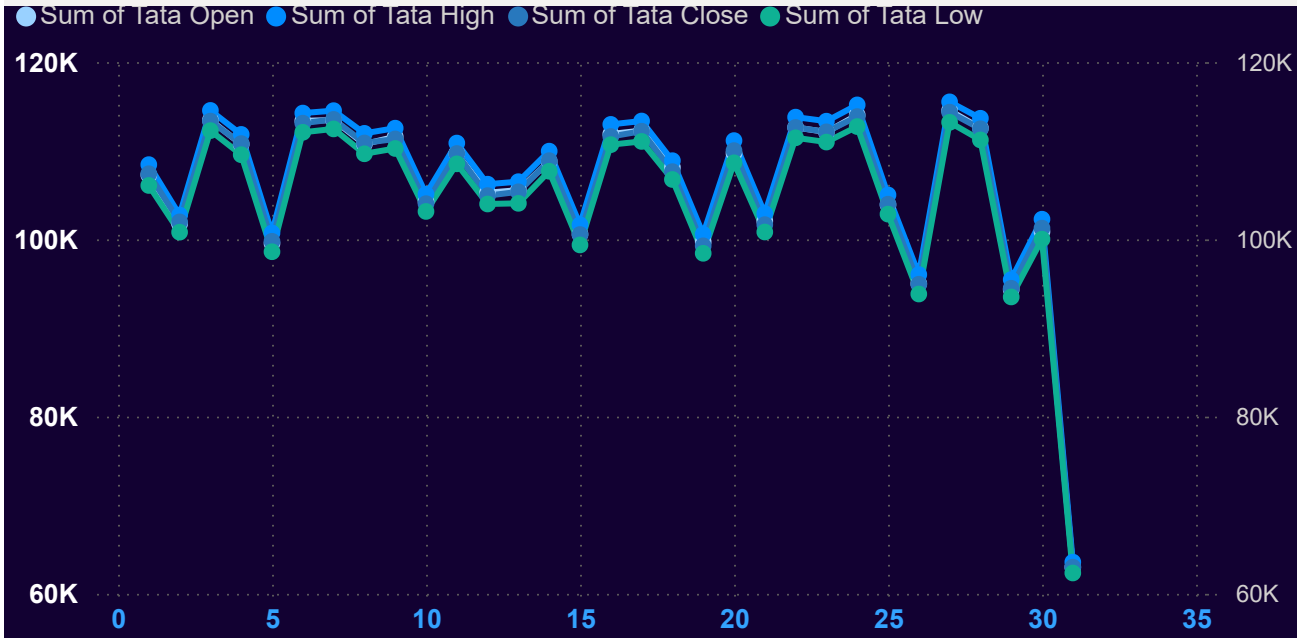
### Tata Consultancy Market Summary

Sum of Tata Low Sum of Tata High

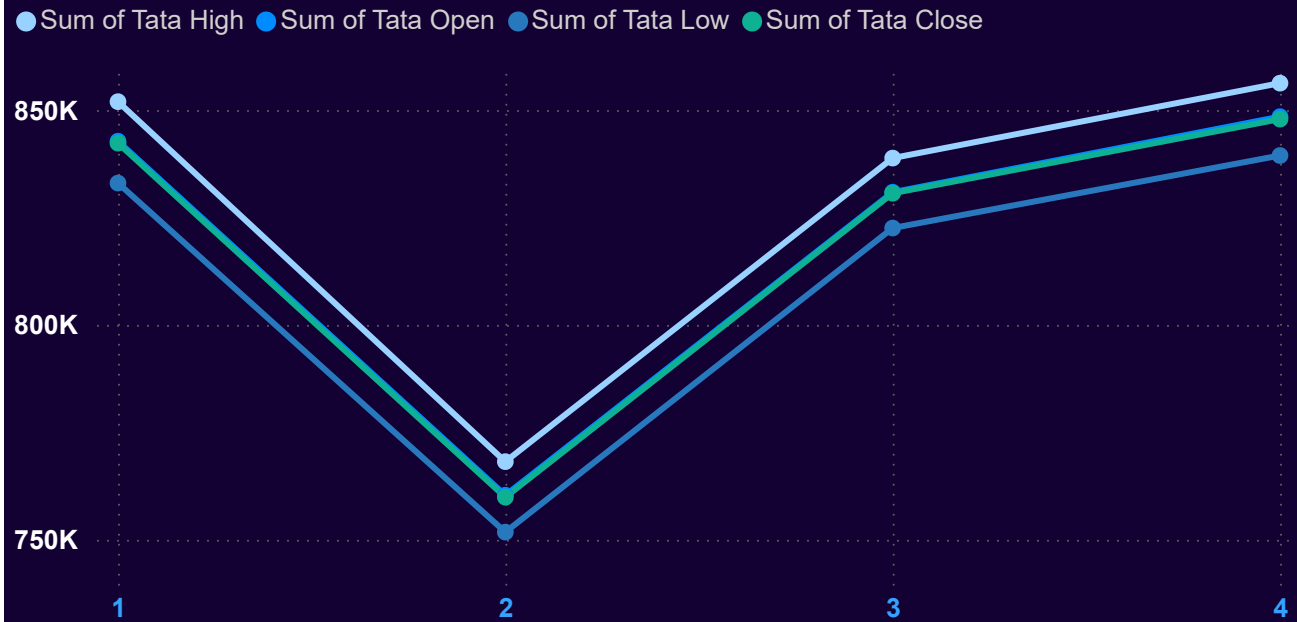


Auto recovery contains some recovered files that haven't been opened.

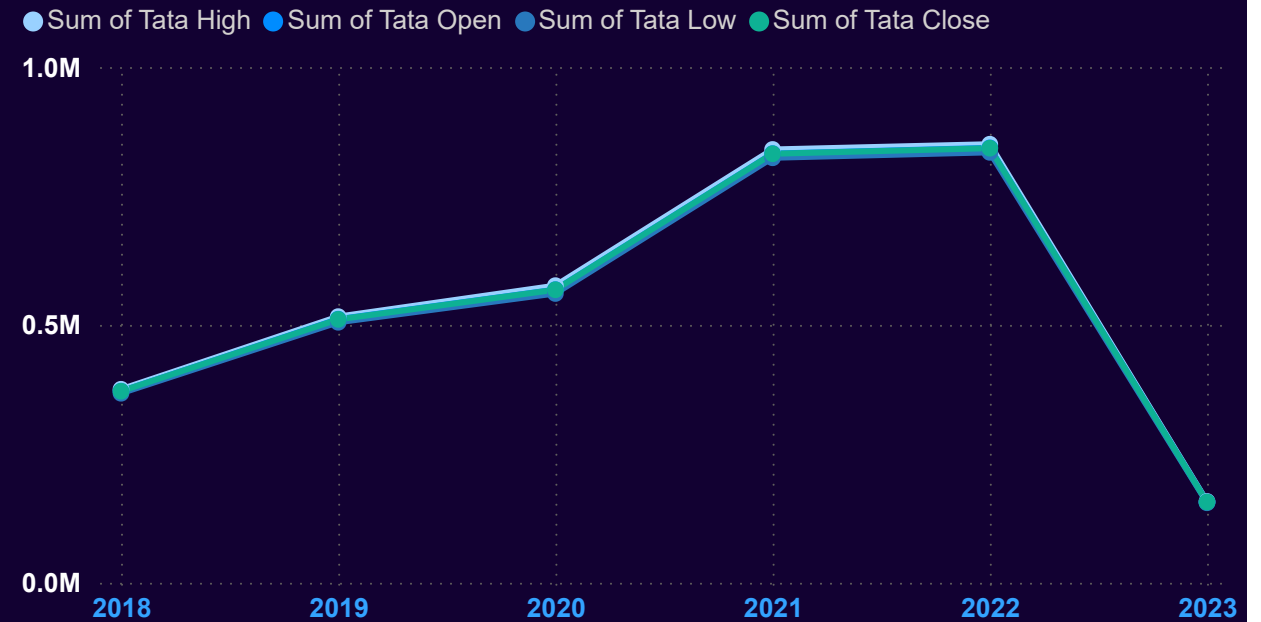
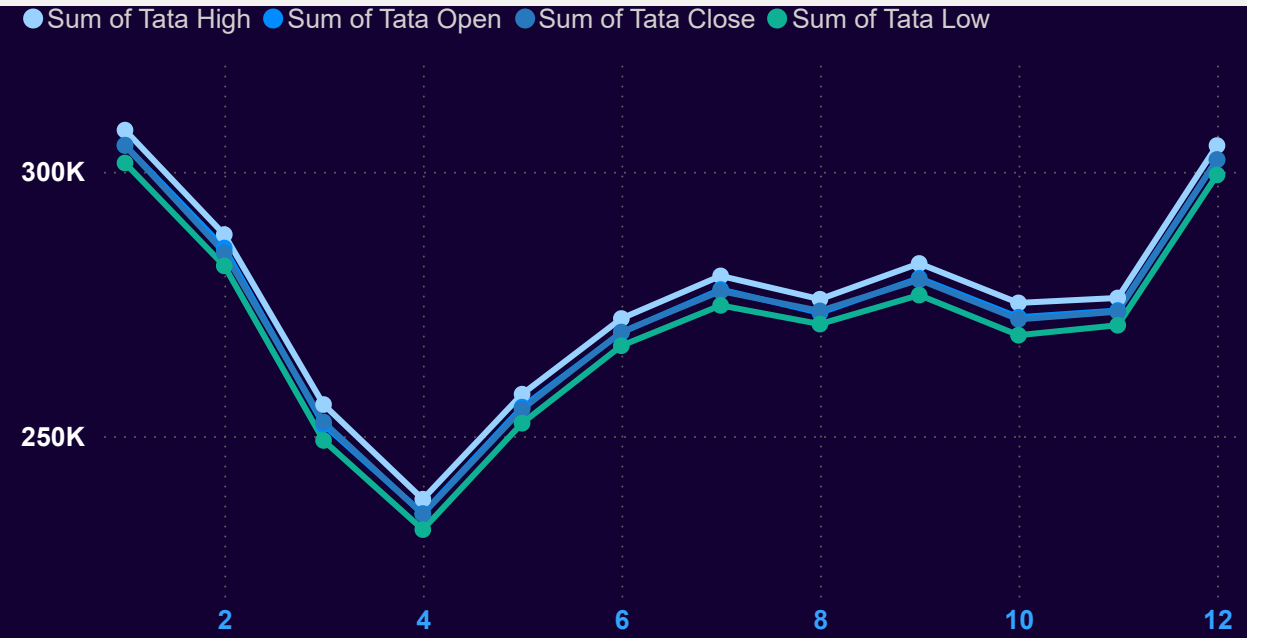
[View recovered files](#)



TCS Stock Quarter



TCS Stock Year



3/26/2018	1,409.50	1,413.70	1,390.78	1,408.50
3/23/2018	1,401.00	1,417.05	1,399.03	1,409.07
3/16/2018	1,434.40	1,436.00	1,402.50	1,412.85
3/20/2018	1,410.00	1,436.60	1,409.50	1,432.43
3/19/2018	1,414.50	1,424.00	1,410.00	1,415.50
3/22/2018	1,429.97	1,437.97	1,411.28	1,415.68
3/27/2018	1,412.50	1,431.50	1,411.53	1,423.85
3/28/2018	1,417.95	1,437.50	1,412.50	1,424.57
4/2/2018	1,420.00	1,457.00	1,420.00	1,454.82
3/21/2018	1,436.25	1,442.15	1,425.00	1,428.38
3/15/2018	1,447.50	1,451.28	1,427.80	1,434.85
3/13/2018	1,462.45	1,469.85	1,436.00	1,443.40
3/14/2018	1,446.47	1,461.53	1,437.53	1,443.45
4/4/2018	1,464.72	1,467.00	1,446.00	1,455.45
4/3/2018	1,446.05	1,464.95	1,446.05	1,455.63
4/9/2018	1,469.85	1,481.75	1,457.50	1,461.95
4/5/2018	1,463.28	1,481.88	1,460.18	1,478.97
4/10/2018	1,462.85	1,478.63	1,462.85	1,468.80
4/6/2018	1,477.00	1,480.00	1,463.28	1,475.15
<b>Total</b>	<b>32,82,408.75</b>	<b>33,15,146.94</b>	<b>32,46,703.48</b>	<b>32,80,687.32</b>