

Overview of Sales Report 2014-2017

Record Count
337
↑ 17.0%

Total Sales
103.7K
↑ 9.6%

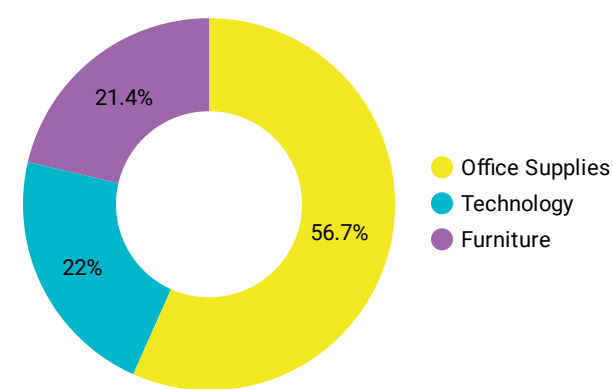
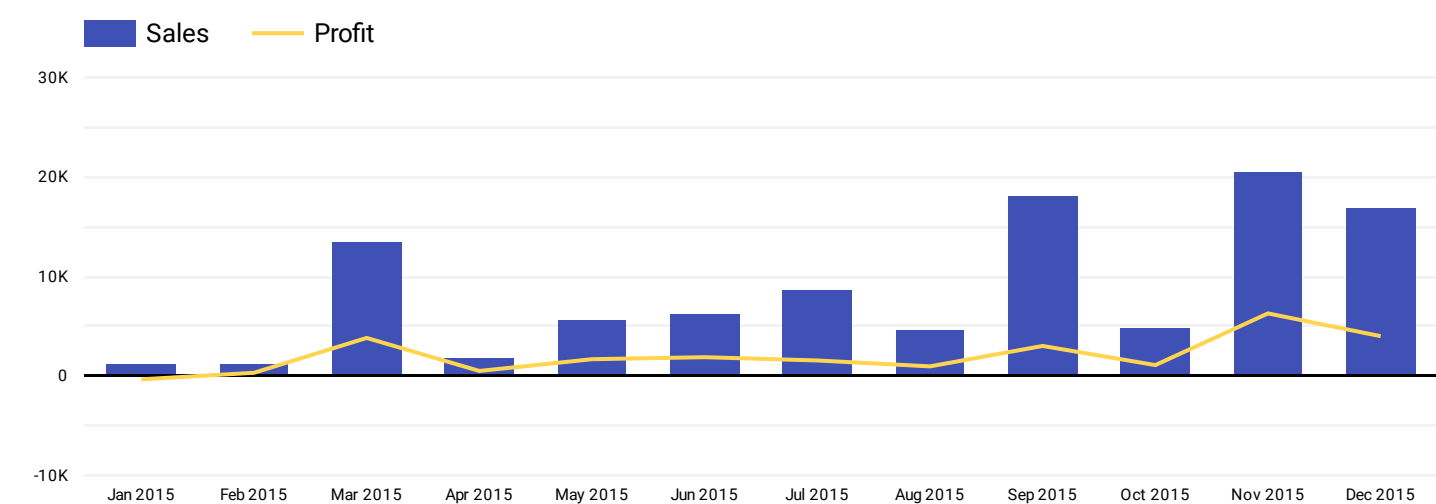
Total Profit
24.6K
↑ 20.9%

%Profit
23.7%
↑ 10.3%

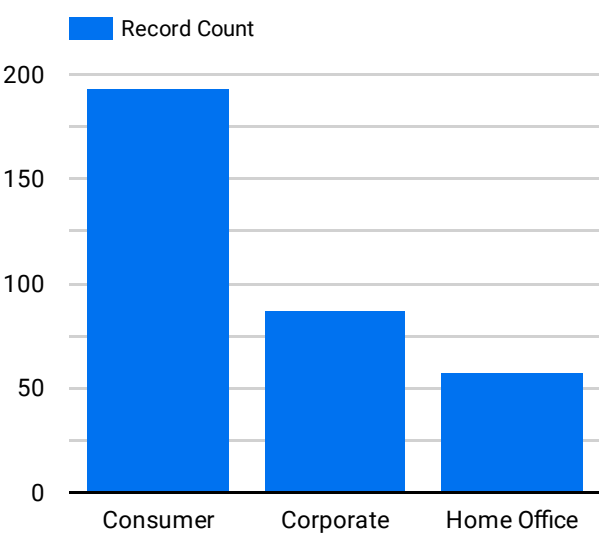
Total Quantity
1,241
↑ 13.1%

Jan 1, 2015 - Dec 31, 2015

State: Washington, New York (2)

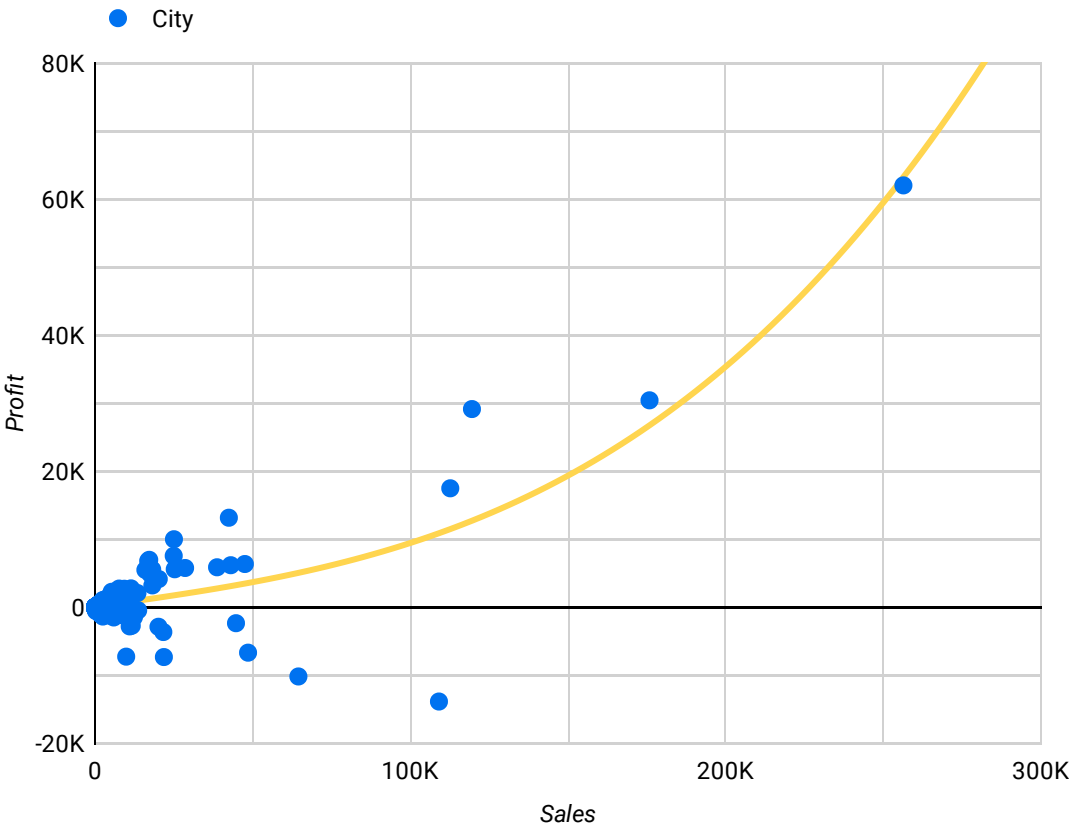
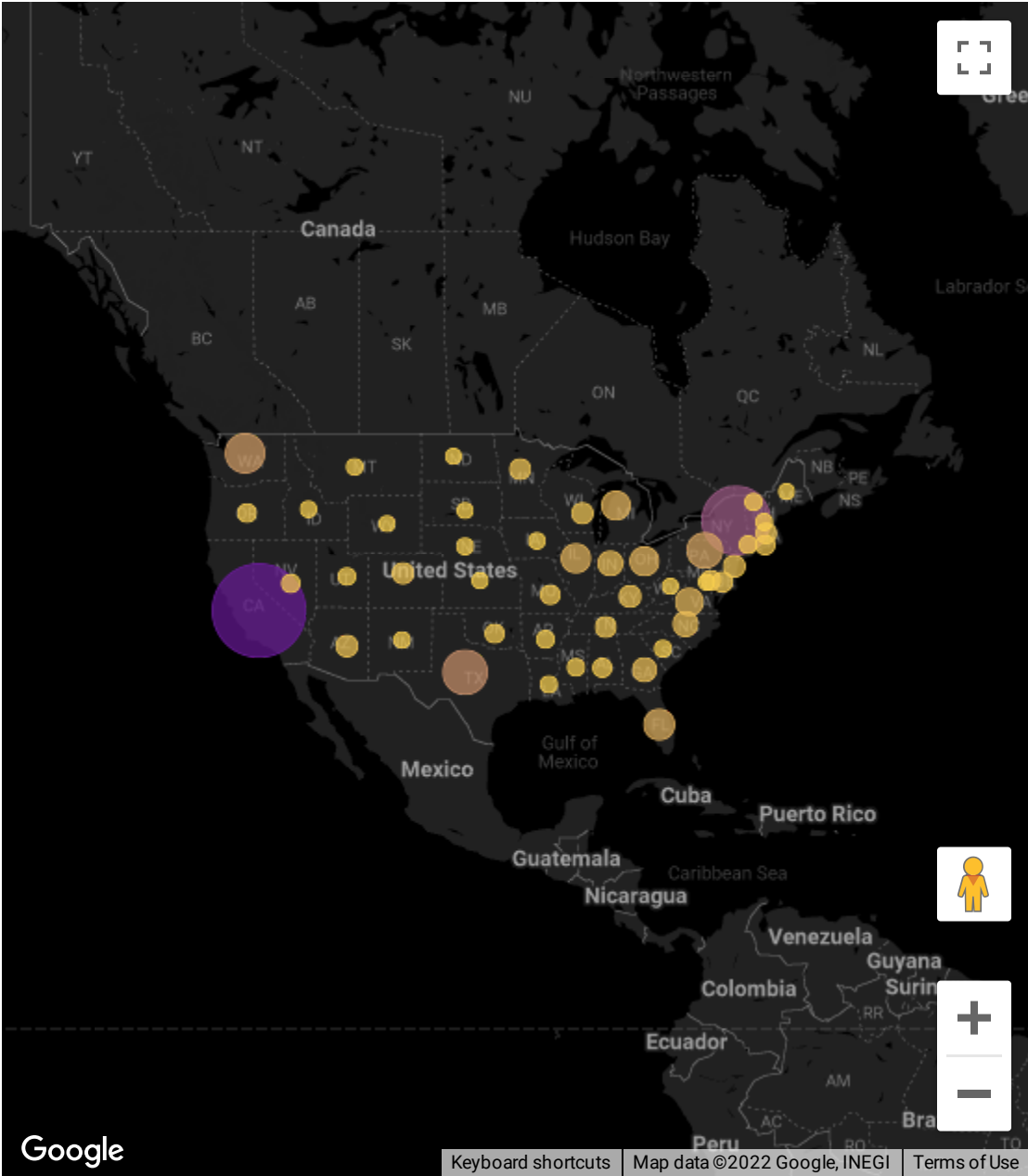


	Customer Name	Postal Code	State	City	Record Count	Avg Sales	Avg Profit
1.	Naresj Patel	10024	New York	New York City	10	338.56	80.01
2.	Peter Fuller	10035	New York	New York City	10	767.82	54.33
3.	Tamara Manning	13021	New York	Auburn	6	32.21	7.46
4.	Tamara Willingham	98105	Washington	Seattle	5	842.13	119.62
5.	Dave Hallsten	10035	New York	New York City	5	289.13	91.31
6.	Andy Gerbode	10011	New York	New York City	5	130.95	-16.14
7.	Valerie Dominguez	10011	New York	New York City	5	444.01	168.39
8.	Natalie Webber	10024	New York	New York City	5	676.9	216.59
9.	Keith Dawkins	10024	New York	New York City	5	1,170.1	501.82



Overview of Sales Report 2014-2017

Segment



Sales 919.91 • 457,687.63 Sales 919.91 457,687.63