


<b>Project – External Documentation</b>	
COMP6115   COMP6115001 Object Oriented Analysis & Design	
<i>Odd Semester Year 2024/2025</i>	

- **Project Title**

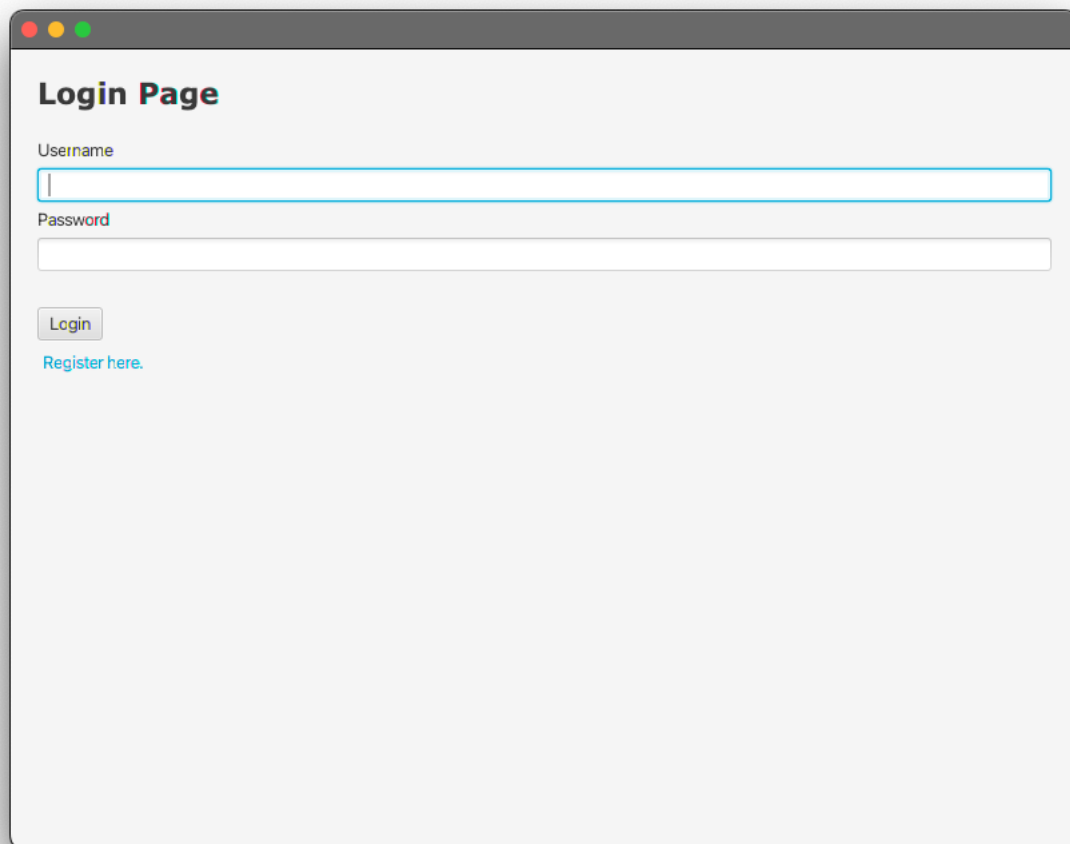
CalouseLF

- **Introduction**

This documentation provides an insight on a project called CalouseLF which is a marketplace application specifically designed to facilitate the buying and selling of second-hand clothing easily and safely. Before running the application, please proceed to import the database into MySQL from the provided create+insert.sql file.

- **Report / Documentation**

1. **Login Page**



**Login Page**

Username

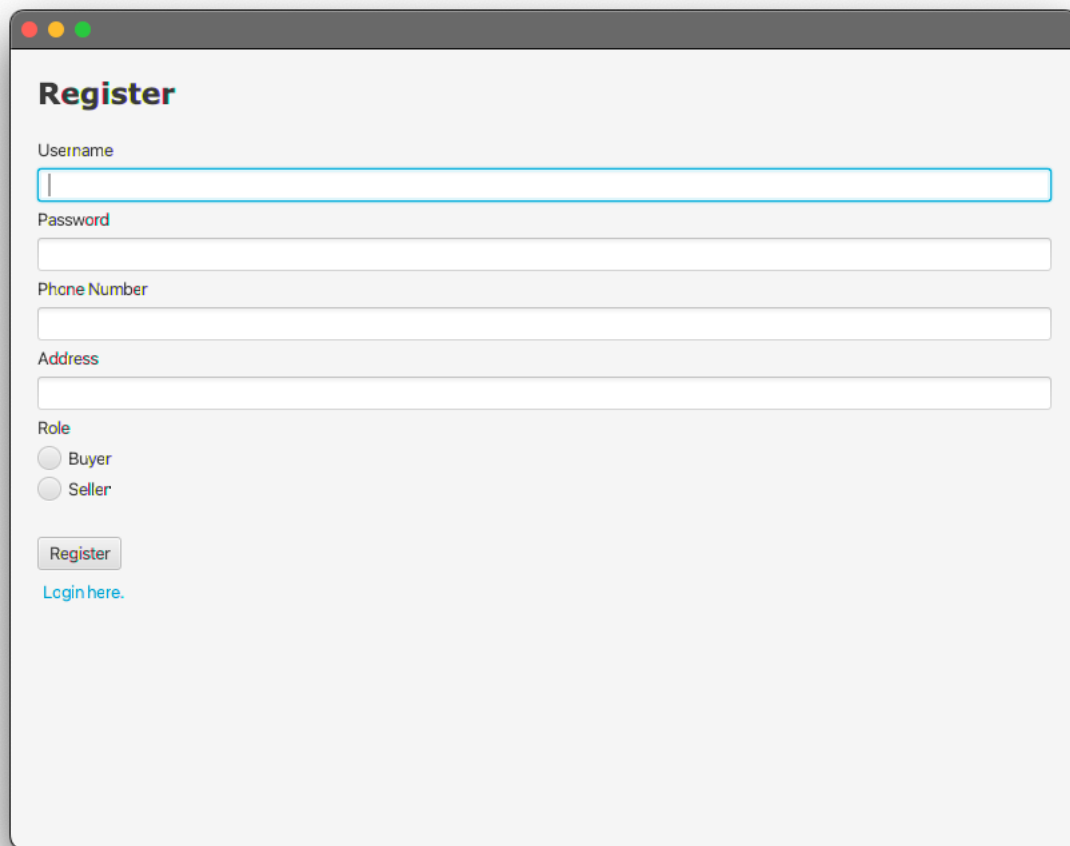
Password

Login

[Register here.](#)

Here, user with registered account can log on to the application using provided credentials. There is a hyperlink to register page as well if user are not registered.

## 2. Register Page



**Register**

Username

Password

Phone Number

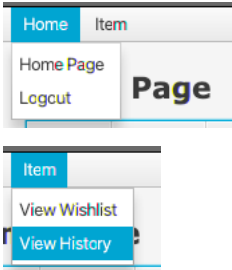
Address

Role  
☐ Buyer  
☐ Seller

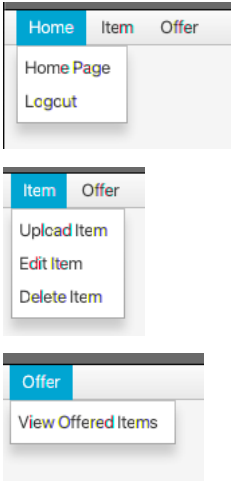
[Login here.](#)

In the register page, user are prompted to register into the application by providing some informations. There are several validations as well to make sure the information provided is valid. User can choose 2 roles between buyer and seller.

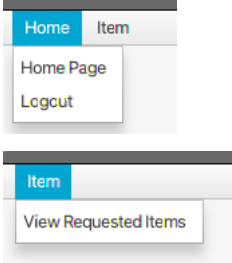
3. Navbar (Buyer)



4. Navbar (Seller)

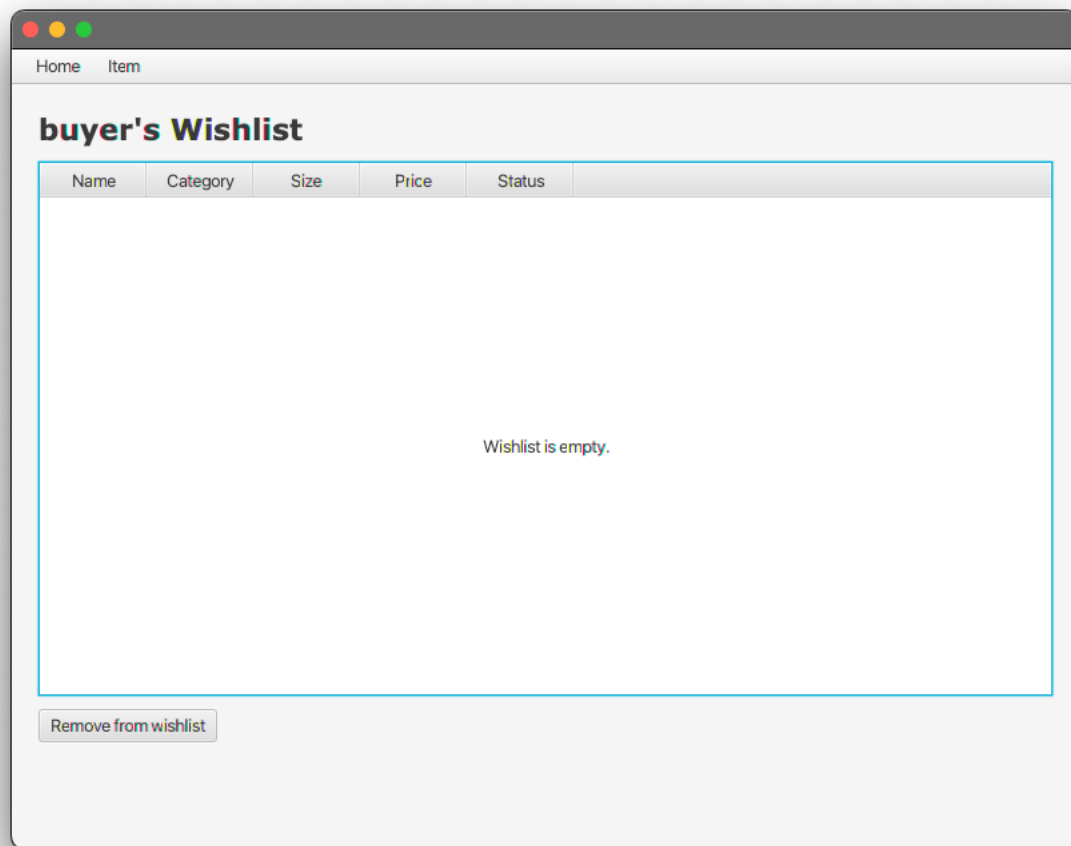


5. Navbar (Admin)





## 7. Wishlist Page



After adding the item to wishlist, the buyer can view them here. If the buyer decided to change their mind, they can also remove the selected item from the wishlist.

8. Transaction History Page

HomeItem

Transaction History

Transaction ID	Item	Category	Size	Price	
2735cadb-3f4d-4da8-ac76-f1ef7b66b643	asdfsdf	asdf	hahaha	123	
8fabcdc5-f939-4381-8f1f-567cdbeb1b94	hfdasg	asdfg	123	423	
bd939507-e63b-4f39-be6c-ac8efd94af5b	hfdasg	asdfg	123	423	

The buyer can view all of the transaction details of every purchase that has been made over the application.

## 9. Upload Item Page

Home Item Offer

### Upload Item

Name	Category	Size	Price	Status	
asdfasdf	asdf	hahaha	123	Approved	
hfdasg	asdfg	123	423	Approved	

Name

Category

Size

Price

The seller can request to upload a new item to the marketplace and wait for the admin to approve it. After approved, the seller's new item will be available to the marketplace.

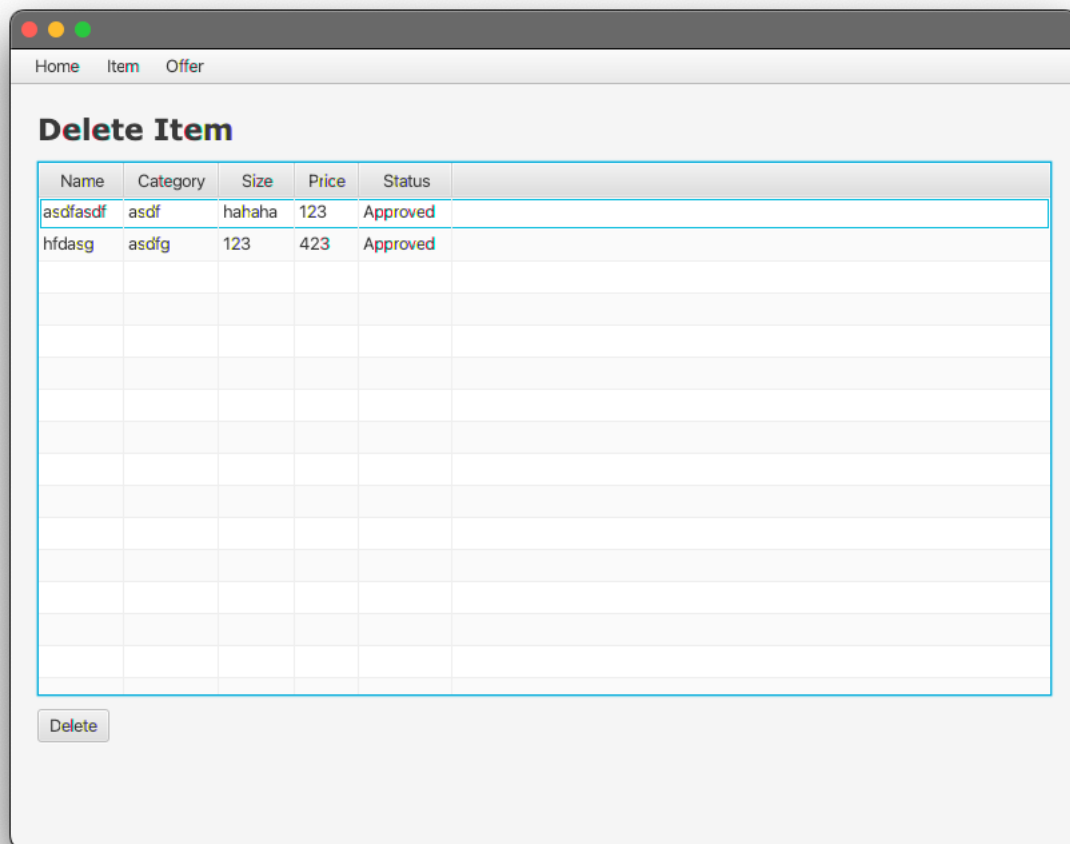


## 10. Edit Item Page

[illegible]

If there are any informations of an item that the seller would change, they could select the item from the table and modify the details from the provided text field, and change it using the edit button.

## 11. Delete Item Page



The seller can choose to remove the item from the marketplace by selecting it and pressing the delete button.

## 12. View Offered Items Page

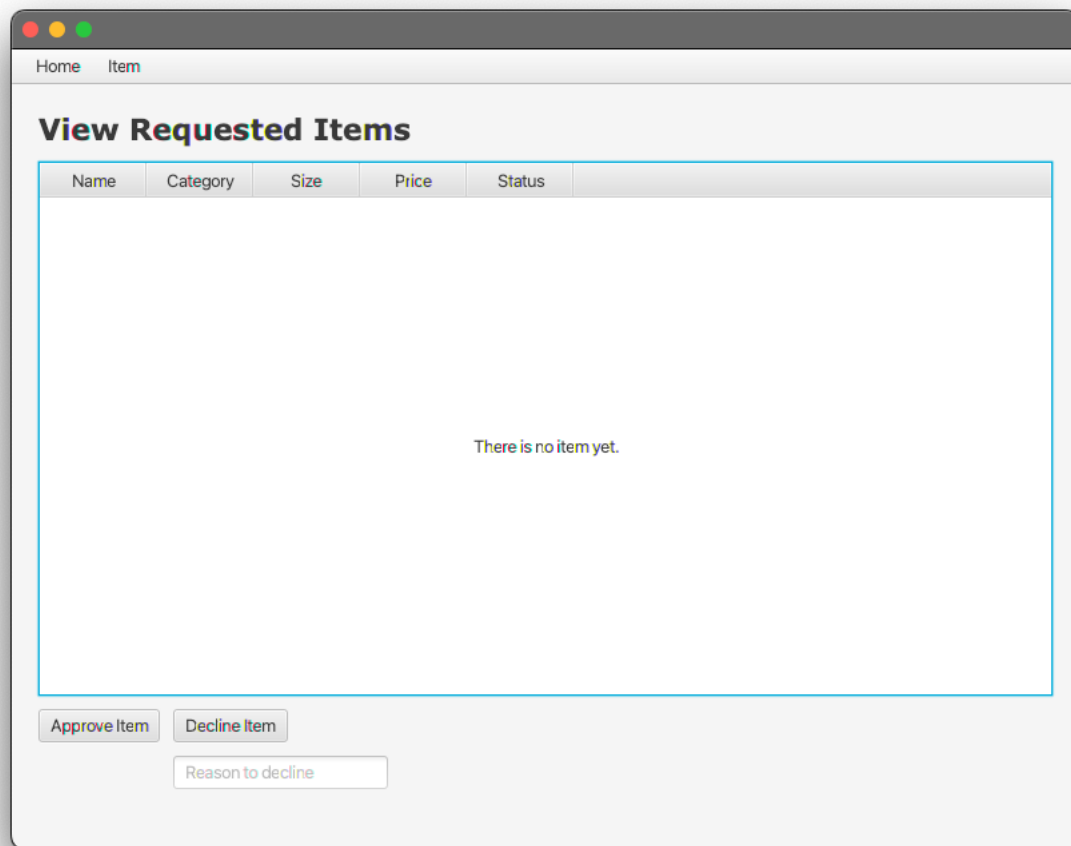
Home Item Offer

### Offered Items

Name	Original Price	Offered Price	Offerer
No offers found.			

The seller can view all of the offers that the buyer has made to their item. After that, they can choose to either accept or decline it with a reason.

### 13. View Requested Items Page



The admin can view all of the items requested by the seller to be sold in the marketplace. Here, the admin can also either approve it or decline it with a reason.

There are 3 credentials provided for each role:

- Buyer
  - Username: buyer
  - Password: buyer
- Seller
  - Username: seller
  - Password: seller
- Admin
  - Username: admin
  - Password: admin

- **Reference**

- <https://openjfx.io/javadoc/17/>

- **Group Member**

- 2602105046 – Daniel Adamlu
  - 2602100171 – Andrew Nicholas
  - 2602101514 – Valentcia Angelica
  - 2602103785 – Divia Kusno