

# SALES ANALYSIS | AMAZON PRODUCTS



## FILTER

Product Ca...

All

Qtr

All

\$2.18M

YTD Sales

\$811.09K

QTD Sales

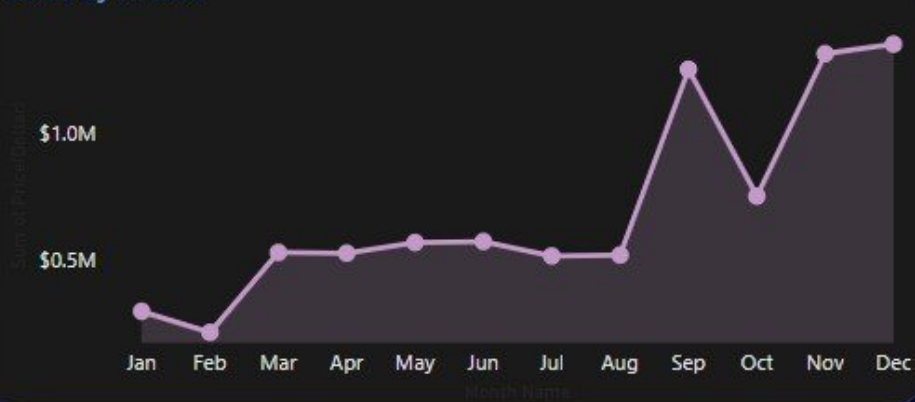
27.75K

YTD Product Sales

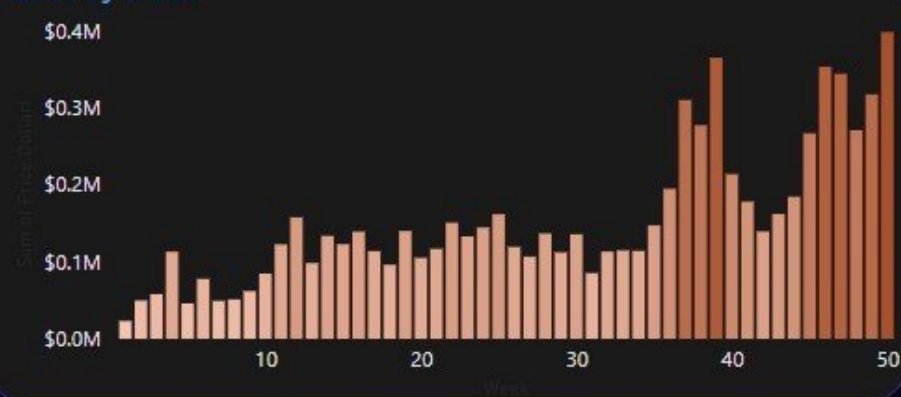
19.42M

YTD Reviews

### Sales by Month



### Sales by Week



### Sales by Product Category

Product Category	YTD Sales	QTD Sales	% YTD Sales
Men Shoes	\$9,40,266	\$3,25,090	43.18%
Camera	\$4,92,521	\$1,88,381	22.62%
Men Clothes	\$3,57,644	\$1,36,700	16.42%
Car Accessories	\$2,37,290	\$91,359	10.90%
Toys	\$1,10,839	\$30,382	5.09%
Mobile & Accessories	\$39,178	\$39,178	1.80%
Total	\$21,77,738	\$8,11,090	100.00%

### Top 5 Product by YTD Sales

Nikon Wi...	\$34K
Atomos N...	\$28K
Solid Gear...	\$27K
Canal Toy...	\$22K
Vince Ca...	\$19K

### Top 5 Product by YTD Reviews

SanDisk 1...	0.40M
SanDisk 1...	0.34M
SanDisk 4...	0.23M
JETech Scr...	0.16M
WOLVERI...	0.14M

# SALES ANALYSIS | AMAZON PRODUCTS

amazon

- ☐ Audio Video
- ☐ Camera
- ☐ Car Accesso...
- ☐ Laptop
- ☐ Men Clothes
- ☒ Men Shoes
- ☐ Mobile & Ac...
- ☐ Toys

Men Shoes

Qtr

All

\$940.27K

YTD Sales

\$325.09K

QTD Sales

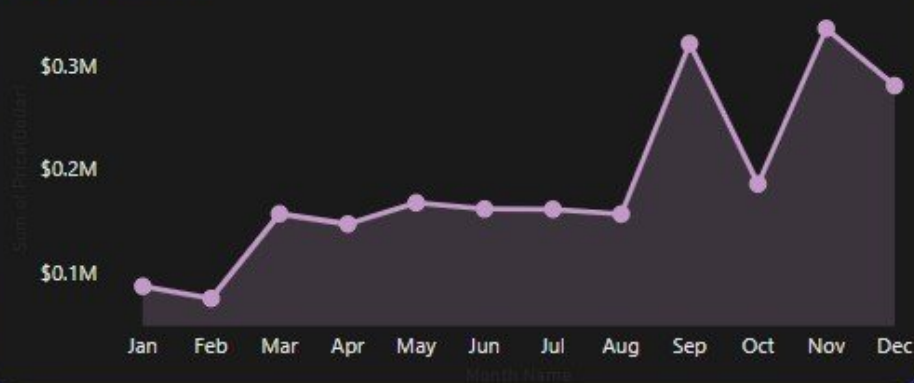
9.53K

YTD Product Sales

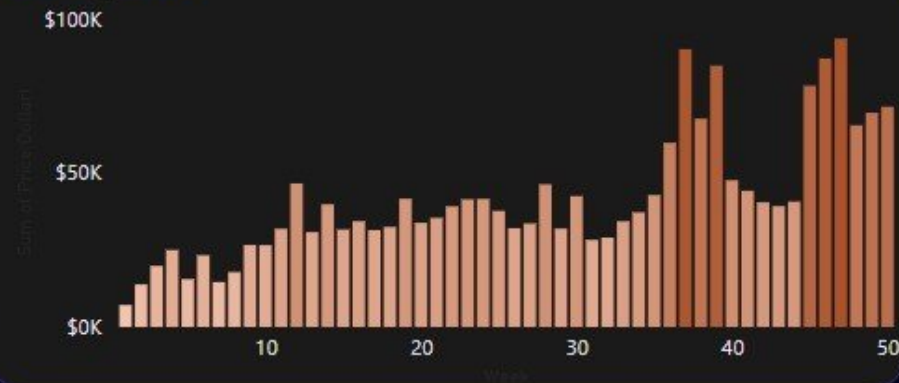
6.26M

YTD Reviews

Sales by Month



Sales by Week



Sales by Product Category

Product Category	YTD Sales	QTD Sales	% YTD Sales
Men Shoes	\$9,40,266	\$3,25,090	100.00%
Total	\$9,40,266	\$3,25,090	100.00%

Top 5 Product by YTD Sales

Solid Gear...	\$27K
Vince Ca...	\$19K
Propper ...	\$17K
WOLVERI...	\$15K
BASS OUT...	\$14K

Top 5 Product by YTD Reviews

WOLVERI...	0.14M
Clarks Bus...	0.13M
Vince Ca...	0.10M
Shoes for ...	0.08M
BASS OUT...	0.08M



# SALES ANALYSIS | AMAZON PRODUCTS



\$940.27K

YTD Sales

\$325.09K

QTD Sales

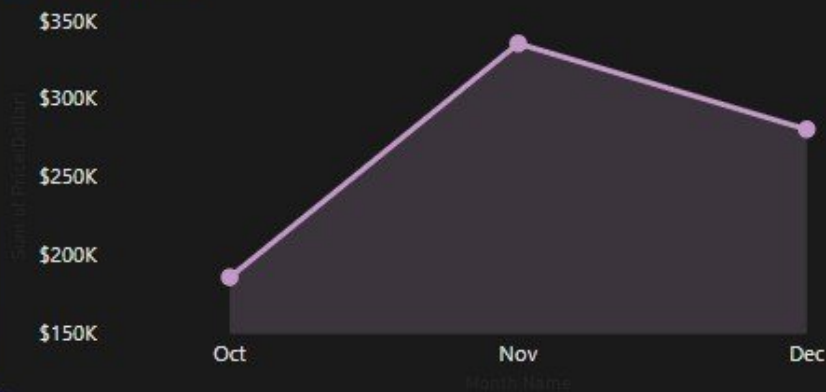
9.53K

YTD Product Sales

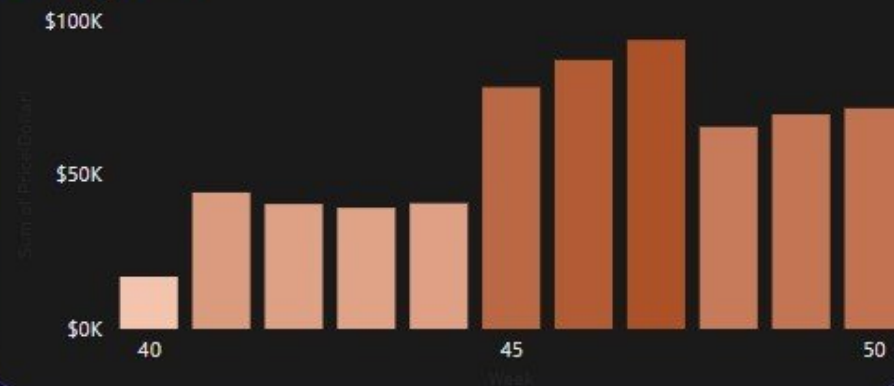
6.26M

YTD Reviews

Sales by Month



Sales by Week



Sales by Product Category

Product Category	YTD Sales	QTD Sales	% YTD Sales
Men Shoes	\$9,40,266	\$3,25,090	100.00%
Total	\$9,40,266	\$3,25,090	100.00%

Top 5 Product by YTD Sales



Top 5 Product by YTD Reviews

