

Brand Guidelines

Jun 27, 2025

Table of Contents

Messaging	1.1	Overview	Usage Parameters	4.1	Clear Space
	1.2	Personality Tenets		4.2	Pairing
	1.3	Expressing Our Brand		4.3	Do Not's
	1.4	Expressing Our Product	Color & Typography	5.1	Color Palette
	1.5	Taglines		5.2	Neutral Palette
Visual Identity	2.1	Logomark		5.3	Accent Palette
	2.2	Logomark Inverse		5.4	Typography
	2.3	Primary Logo		5.5	Font Sheet
	2.4	Primary Logo Inverse		5.6	Type Hierarchy
Brand Architecture	3.1	Sub-brand System		5.7	Do Not's
	3.2	Horizontal Lockup	Applications	6.1	Wearables
	3.3	Horizontal Construction		6.2	Swag
	3.4	Vertical Lockup			
	3.5	Vertical Construction			

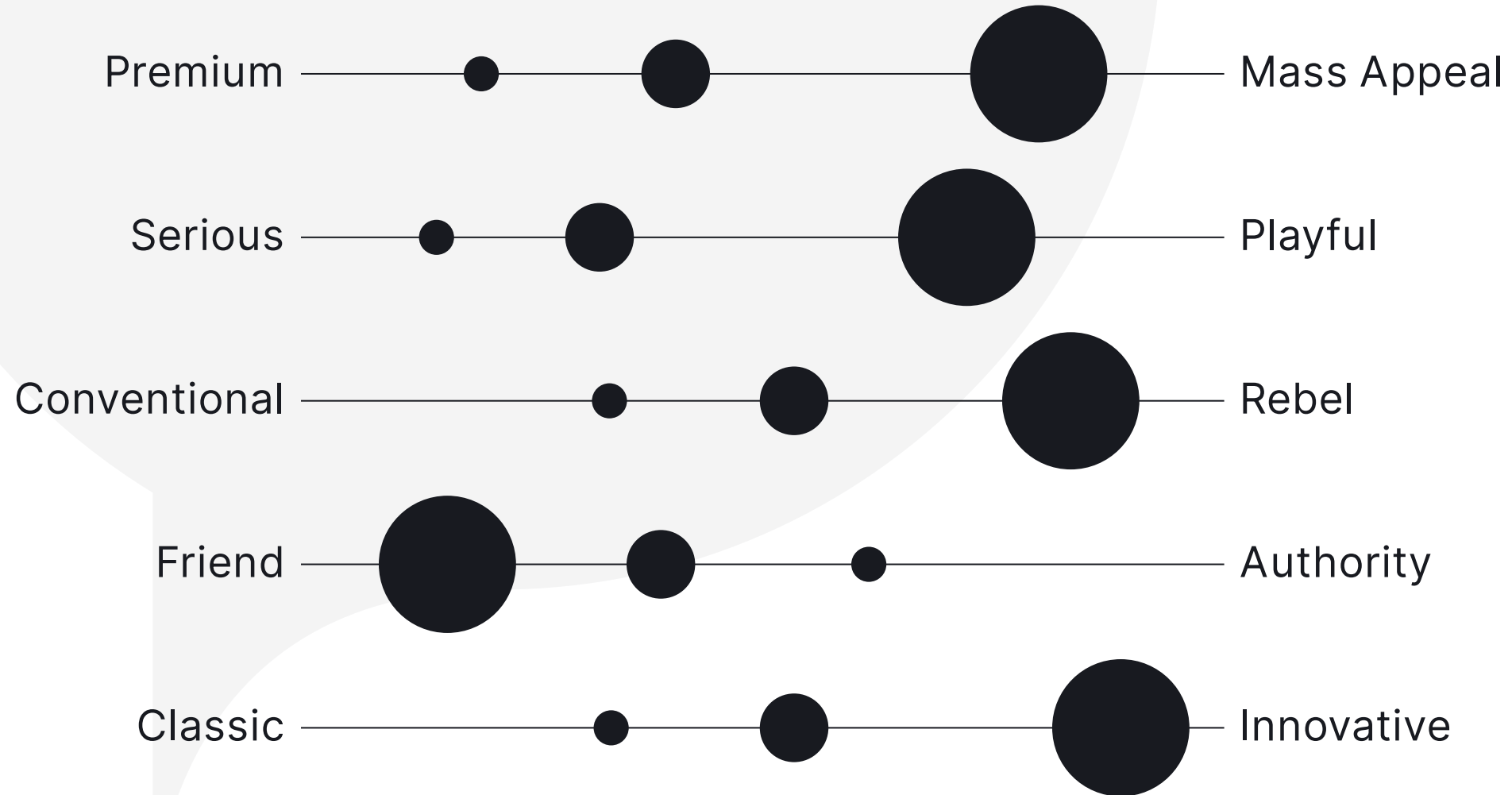
1.

Beliefs & Messaging

Jun 27, 2025

Trypzy's mission is to make A to Z of travel easy!

Frictionless.
Concierge.
Reliable.



Trypzy is:

- ★ A Friend
- ★ Innovative solution
- ★ Creative

Is not:

- ☒ Overtly premium
- ☒ Careless

Trypzy as a Product is:

- ★ A Friend
- ★ Innovative solution
- ★ Creative

Is not:

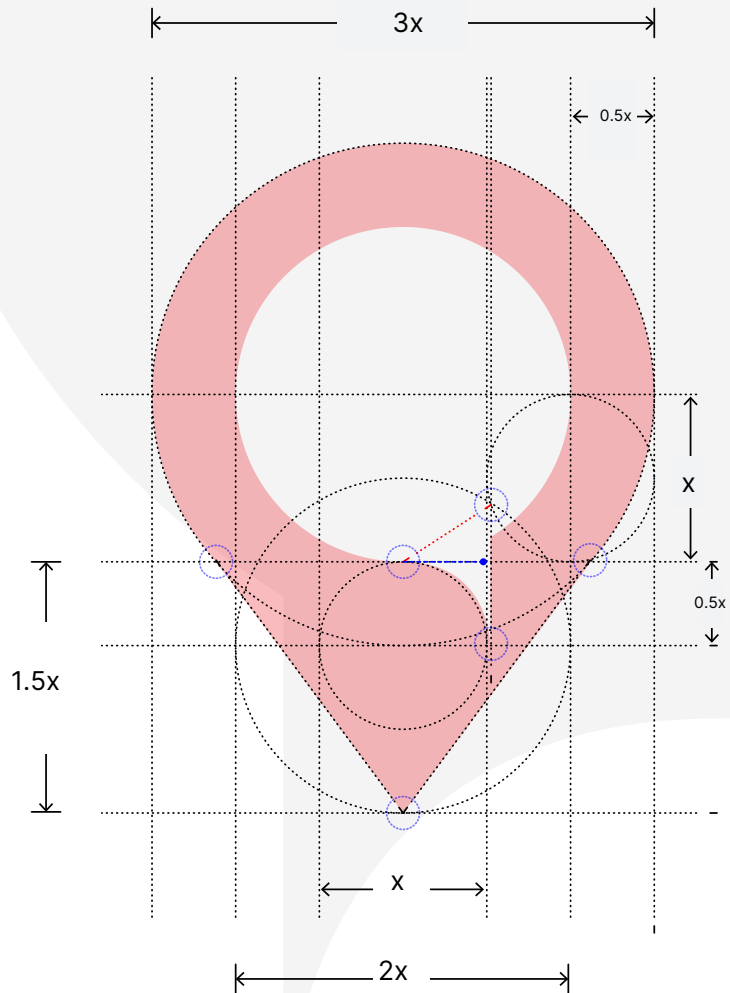
- ☒ Overtly premium
- ☒ Careless

- ★ A Friend
- ★ Innovative solution
- ★ Creative

2.

Visual Identity

Jun 25, 2025



Logo Mark Color: ●

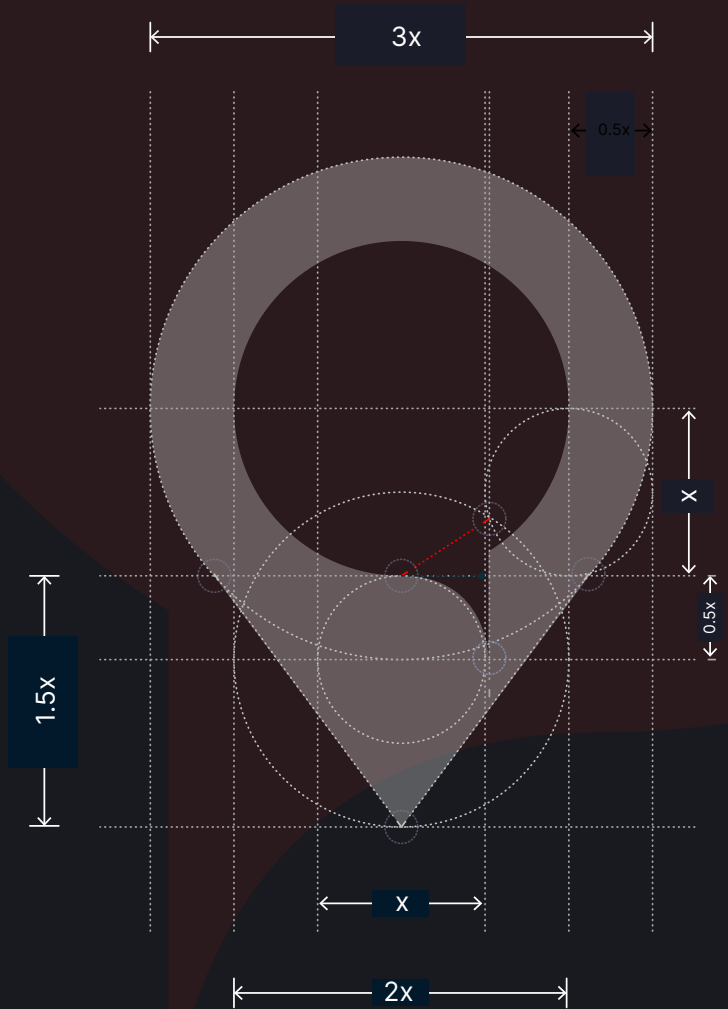
HEX: #FA3823

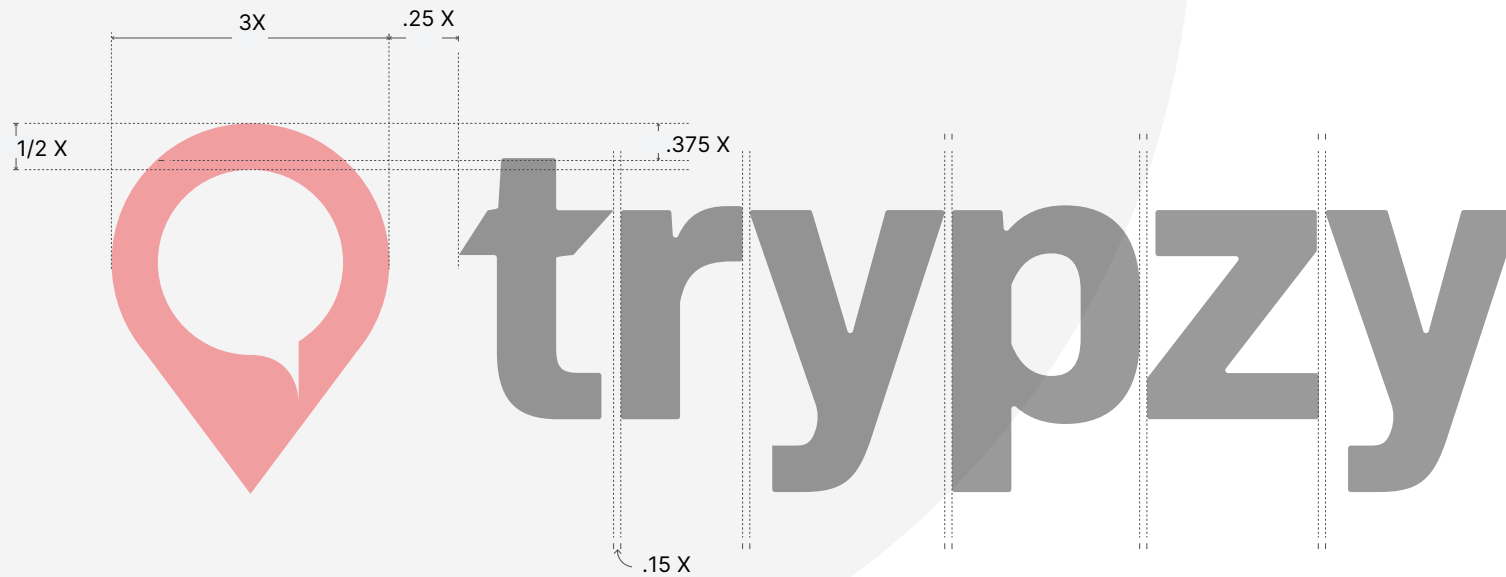
PMS: Bright Red C

RGB: R: 250 G: 56 B: 35

CMYK: C: 0 M: 91 Y: 94 K: 0











3.



Usage Parameters

Jun 25, 2025


Provide sufficient clear space surrounding the logo to ensure clarity and legibility.




When using Trypzy logo with other logos to show partnerships ensure there is at least one Trypzy logomark space between them and align logos vertically.



When using Trypzy logo with other logos to show partnerships ensure there is at least one Trypzy logomark space between them and align logos vertically.




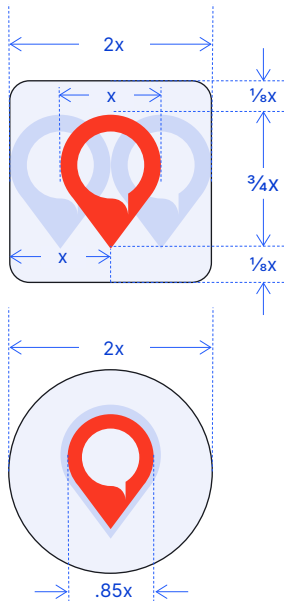
When using Trypzy logo with other logos to show partnerships ensure there is at least one Trypzy logomark space between them and align logos vertically.



When using Trypzy logo with other logos to show partnerships ensure there is at least one Trypzy logomark space between them and align logos vertically.




The Trypzy mark should be used in cases where a company icon or avatar is required. Reduce the size of mark by 15% when placing it within a circle



Logo Placement: Though compositions vary, we position our logo in common regions of the canvas. Most of the time, headline & text alignment matches the horizontal alignment of the logo.

✓	✓	✗
✓	✓	✓
✓	✓	✗

Acceptable Logo Placements



Example Layouts

Duotone Guidelines: One color logos may be used for special programs, campaigns, and when there are print constraints. This color treatment is to be used sparingly, and any color combinations should always be contrast-friendly and AA compliant.



For consistency in representing Trypzy brand, refrain from using the logo in unapproved ways



Do not use a drop shadow



Do not use against complex image.



Do not outline.




Do not use gradient.




Do not use reflections



Do not use at a low resolution.



Do not add taglines.



Do not use unapproved color combinations.



Do not redraw or alter any parts.



Do not rotate or use special effects.



Do not stretch or distort.



Do not use as a pattern.

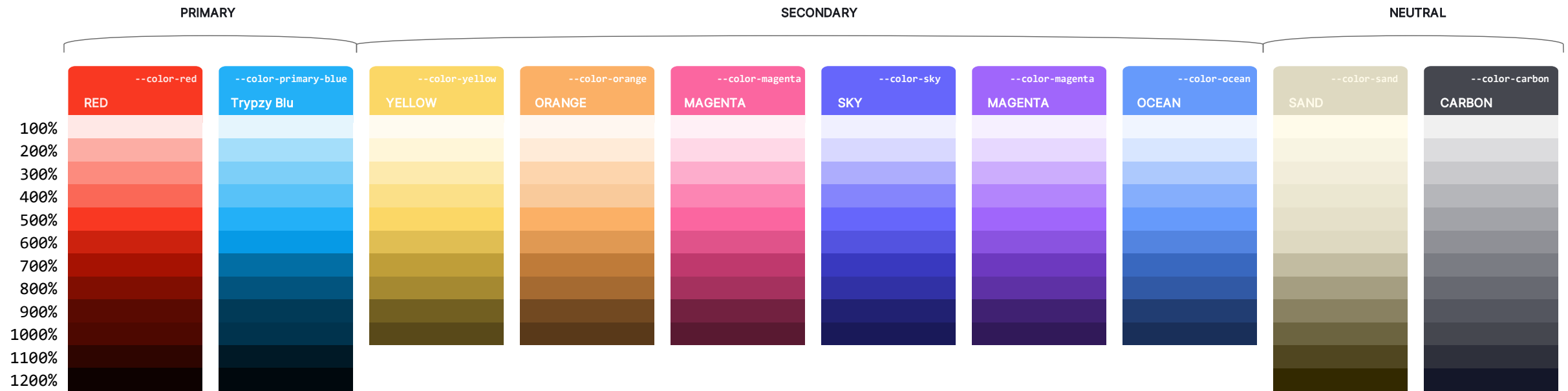


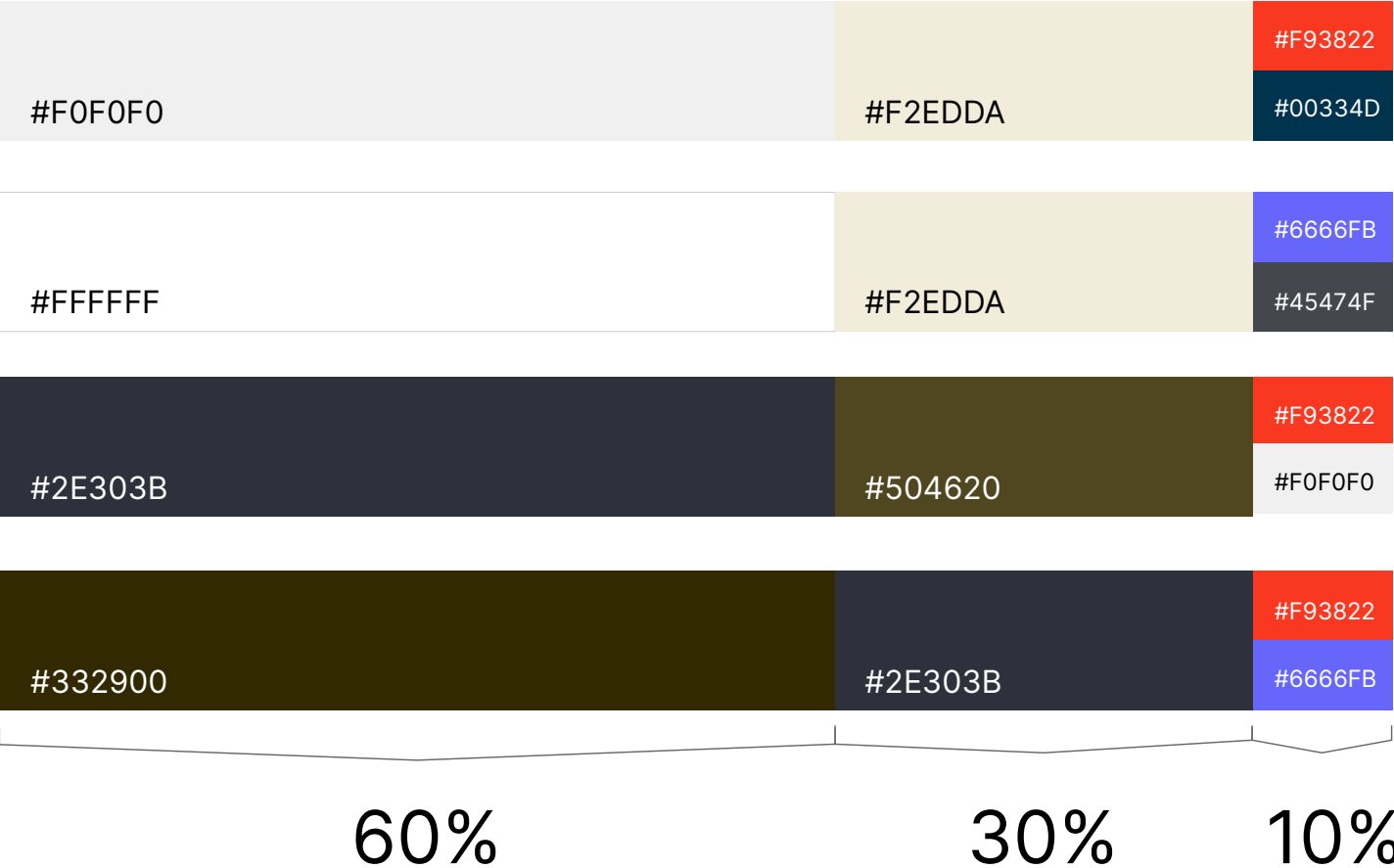
Do not rearrange.

4.

Color & Typography

Jun 25, 2025





● Text / Headline

● Text / Dark

● Text / Default

● Text / Light

● Action / Default

● Action / Hover

● Action / Pressed

● Action / Disabled

Headline

Sub-title

Lorem ipsum

Lorem ipsum

Error

Warning

Information

Maintenance

Click Here!

Click Here!

Click Here!

Click Here!

Click Here!

Click Here!

Click Here!

Click Here!

Click Here!

Click Here!

Click Here!

Click Here!

Click Here!

Click Here!

Click Here!

Click Here!

SAND

RED

● Text / Headline

● Text / Dark

● Text / Default

● Text / Light

● Action / Default

● Action / Hover

● Action / Pressed

● Action / Disabled

Headline

Sub-title

Lorem ipsum

Lorem ipsum

Click Here!

Click Here!

Click Here!

Click Here!

Error

Warning

Information

Maintenance

Click Here!

CARBON

RED

Click Here!

● Text / Headline

● Text / Dark

● Text / Default

● Text / Light

● Action / Default

● Action / Hover

● Action / Pressed

● Action / Disabled

Headline

Sub-title

Lorem ipsum

Lorem ipsum

Error

Warning

Information

Maintenance

Click Here!

Click Here!

Click Here!

Click Here!

Click Here!

Click Here!

Click Here!

Click Here!

Click Here!

Click Here!

Click Here!

Click Here!

Click Here!

Click Here!

Click Here!

Click Here!

SAND

SKY

● Text / Headline

● Text / Dark

● Text / Default

● Text / Light

● Action / Default

● Action / Hover

● Action / Pressed

● Action / Disabled

Headline

Sub-title

Lorem ipsum

Lorem ipsum

Click Here!

Click Here!

Click Here!

Click Here!

Click Here!

Click Here!

Click Here!

Error

Warning

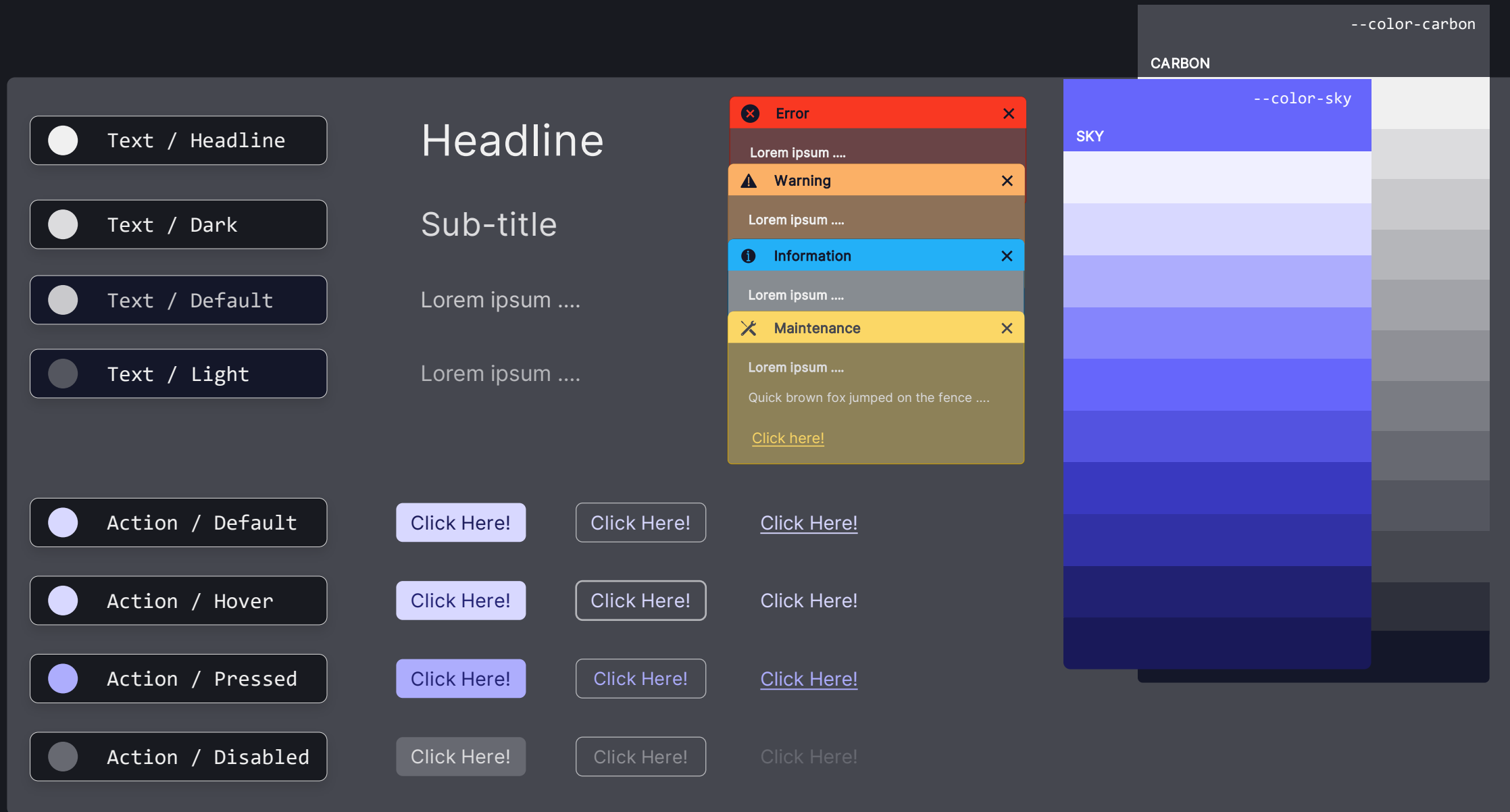
Information

Maintenance

Click here!

CARBON

SKY



Text / Headline

Text / Dark

Text / Default

Text / Light

Action / Default

Action / Hover

Action / Pressed

Action / Disabled

Headline

Sub-title

Lorem ipsum

Lorem ipsum

Click Here!

Click Here!

Click Here!

Click Here!

Click Here!

Click Here!

Click Here!

Error

Warning

Information

Maintenance

Click here!

CARBON

SKY