

# Sample Superstore Profit Report

- State
- ☐ (Blank)
  - ☐ Alabama
  - ☐ Arizona
  - ☐ Arkansas
  - ☒ California
  - ☐ Colorado
  - ☐ Connecticut
  - ☐ Delaware
  - ☐ District of Colum...
  - ☐ Florida
  - ☐ Georgia
  - ☐ Idaho
  - ☐ Illinois
  - ☐ Indiana
  - ☐ Iowa
  - ☐ Kansas
  - ☐ Kentucky
  - ☐ Louisiana
  - ☐ Maine
  - ☐ Maryland
  - ☐ Massachusetts

457.69K

Sales

76.38K

Profit

7667

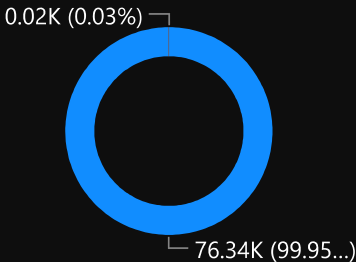
Quantity

Sub-Category	NorthEAST	SouthWEST	West	Total
Phones		213.48	67,751.06	67,964.54
Chairs			63,079.37	63,079.37
Tables			45,430.23	45,430.23
Storage			45,112.29	45,112.29
Accessories			37,255.01	37,255.01
Machines			29,492.02	29,492.02
Binders			28,473.17	28,473.17
Bookcases			27,558.52	27,558.52
Copiers			24,559.52	24,559.52
Appliances			24,175.92	24,175.92
Furnishings	48.86		19,947.62	19,996.48
Paper			16,757.95	16,757.95
Supplies			15,720.95	15,720.95
Art		8.56	5,487.10	5,495.66
Envelopes			3,237.34	3,237.34
Labels	14.62		2,884.52	2,899.14
Fasteners			479.53	479.53
Total	63.48	222.04	457,402.11	457,687.63

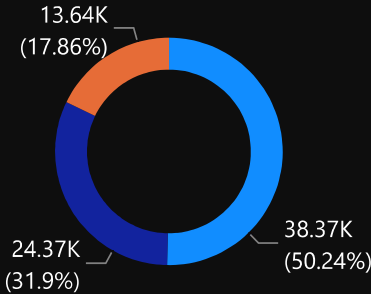
Profit by Day



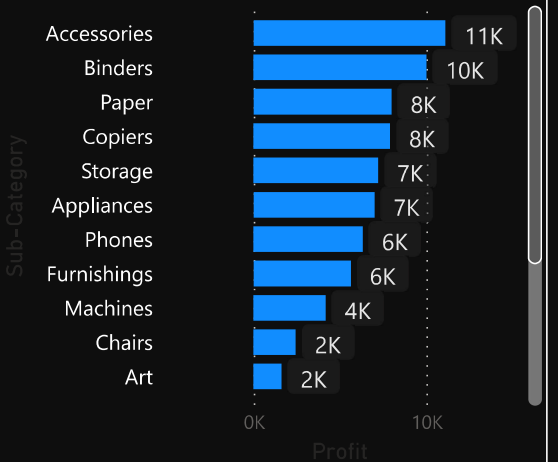
Profit by Region



Profit by Segment



Profit by Sub-Category



Profit by Category

