

Filter Panel

Outlet Locati...


All

Outlet Type

All

Item Type

All



\$1.20M
TOTAL SALES



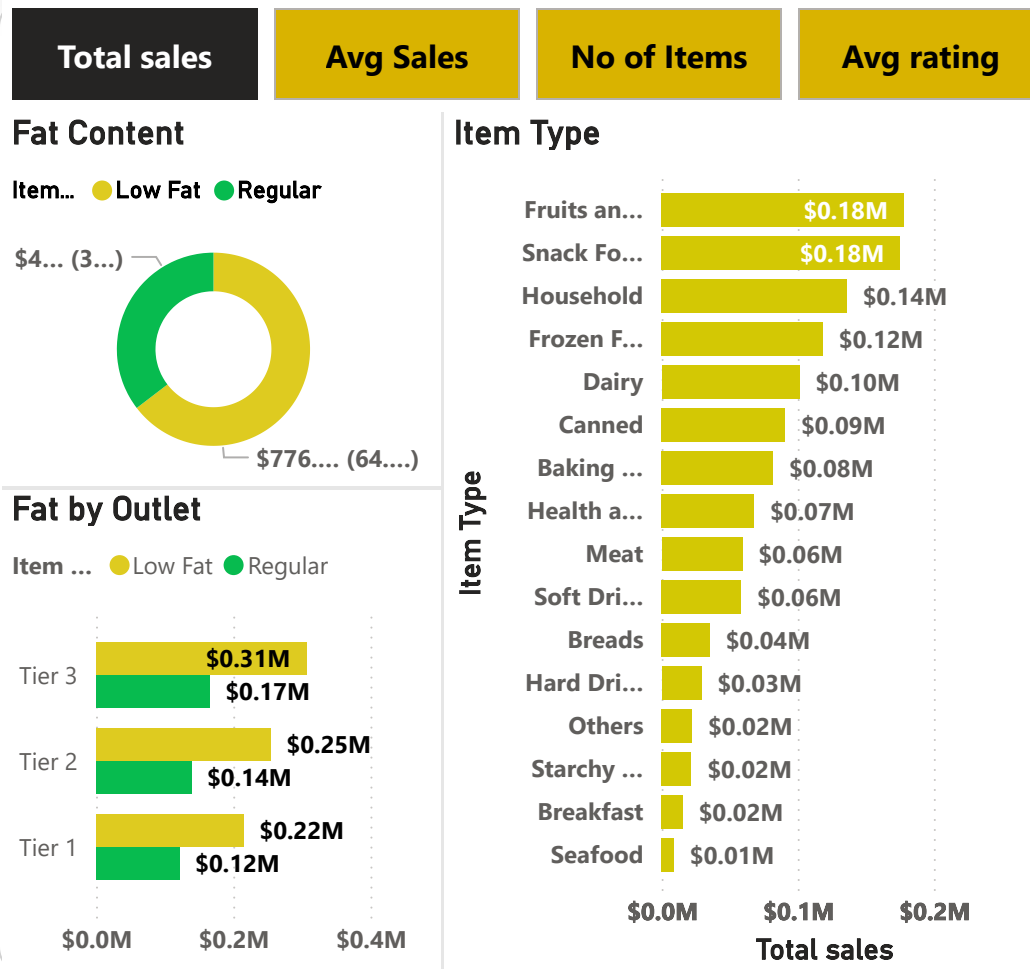
\$141
AVG SALES



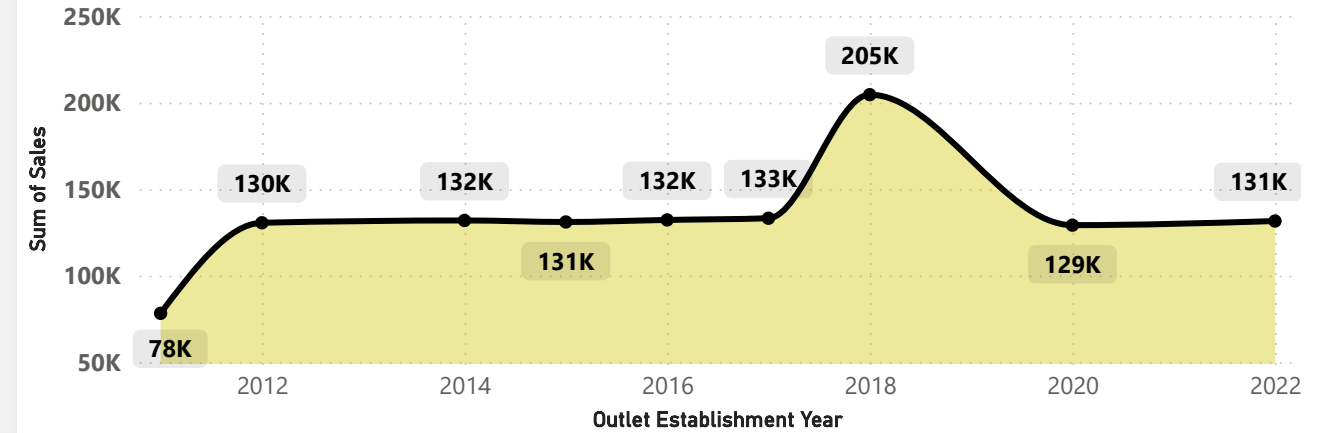
8.523K
NO OF ITEMS



3.92
AVG RATING

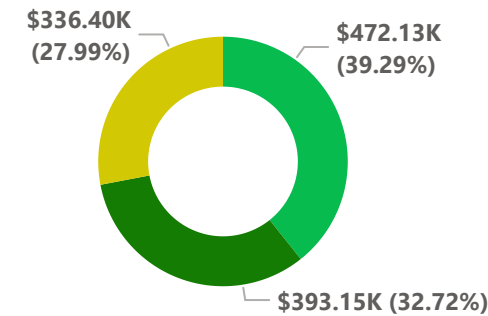


Outlet Establishment

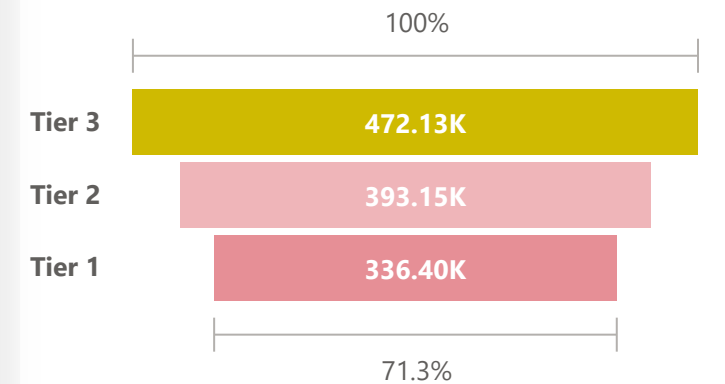


Outlet Size

Outlet L... ● Tier 3 ● Tier 2 ● Tier 1



Outlet Location



Item Type	Total sales	Avg Sales	Avg rating	No of Items	First Item Type
Baking Goods	\$81,894.74	\$126	3.95	648	Baking Goods
Breads	\$35,379.12	\$141	3.83	251	Breads
Breakfast	\$15,596.70	\$142	3.90	110	Breakfast
Canned	\$90,706.73	\$140	3.95	649	Canned
Dairy	\$1,01,276.46	\$148	3.92	682	Dairy
Frozen Foods	\$1,18,558.88	\$139	3.93	856	Frozen Foods
Fruits and Vegetables	\$1,78,124.08	\$145	3.91	1232	Fruits and Vegetabl
Hard Drinks	\$29,334.68	\$137	3.84	214	Hard Drinks
Total	\$12,01,681.49	\$141	3.92	8523	Baking Goods