

SALES ANALYSIS | AMAZON PRODUCTS



Filters

Product Ca...

All

Qtr

All

Clear Filters



2M

YTD Sales

\$811.09K

QTD Sales

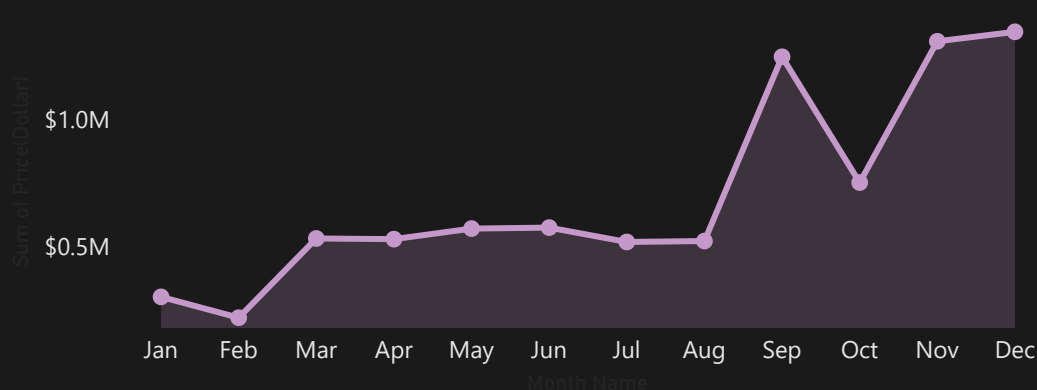
27.75K

YTD Product Sold

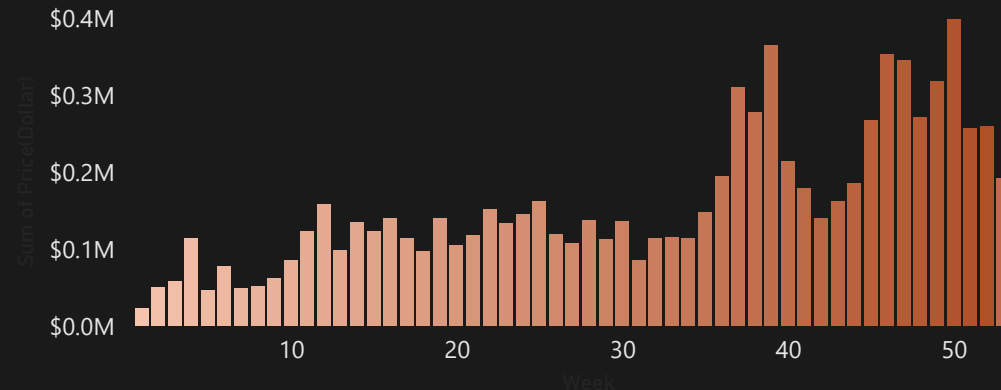
19.42M

YTD Reviews

Sales by Month



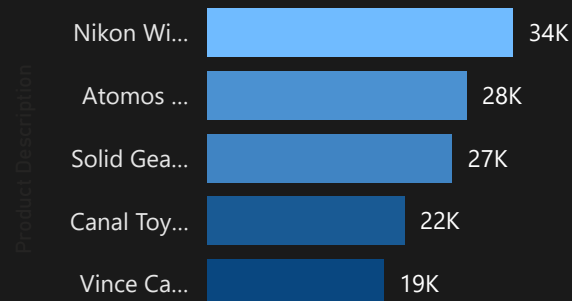
Sales by Week



Sales by Product Category

Product Category	YTD Sales	QTD Sales	% YTD Sales
Men Shoes	940266	\$3,25,090	43.18%
Camera	492521	\$1,88,381	22.62%
Men Clothes	357644	\$1,36,700	16.42%
Car Accessories	237290	\$91,359	10.90%
Toys	110839	\$30,382	5.09%
Mobile & Accessories	39178	\$39,178	1.80%
Total	2177738	\$8,11,090	100.00%

Top 5 Products by YTD Sales



Top 5 Products by YTD Reviews

