

Summary

Archive_Date

31-01-2018

31-03-2021

Case_Type

All

Speciality_Name

All

709K

Latest Month Wait List

640K

PY Latest Month Wait List

Key Indicators - Patient Wait List (Average)

Average

Median

Time Band vs Age Profile

Age_Profile ● 0-15 ● 0-15 ● 16-64 ● 65+

Top 5 Specialty

Otolaryngology (ENT)

159

Paed Orthopaedic

264

Paediatric Dermatology

233

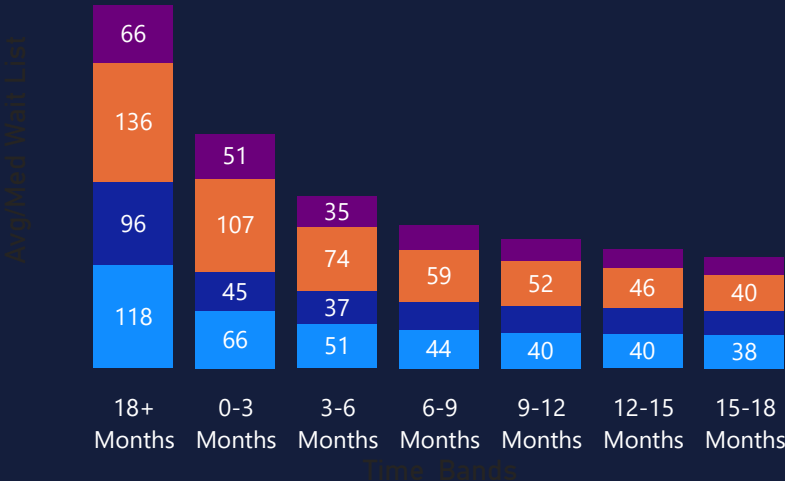
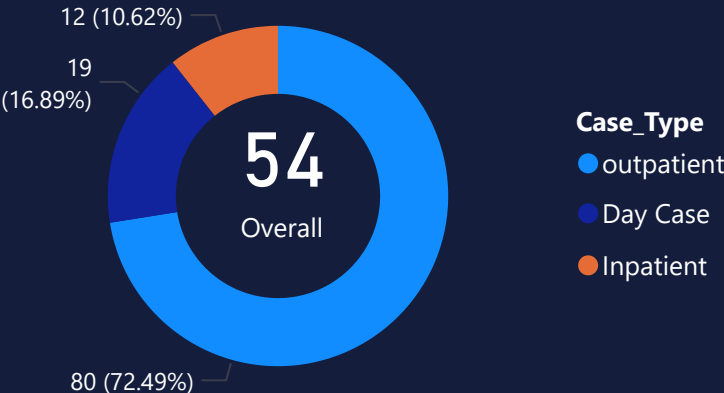
Paediatric ENT

272

Paediatric Surgery

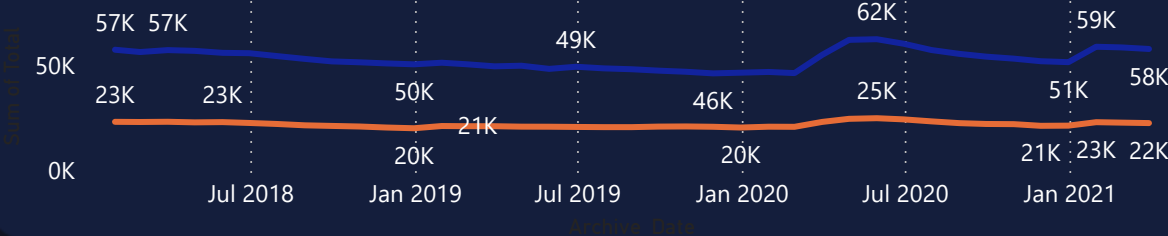
163

Case Type Split

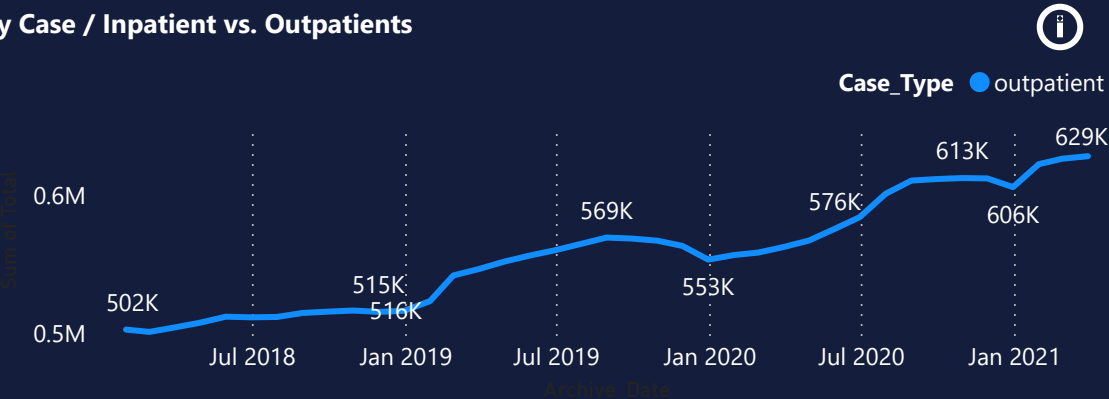


Sum of Total by Archive_Date and Case_Type

Case_Type ● Day Case ● Inpatient



Monthly Trend Analysis - Day Case / Inpatient vs. Outpatients



Detailed View



Archive_Date

31-01-2018



31-03-2021



Case_Type

All



Speciality_Name

All



Age_Profile

All



Time_Bands

All



Archive_Date

Day Case

Inpatient

outpatient

Total

31 March 2021	57,631	22,342	6,28,756	7,08,729
28 February 2021	58,378	22,558	6,26,895	7,07,831
31 January 2021	58,691	22,765	6,22,963	7,04,419
31 December 2020	51,355	21,120	6,06,230	6,78,705
30 November 2020	51,800	21,043	6,12,576	6,85,419
31 October 2020	53,029	21,831	6,12,817	6,87,677
30 September 2020	53,985	21,917	6,12,083	6,87,985
31 August 2020	55,305	22,315	6,10,996	6,88,616
31 July 2020	57,127	23,156	6,01,362	6,81,645
30 June 2020	60,120	24,103	5,84,399	6,68,622
31 May 2020	62,283	24,663	5,75,863	6,62,809
30 April 2020	61,974	24,369	5,67,329	6,53,672
31 March 2020	54,848	22,900	5,62,693	6,40,441
29 February 2020	46,142	20,563	5,58,554	6,25,259
31 January 2020	46,687	20,616	5,56,770	6,24,073
31 December 2019	46,339	20,224	5,53,434	6,19,997
30 November 2019	46,010	20,584	5,63,410	6,30,004
31 October 2019	46,771	20,740	5,67,221	6,34,732
30 September 2019	47,314	20,671	5,68,769	6,36,754
31 August 2019	47,984	20,406	5,69,498	6,37,888
31 July 2019	48,395	20,412	5,64,829	6,33,636
30 June 2019	49,168	20,503	5,60,251	6,29,922
31 May 2019	48,156	20,609	5,56,411	6,25,176
30 April 2019	49,655	20,640	5,51,965	6,22,260
31 March 2019	49,367	20,852	5,46,630	6,16,849
28 February 2019	50,345	20,860	5,41,899	6,13,104
Total	20,59,882	8,45,348	2,17,35,739	2,46,40,969

Total Wait List

25M

Specialty Group Breakup (Total Wait List)

Specialty Group

