

34.82K

Total Profit

5009

Total Order

2.33M

Total Revenue

4

Avg Delivery Day

793

Total Customer

3

Average Orders Per Day

Region

All

Category

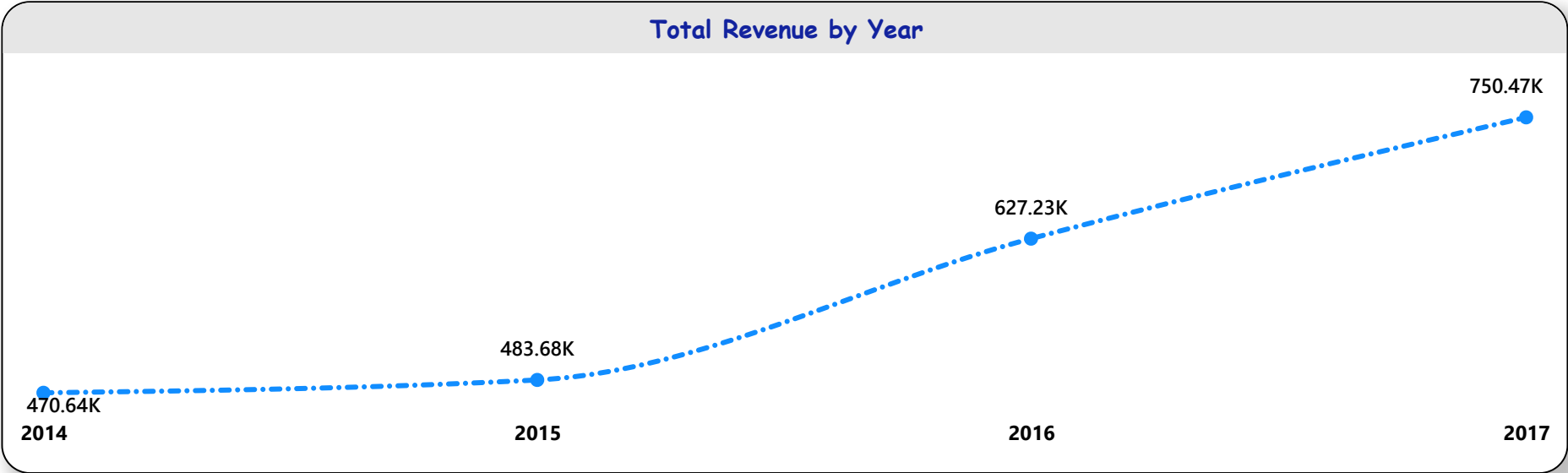
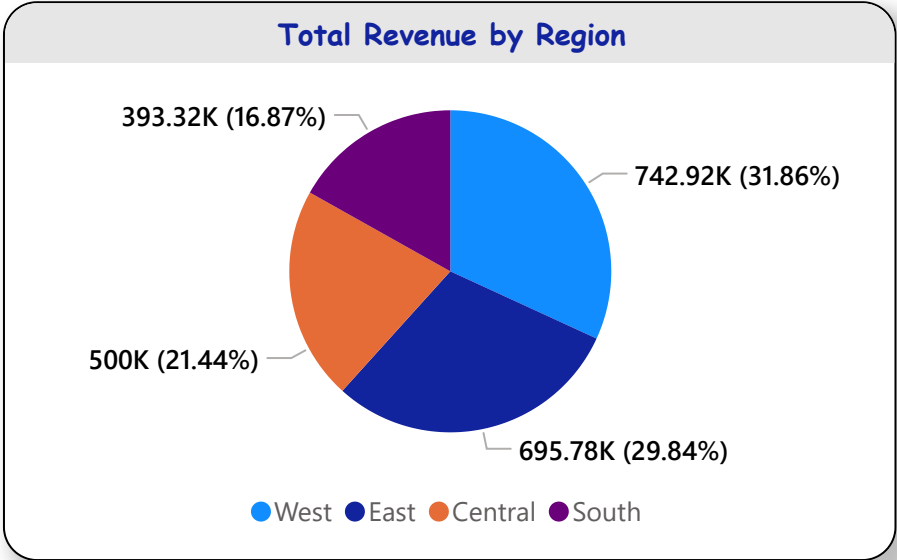
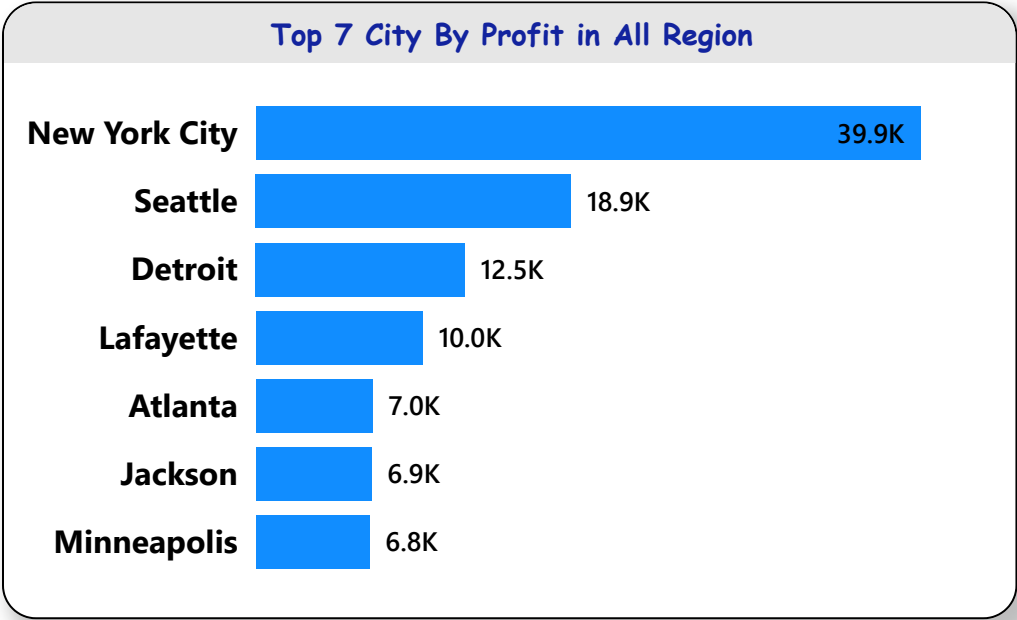
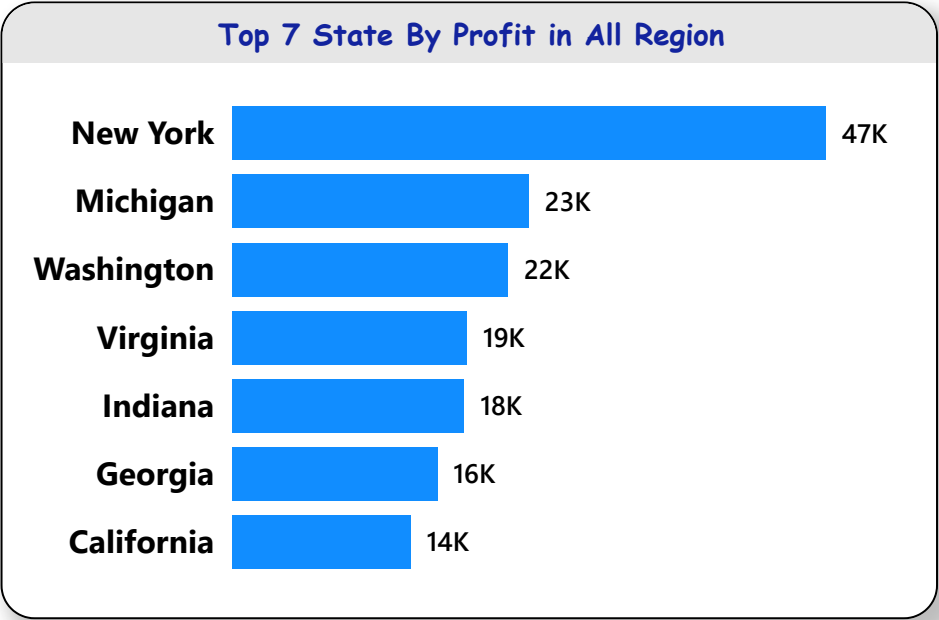
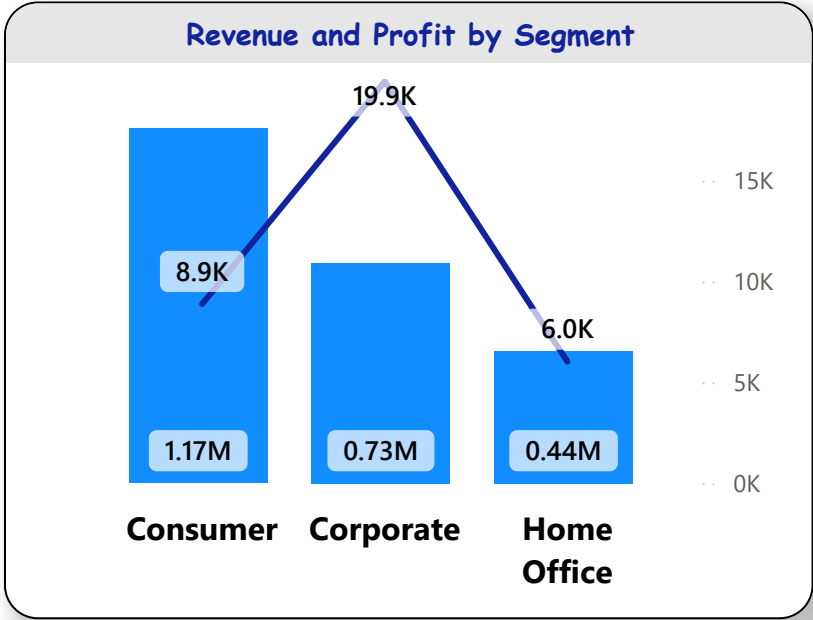
All

Ship Mode

All

City, Sub-Category

All



2.33M

Total Revenue

34.82K

Total Profit All

750.47K  
TYD

0.00  
LYD

0.00%  
Growth

17.26K  
TYD

0.00  
LYD

0.00%  
Growth

Year

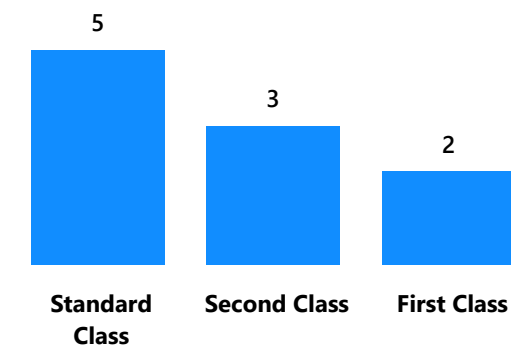
All

Month

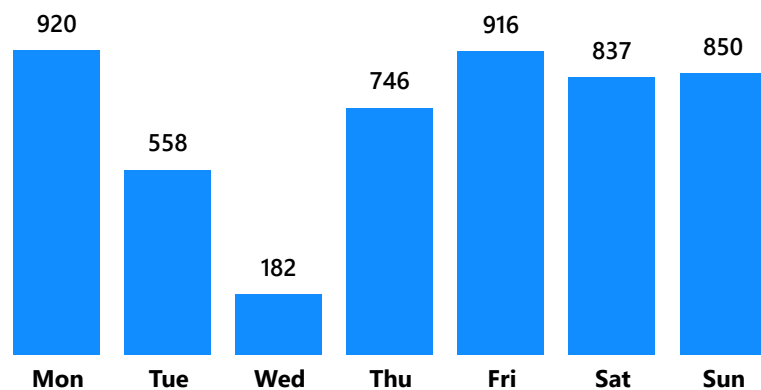
All

Sub-Category	Total Cost	Total Profit	Total Revenue	%Profit	Avg Delivery Day	AverageDiscount	Total Customer
Labels	12,486.31	4,672.07	17,158.38	27.23%	4	6.87%	281
Paper	78,479.21	27,244.48	1,05,723.69	25.77%	4	7.49%	611
Envelopes	16,476.40	5,392.75	21,869.15	24.66%	4	8.03%	206
Copiers	1,49,528.03	33,169.16	1,82,697.19	18.16%	4	16.18%	64
Fasteners	3,024.28	649.77	3,674.05	17.69%	4	8.20%	191
Accessories	1,67,380.32	30,805.16	1,98,185.48	15.54%	4	7.85%	474
Appliances	1,07,532.16	19,042.09	1,26,574.25	15.04%	4	16.65%	356
All	27,111.51	4,175.55	31,587.07	14.17%	4	7.50%	404

Avg Delivery Day by Ship Mode



Total Order by Week



Total Revenue and Total Profit by Month

