

ShopNest Store

Top categories

| product_category_name_english | total_sales |
|-------------------------------|----------------|
| | 1,24,97,450.87 |
| audio | 50,688.50 |
| consoles_games | 1,57,465.22 |
| cool_stuff | 6,35,290.85 |
| dvds_blu_ray | 5,999.39 |
| la_cuisine | 2,054.99 |
| market_place | 28,378.47 |
| pet_shop | 2,14,315.41 |
| Total | 1,35,91,643.70 |

ShopNest Store

Delayed Order Analysis

| product_category_name_english | Delayed | On Time | Total |
|-------------------------------|---------|---------|--------|
| | 8198 | 96819 | 105017 |
| audio | 46 | 318 | 364 |
| consoles_games | 85 | 1052 | 1137 |
| cool_stuff | 251 | 3545 | 3796 |
| dvds_blu_ray | 4 | 60 | 64 |
| la_cuisine | | 14 | 14 |
| market_place | 13 | 298 | 311 |
| pet_shop | 118 | 1829 | 1947 |
| Total | 8715 | 103935 | 112650 |

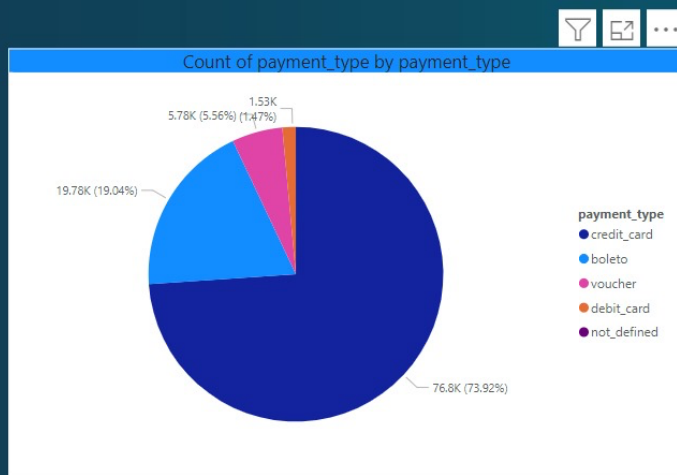
Is_Delayed

Delayed
On Time

Month

All

Payment Method Analysis



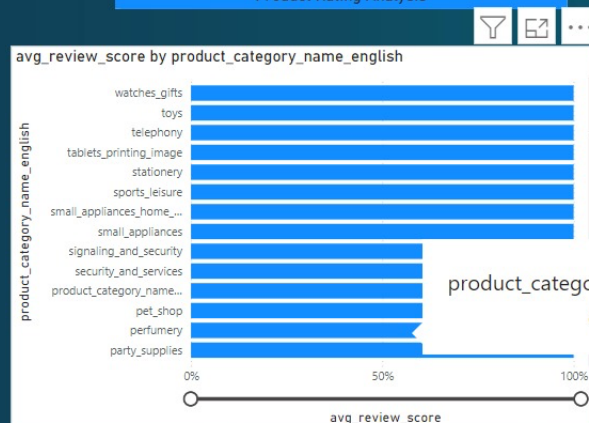
All

5

Count of payment_type

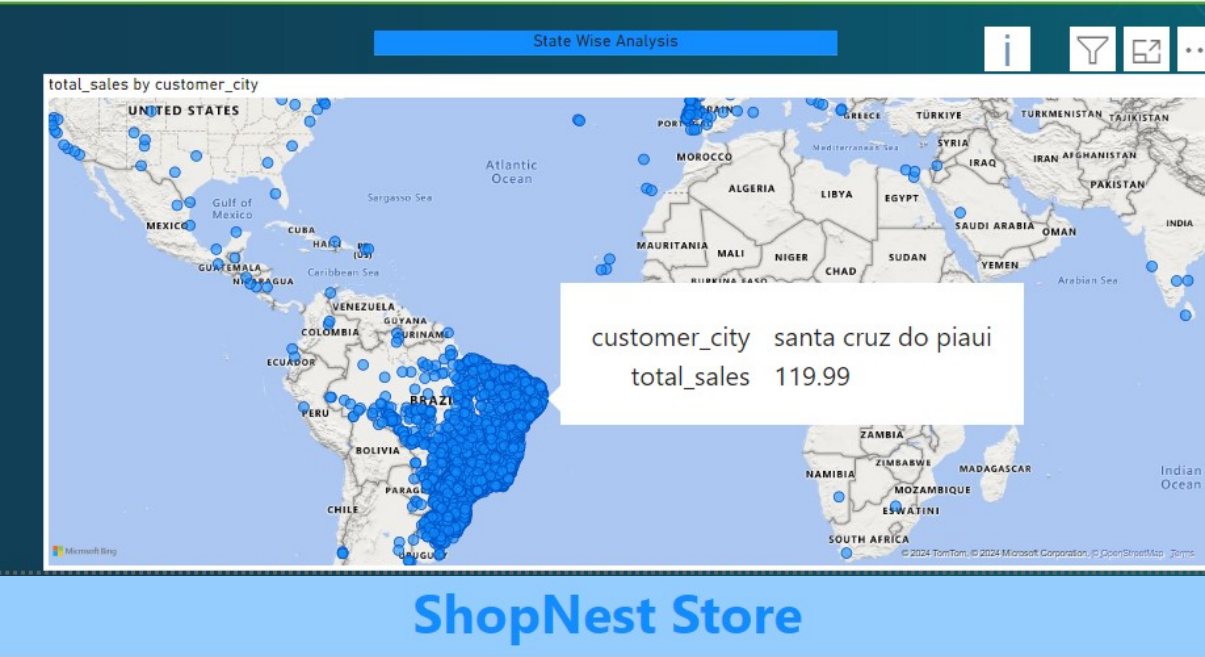
ShopNest Store

Product Rating Analysis



product_category_name_english perfumery
avg_review_score 4.07 (100%)

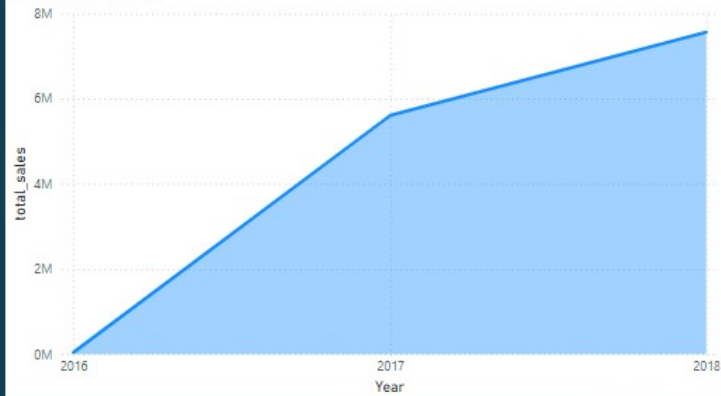
ShopNest Store



ShopNest Store

Revenue Analysis

total_sales by Year



13.59M

total_sales

Year

☐ 2016

☐ 2017

☐ 2018