



Hospitality dashboard

Detailed Occupancy View

WoW Breakdown

Detailed Revenue View

date

01-05-2022

31-07-2022

room_class

All

category

All

property_id

All

week no

All

property_id

All

Revenue

₹1,709M

Rating

3.54

Occupancy

43.50%

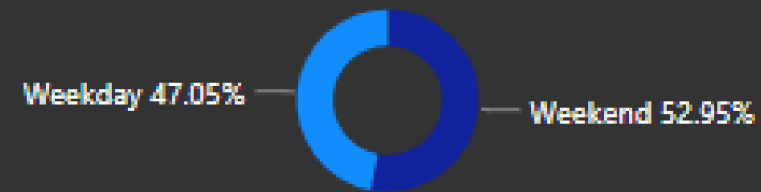
Cancellation

24.83%

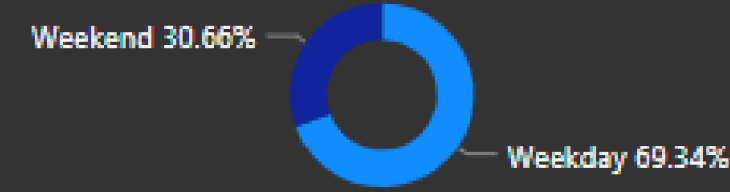
Refund Amount

299M

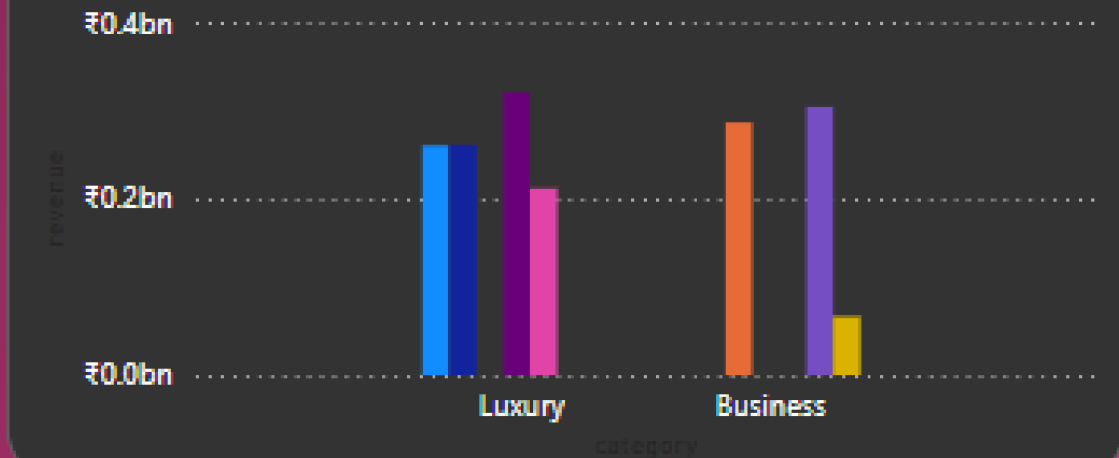
occupancy % by day_type



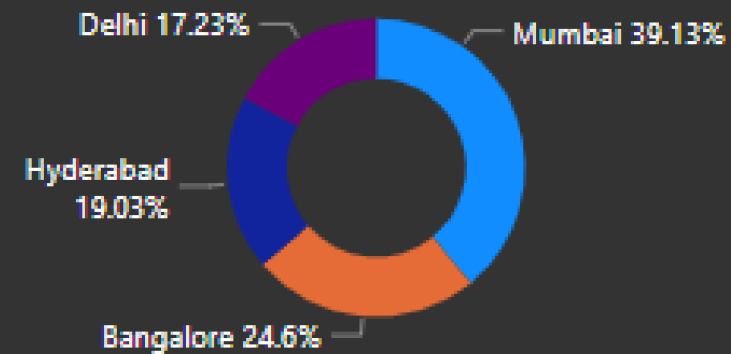
revenue by day_type



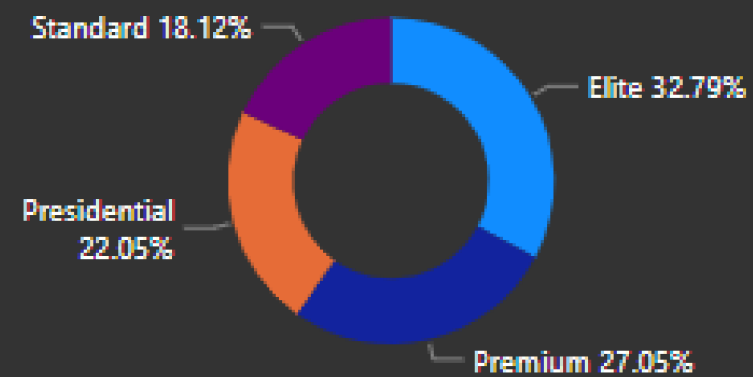
Sum Revenue by Category and Property



revenue by city



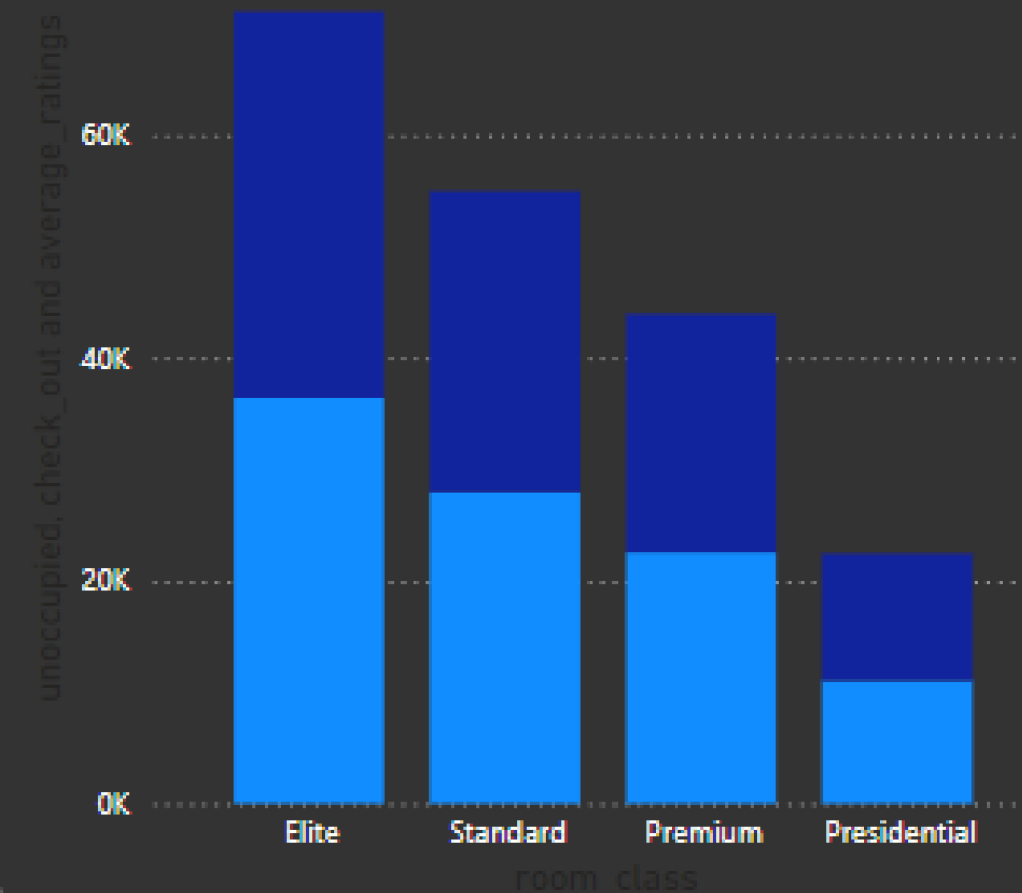
revenue by room_class



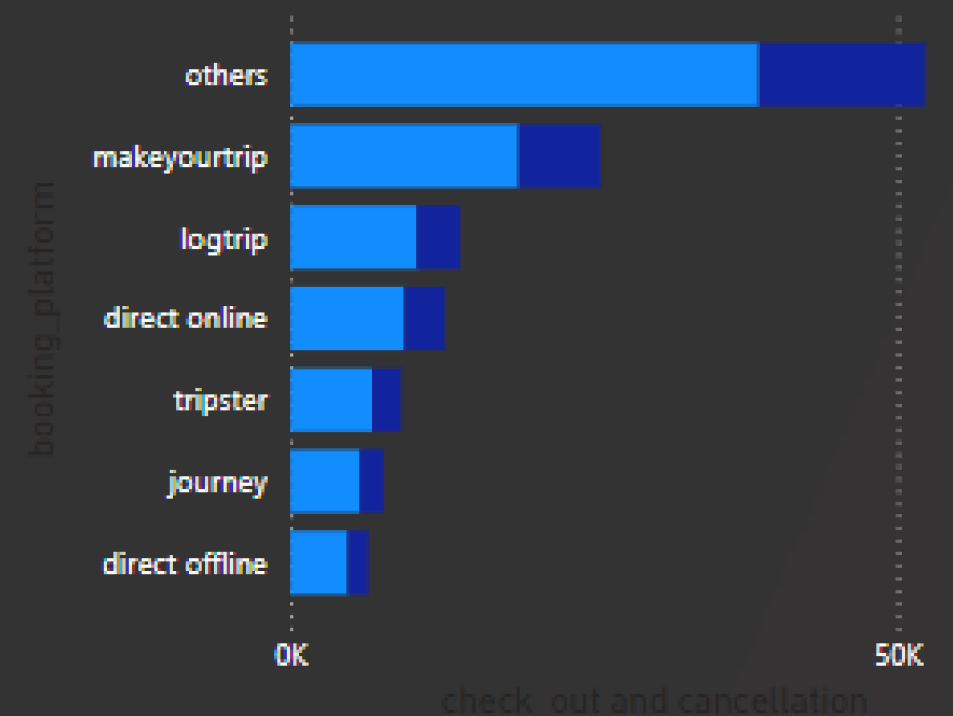
unoccupied

check_out

average_ratings



Revenue Checkout and remaining by bookin platform



Main Dashbord

Occupancy View

Revenue View

WOW View

Calender View

Cancellations



Fit to



Hospitality dashboard

[Detailed Occupancy View](#)[WoW Breakdown](#)[Detailed Revenue View](#)

date

01-05-2022



31-07-2022



room_class

All

category

All

property_id

All

week no

All

property_id

All

property_id	city	revenue	occupancy %	cancellation %	no_show %
19560	Bangalore	₹8,18,76,345	✓ 48.33%	26.38%	4.50%
18563	Hyderabad	₹4,48,38,780	! 39.23%	25.95%	4.42%
17558	Mumbai	₹7,47,30,742	! 39.90%	25.66%	4.43%
16561	Delhi	₹5,79,33,400	✓ 49.00%	25.51%	4.62%
17562	Mumbai	₹5,19,14,158	✗ 33.43%	25.44%	4.94%
19563	Bangalore	₹6,85,96,005	! 39.93%	25.35%	5.19%
16562	Delhi	₹5,64,37,570	! 39.95%	25.27%	5.44%
16563	Delhi	₹8,91,35,998	✓ 49.63%	25.26%	4.76%
17560	Mumbai	₹8,79,96,216	! 39.82%	25.06%	5.39%
16558	Delhi	₹3,60,61,172	✓ 49.39%	25.06%	4.92%
18558	Hyderabad	₹4,62,46,510	! 40.10%	24.98%	5.21%
17564	Mumbai	₹6,61,25,495	✗ 33.56%	24.79%	4.62%
18562	Hyderabad	₹6,92,55,910	✓ 49.60%	24.70%	5.13%
Total		₹1,70,87,71,229	43.50%	24.83%	5.02%

[Main Dashbord](#)[Occupancy View](#)[Revenue View](#)[WOW View](#)[Calender View](#)[Cancellations](#)



Hospitality dashboard

[Detailed Occupancy View](#)[WoW Breakdown](#)[Detailed Revenue View](#)

date

01-05-2022

31-07-2022

room_class

All

category

All

property_id

All

week no

All

property_id

All

date	revenue	revPAR	ADR	Cumulative Sales
01 May 2022	₹2,53,57,111	10,030.50	14,861.75	₹ 2,53,57,111
02 May 2022	₹1,74,08,806	6,886.39	14,869.15	₹ 4,27,65,917
03 May 2022	₹1,75,34,188	6,935.99	14,899.89	₹ 6,03,00,105
04 May 2022	₹1,73,32,054	6,856.03	14,768.28	₹ 7,76,32,159
05 May 2022	₹1,79,01,036	7,081.11	14,939.94	₹ 9,55,33,195
06 May 2022	₹1,74,26,886	6,893.55	14,766.04	₹ 11,29,60,081
07 May 2022	₹2,52,21,983	9,977.05	14,908.37	₹ 13,81,82,064
08 May 2022	₹2,56,97,319	10,165.08	14,964.66	₹ 16,38,79,383
09 May 2022	₹1,75,37,981	6,937.49	14,812.48	₹ 18,14,17,364
10 May 2022	₹1,76,96,996	7,000.39	14,964.48	₹ 19,91,14,360
11 May 2022	₹1,79,26,708	7,091.26	14,904.15	₹ 21,70,41,068
12 May 2022	₹1,74,75,385	6,912.73	15,046.83	₹ 23,45,16,453
13 May 2022	₹1,78,63,051	7,066.08	15,008.44	₹ 25,23,79,504
14 May 2022	₹2,52,38,480	9,983.58	14,905.79	₹ 27,76,17,984
15 May 2022	₹2,10,77,176	8,337.49	14,885.01	₹ 29,86,95,160
Total	₹1,70,87,71,229	7,347.15	14,918.81	₹ 1,70,87,71,229

WeekNo	Wow%
19	446.29%
20	-2.68%
21	-11.53%
22	12.85%
23	-10.94%
24	16.11%
25	-3.38%
26	-11.62%
27	17.37%
28	-0.20%
29	-2.91%
30	-15.08%
31	0.40%
Total	0.40%

[Main Dashbord](#)[Occupancy View](#)[Revenue View](#)[WOW View](#)[Calender View](#)[Cancellations](#)[+](#)



Hospitality dashboard

Detailed Occupancy View

WoW Breakdown

Detailed Revenue View

property_id

☐ Select all

☐ 16558

☐ 16559

☐ 16560

☐ 16561

☐ 16562

☐ 16563

☐ 17558

☐ 17559

☐ 17560

☐ 17561

☐ 17562

☐ 17563

☐ 17564

☐ 18558

☐ 18559

☐ 18560

☐ 18561

☐ 18562

☐ 18563

☐ 19558

Bangalore

Delhi

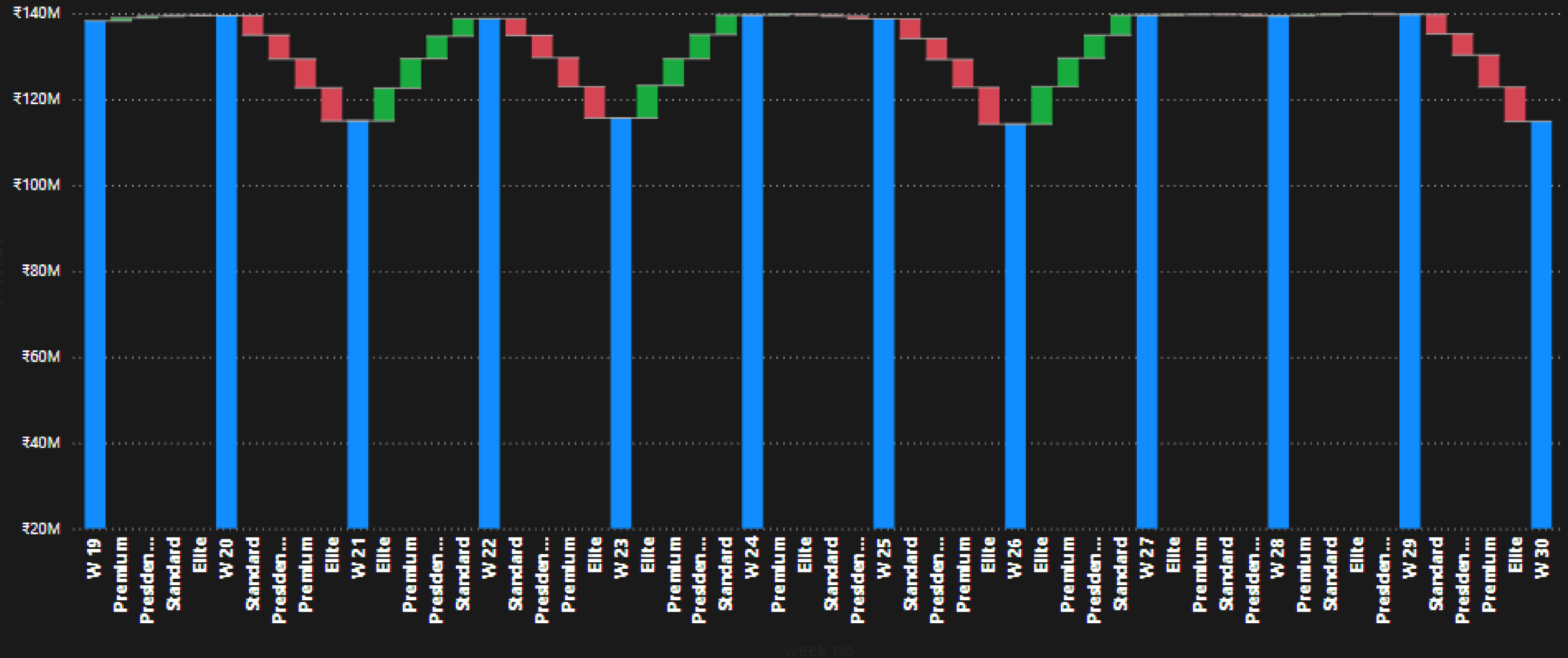
Hyderabad

Mumbai

Business

Luxury

revenue by week no and room_class



Main Dashbord

Occupancy View

Revenue View

WOW View ^x

Calender View

Cancellations





Hospitality dashboard

[Detailed Occupancy View](#)[WoW Breakdown](#)[Detailed Revenue View](#)

date

01-05-2022



31-07-2022



room_class

All



category

All



property_id

All



week no

All



property_id

All



revenue by Year, Quarter, Month and Day



Parameter

unoccupied

Toatal Capacity

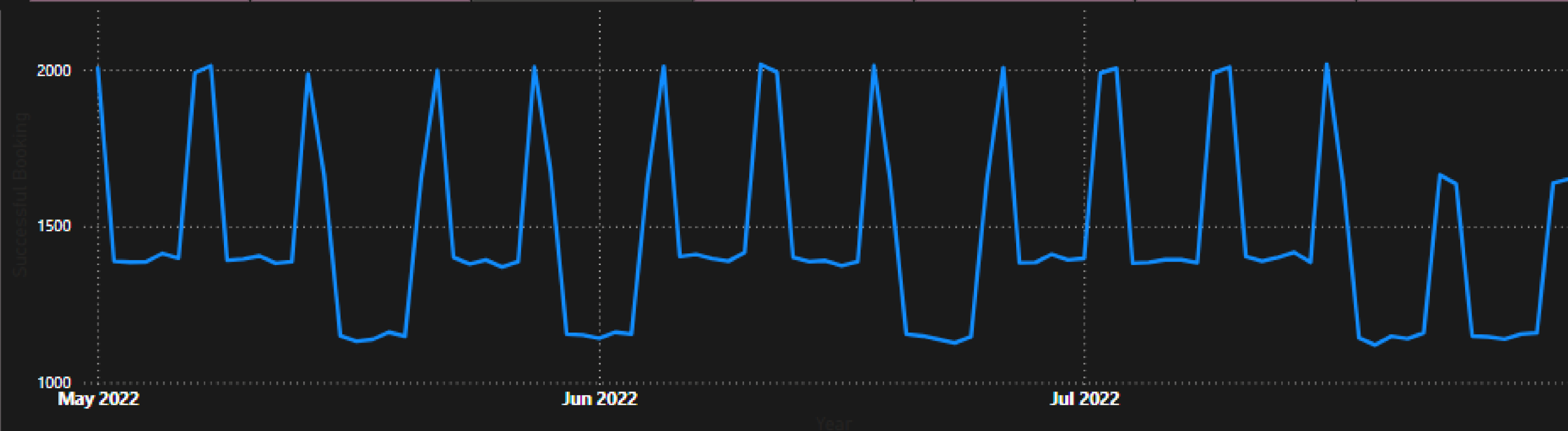
Successful Booking

occupancy

no_show

capacity

cancellation

[Main Dashbord](#)[Occupancy View](#)[Revenue View](#)[WOW View](#)[Calender View](#)[Cancellations](#)

Cancellations Dashboard

Cancellation

33420

Cancellation %

24.83%

Return Amount by Cancellation

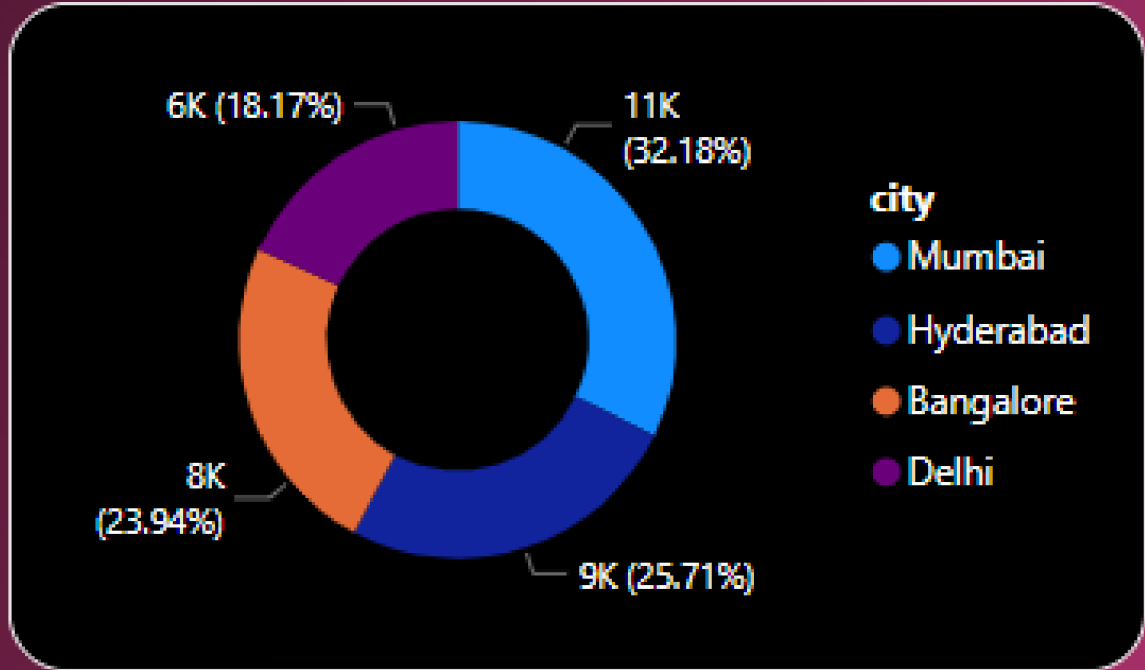
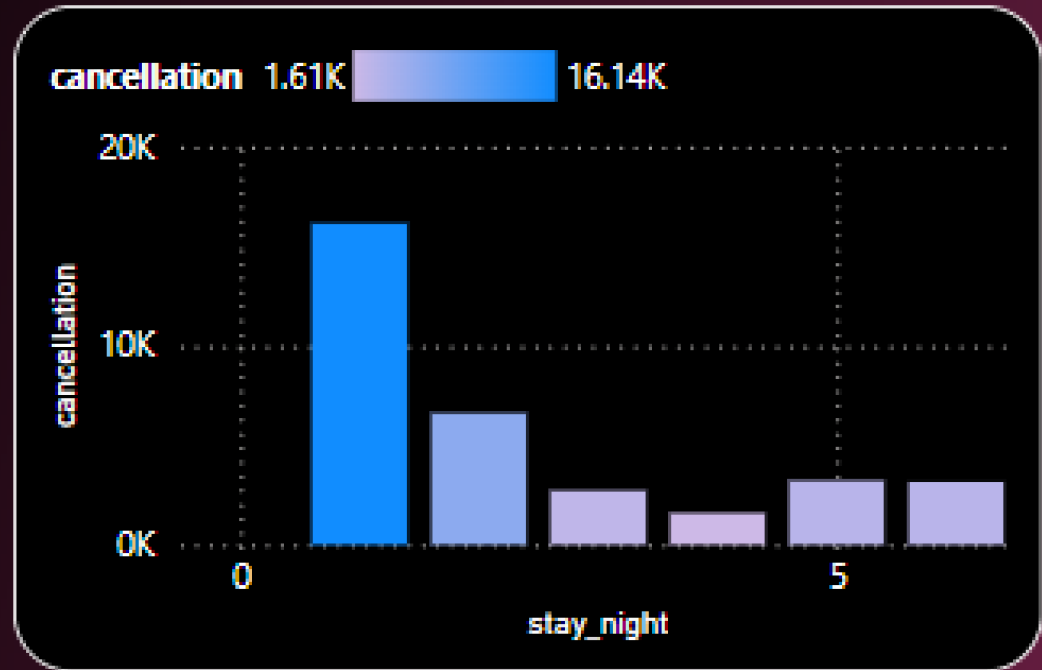
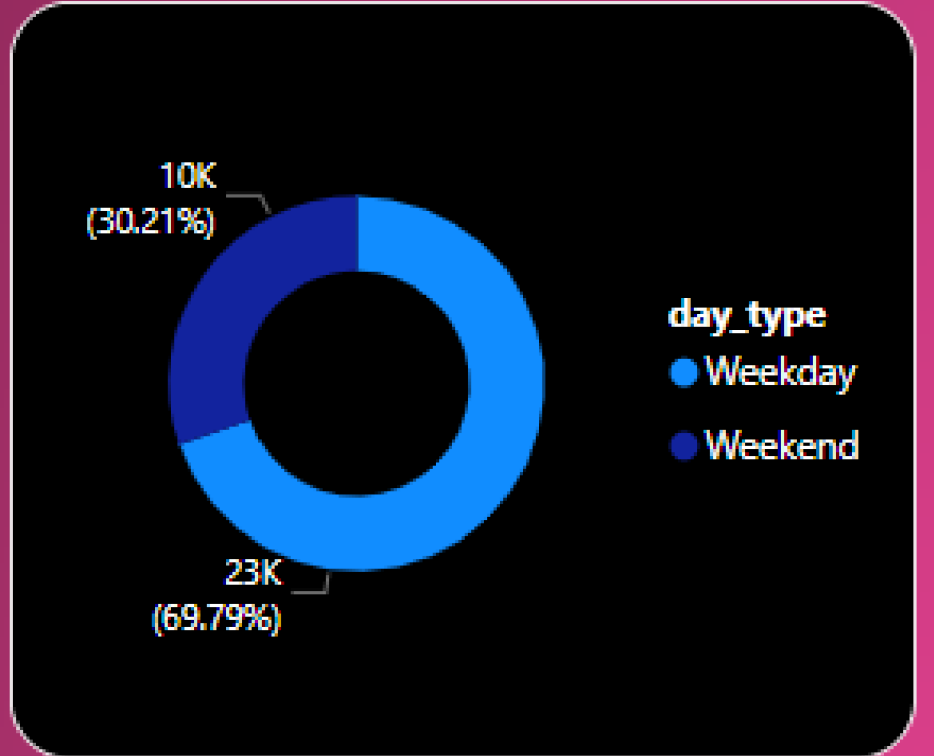
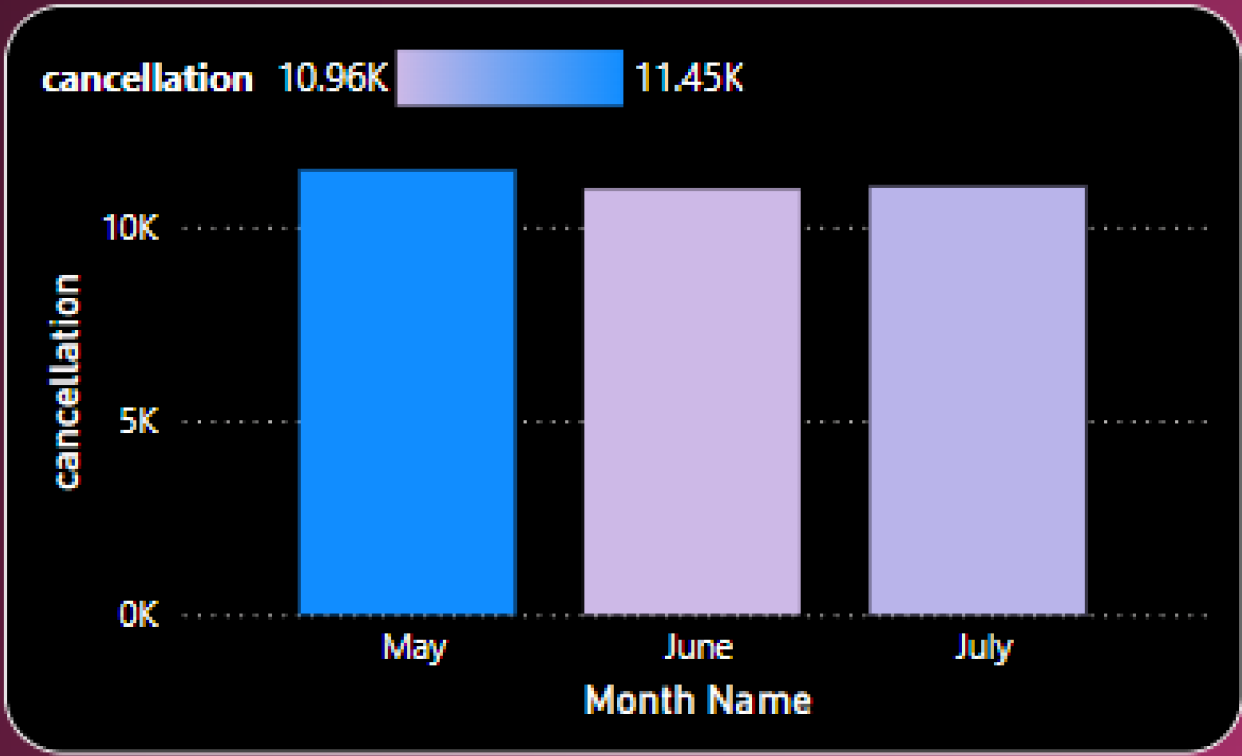
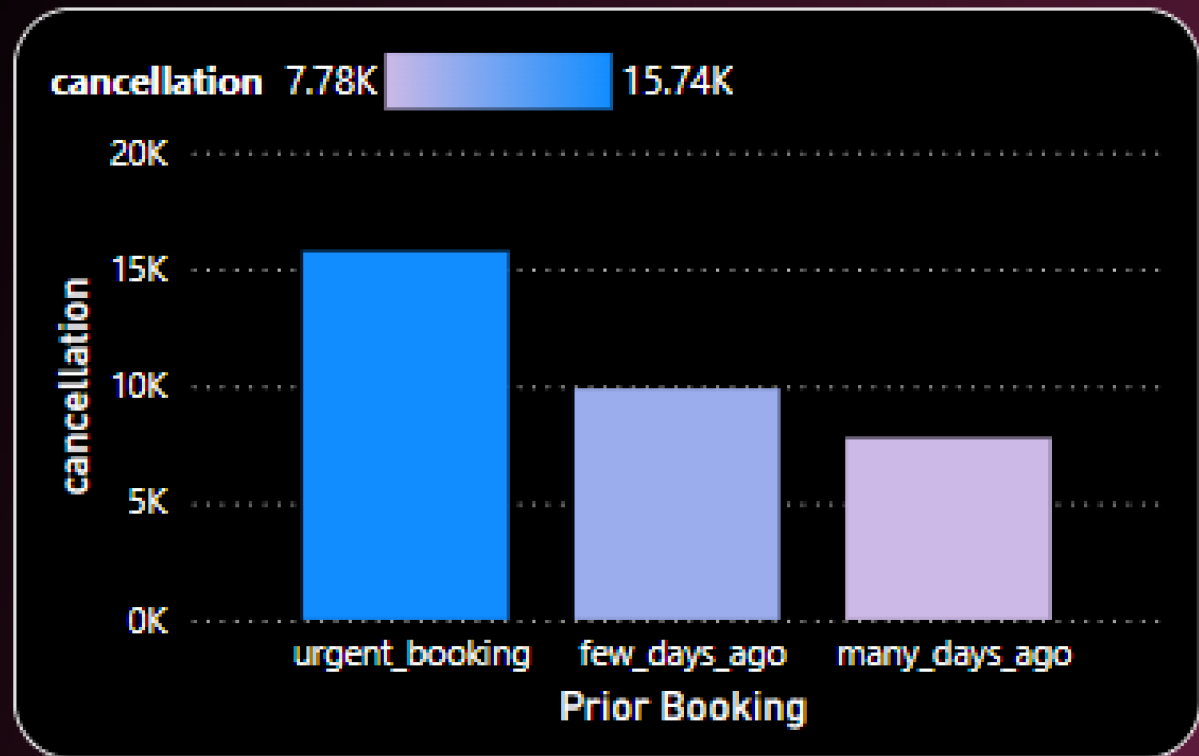
298774986

category

All

room_class

All



property_id	city	room_class	cancellation
16558	Delhi	Elite	330
16558	Delhi	Premium	109
16558	Delhi	Presidential	43
16558	Delhi	Standard	308
16559	Mumbai	Elite	595
16559	Mumbai	Premium	482
16559	Mumbai	Presidential	253
Total			33420