

# TagJee Web Implementation

## Employee Login:

## Module: Stock

**Requirement:** Need a Page of 'Manage Fastag Inventory' on Employee Login on the website. So that user can easily identify and assigned the stock.

## Sub-Module: Manage fastag inventory

1. In stock module there should be a "Manage Fastag Inventory" page where we can see all the stock details on this page relate with Employee, C.P, and Agent.
2. Filter in this Page- There should be some filter on the Manage Fastag Inventory page where the users can easily find the details of the stock using these filters are:
3. There should be two buttons inside the "Manage Fastag Inventory" page one to take the tag inventory in stock and other is to assign the tag to C.P.

TruckSuvridha  
...THINK AHEAD...

+91-8882-08-08-08  
CMS Panel / +91-8570-80-09-11 / info@trucksuvridha.com / News/Blog / 10333 / Hi Ankur

Dashboard Users Administration Master Data Post Request Package Reporting Stock Account Fastag 6000000003

Stock / Manage Fastag inventory

Manage Fastag Inventory (41)  
Agent Pending Acknowledge (0)

InStock (0)  
Agent Assigned (41)

CP Dispatched (0)  
Issued (0)

Issue Product  
Disconnection Request  
Manage Challan  
Manage Fastag Inventory  
Manage Product Request  
Manage Purchase Voucher

cknowledge (0)

CP Assigned (0)

Agent Dispatched (0)

Bank: All Vehicle Class: All Inventory From: All

Assign By: Select Inventory Status: All Agent Id / CP Id: Agent Id / CP Id Barcode: Barcode

Added Date From / To: Added Date From / To

Assign To: Unnati Khare (9517488897)

Download Inventory Add Inventory

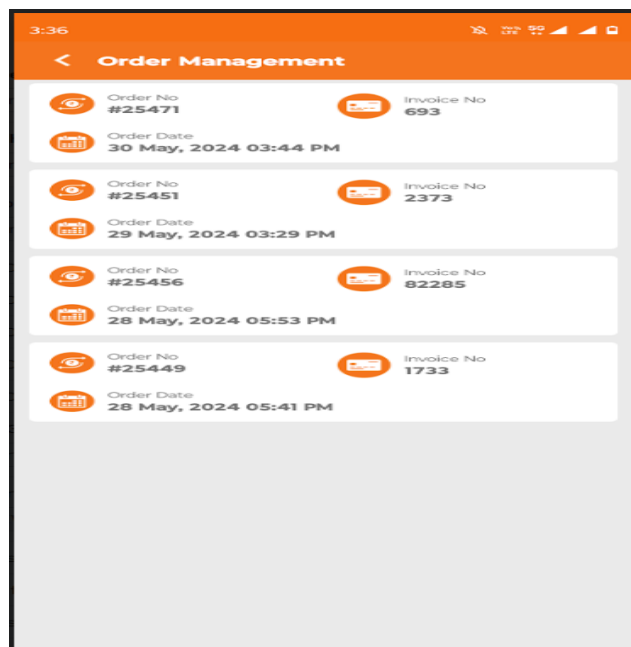
Manage Order Assign Tags

Search Clear

Box Lot Number	Bank Name	Bar Code	Vehicle Class	Inventory From	Assign To	Assign By	Inventory Status	Added By	Added Date
31413	IndusInd Bank	607189-006-1001603	Tag Class-4	API Route	Unnati Khare	Unnati Khare	AgentAssigned	Tripti Rani	15-Jun-2024 4:45:45 PM
31413	IndusInd Bank	607189-006-1001602	Tag Class-4	API Route	Unnati Khare	Unnati Khare	AgentAssigned	Tripti Rani	15-Jun-2024 4:45:45 PM
31413	IndusInd Bank	607189-006-1001601	Tag Class-4	API Route	Unnati Khare	Unnati Khare	AgentAssigned	Tripti Rani	15-Jun-2024 4:45:45 PM
31413	IndusInd Bank	607189-006-1001600	Tag Class-4	API Route	Unnati Khare	Unnati Khare	AgentAssigned	Tripti Rani	15-Jun-2024 4:45:45 PM
31413	IndusInd Bank	607189-006-1001599	Tag Class-4	API Route	Unnati Khare	Unnati Khare	AgentAssigned	Tripti Rani	15-Jun-2024 4:45:45 PM
31413	IndusInd Bank	607189-006-1001598	Tag Class-4	API Route	Unnati Khare	Unnati Khare	AgentAssigned	Tripti Rani	15-Jun-2024 4:45:45 PM
31413	IndusInd Bank	607189-006-1001597	Tag Class-4	API Route	Unnati Khare	Unnati Khare	AgentAssigned	Tripti Rani	15-Jun-2024 4:45:45 PM
31413	IndusInd Bank	607189-006-1001596	Tag Class-4	API Route	Unnati Khare	Unnati Khare	AgentAssigned	Tripti Rani	15-Jun-2024 4:45:45 PM
31413	IndusInd Bank	607189-006-1001595	Tag Class-4	API Route	Unnati Khare	Unnati Khare	AgentAssigned	Tripti Rani	15-Jun-2024 4:45:45 PM
31413	IndusInd Bank	607189-006-1001594	Tag Class-4	API Route	Unnati Khare	Unnati Khare	AgentAssigned	Tripti Rani	15-Jun-2024 4:45:45 PM
31413	IndusInd Bank	607189-006-1001593	Tag Class-4	API Route	Unnati Khare	Unnati Khare	AgentAssigned	Tripti Rani	15-Jun-2024 4:45:45 PM
31413	IndusInd Bank	607189-006-1001592	Tag Class-4	API Route	Unnati Khare	Unnati Khare	AgentAssigned	Tripti Rani	15-Jun-2024 4:45:45 PM
31413	IndusInd Bank	607189-006-1001591	Tag Class-4	API Route	Unnati Khare	Unnati Khare	AgentAssigned	Tripti Rani	15-Jun-2024 4:45:45 PM
31413	IndusInd Bank	607189-006-1001590	Tag Class-4	API Route	Unnati Khare	Unnati Khare	AgentAssigned	Tripti Rani	15-Jun-2024 4:45:45 PM
31413	IndusInd Bank	607189-006-1001589	Tag Class-4	API Route	Unnati Khare	Unnati Khare	AgentAssigned	Tripti Rani	15-Jun-2024 4:45:45 PM



**Manage Order:** In Manage order we will get the mapped tag from the fastag partner app.



3:36
<
Ordered Tag Details

<b>Tag Class</b> Tag Class-4	<b>Assigned Qty</b> 7
<b>From Series</b> 607189-007-0806022	<b>To Series</b> 607189-007-0806028
In Stock	
<b>Tag Class</b> Tag Class-4	<b>Assigned Qty</b> 61
<b>From Series</b> 607189-007-0685870	<b>To Series</b> 607189-007-0685930
In Stock	
<b>Tag Class</b> Tag Class-4	<b>Assigned Qty</b> 40
<b>From Series</b> 607189-007-0688268	<b>To Series</b> 607189-007-0688307
In Stock	
<b>Tag Class</b> Tag Class-4	<b>Assigned Qty</b> 19
<b>From Series</b> 607189-007-0698840	<b>To Series</b> 607189-007-0698858
In Stock	
<b>Tag Class</b> Tag Class-4	<b>Assigned Qty</b> 20
<b>From Series</b> 607189-007-0699019	<b>To Series</b> 607189-007-0699019
In Stock	

**Assign Tags:** Need a Popup of assign fastag inventory inside assign tags button on Employee Login in the web. So that the employee can assign the tag to C.P.

2:28
<
Assign Fastag Inventory

Mobile Number
0 / 10-10

Select Bank \*
IDBI Fastag

Vehicle Class \*
Tag Class-12

Fastag Series Details \*

607095
002

From Series \*
0 / 7-7

To Series \*
0 / 7-7

Submit

## Channel Partner Login:

### Module: Stock

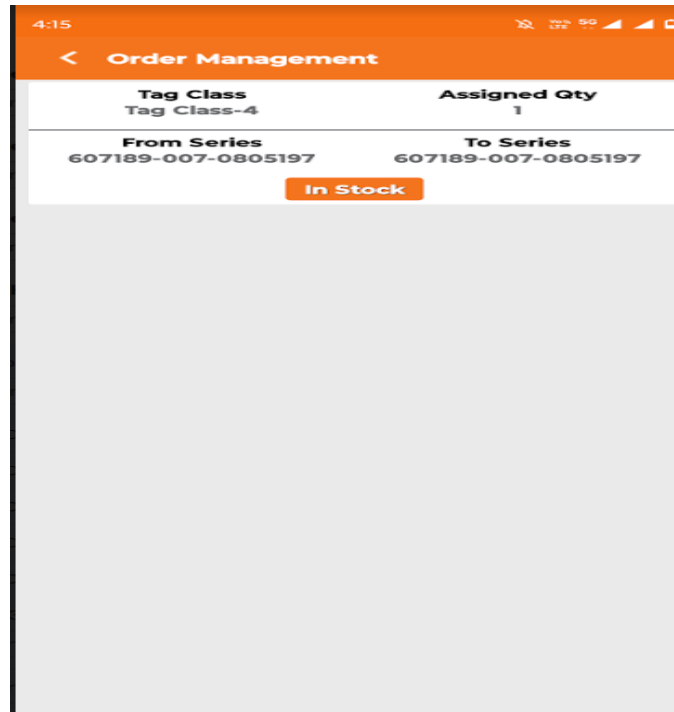
**Requirement:** Need a Page of 'Manage Fastag Inventory' on C.P on the website. So that user can easily identify and assigned the stock.

### Sub-Module: Manage fastag inventory:

1. In stock module there should be a “Manage Fastag Inventory” page where we can see all the stock details on this page relate with C.P & Agent.
2. Filter in this Page- There should be some filter on the Manage Fastag Inventory page where the users can easily find the details of the stock using these filters are:
3. There should be two buttons inside the “Manage Fastag Inventory” page one to take the tag inventory in stock and other is to assign the tag to Agent.



**Manage Order:** Only those tag will appear in this order management which are assigned by the employee .



**Assign Tags:** Need a Popup of assign fastag inventory inside assign tags button on channel Partner Login in the web. So that the Channel Partner can assign the tag to agent.



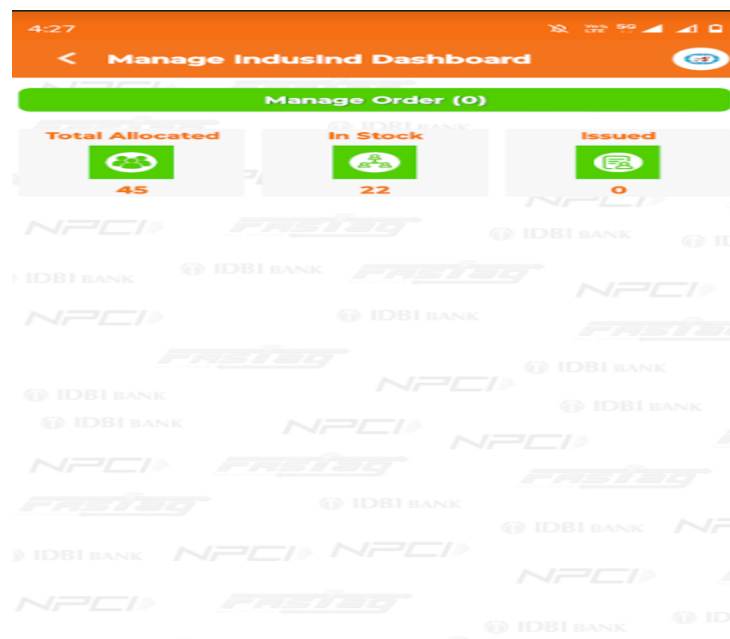
## Agent Login:

## Module: Stock

**Requirement:** Need a Page of 'Manage Fastag Inventory' on Agent on the website. So that user can easily identify the stock.

### Sub-Module: Manage fastag inventory:

1. In stock module there should be a "Manage Fastag Inventory" page where we can see all the stock details on this page relate with Agent.
2. Filter in this Page- There should be some filter on the Manage Fastag Inventory page where the users can easily find the details of the stock using these filters are:
3. There should be one button inside the "Manage Fastag Inventory" page to take the tag inventory in stock.



**Manage Order:** Only those tag will appear in this order management which are assigned by the C.P

4:15

59

<

Order Management

<div>Tag Class</div> <div>Tag Class-4</div>	<div>Assigned Qty</div> <div>1</div>
<div>From Series</div> <div>607189-007-0805197</div>	<div>To Series</div> <div>607189-007-0805197</div>

In Stock