

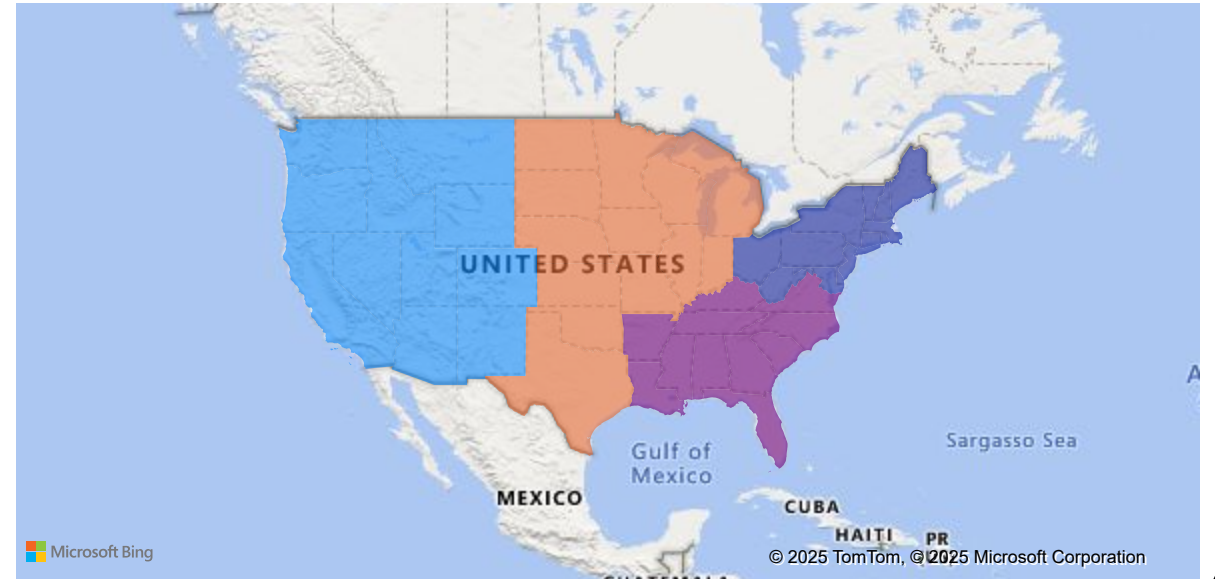
## Sum of Sales by Category

**Category** ● Furniture ● Office Supplies ● Technology

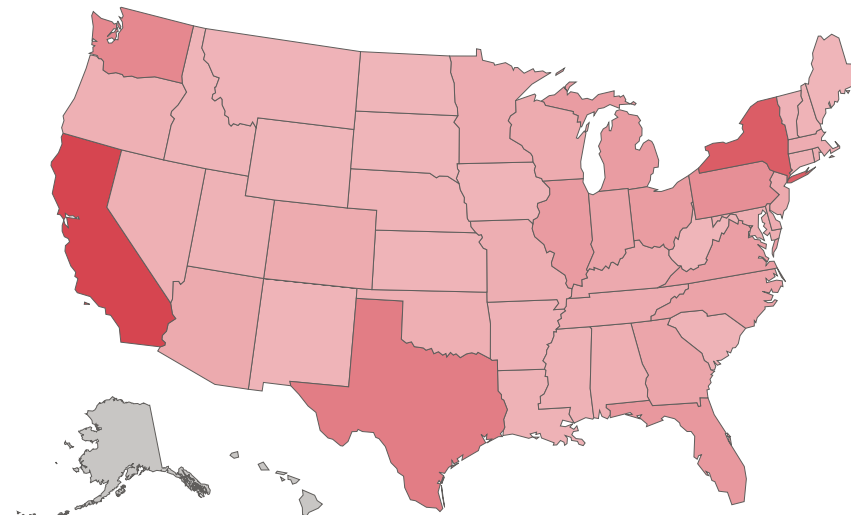


## State and Region

**Region** ● Central ● East ● South ● West

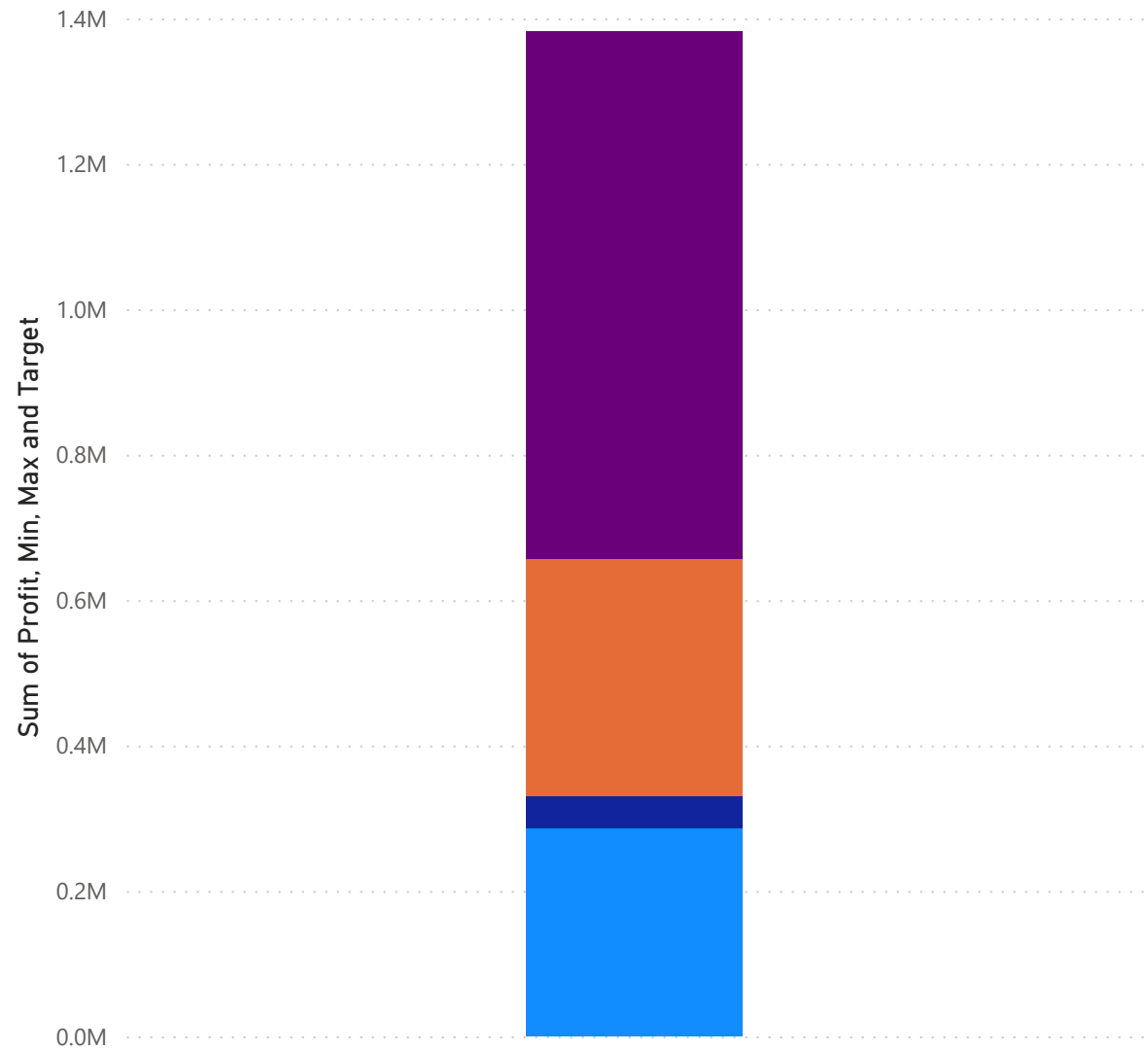


## Sum of Sales by State

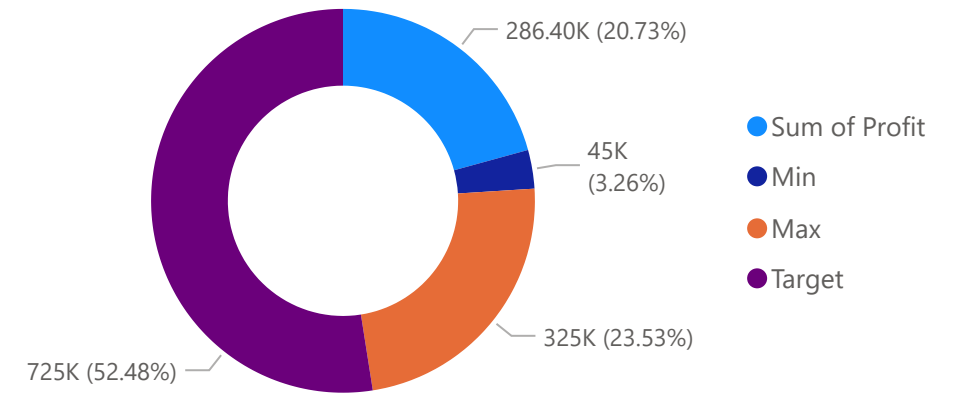


Sum of Profit, Min, Max and Target

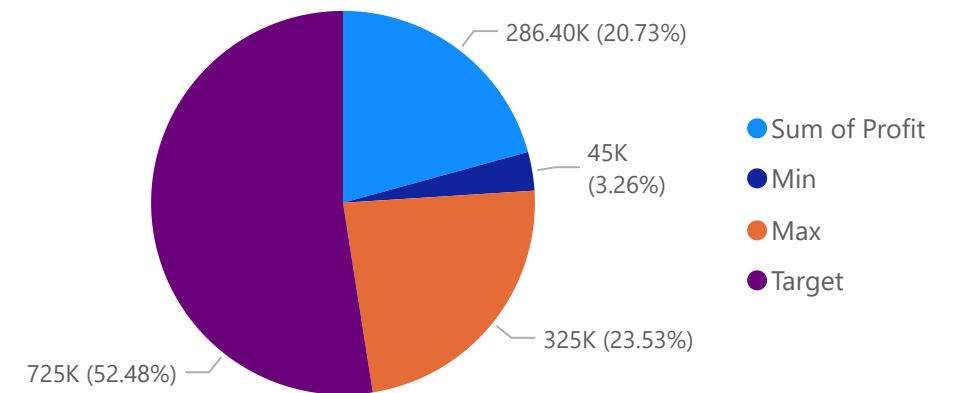
Sum of Profit Min Max Target



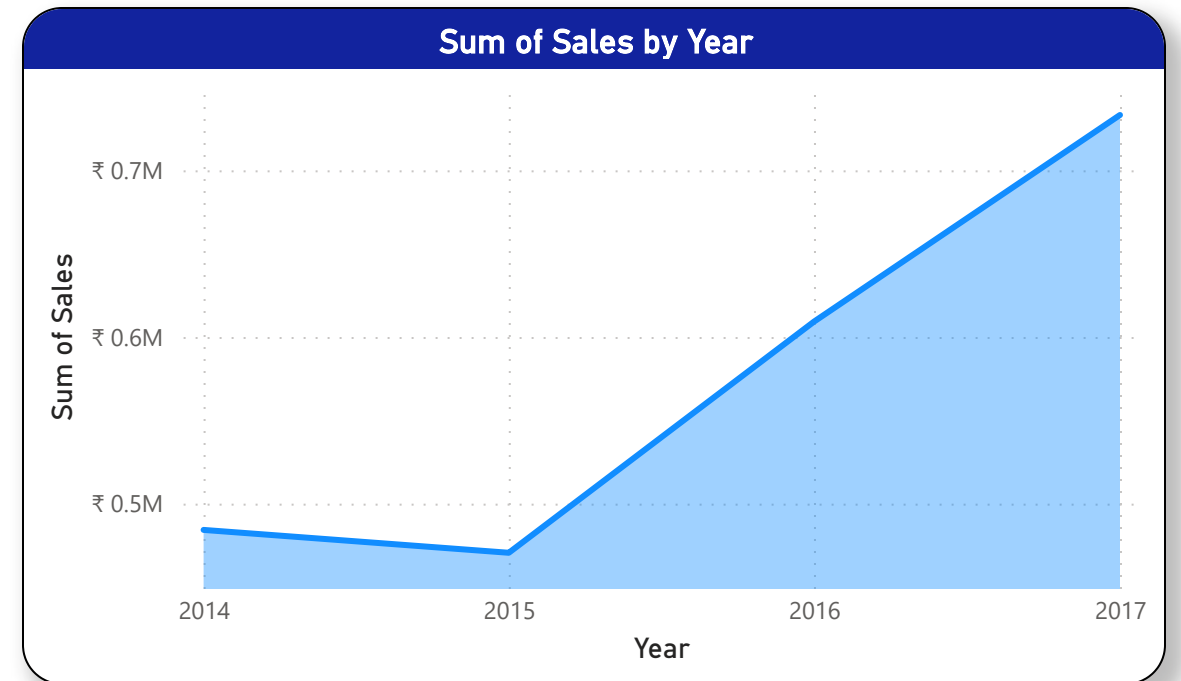
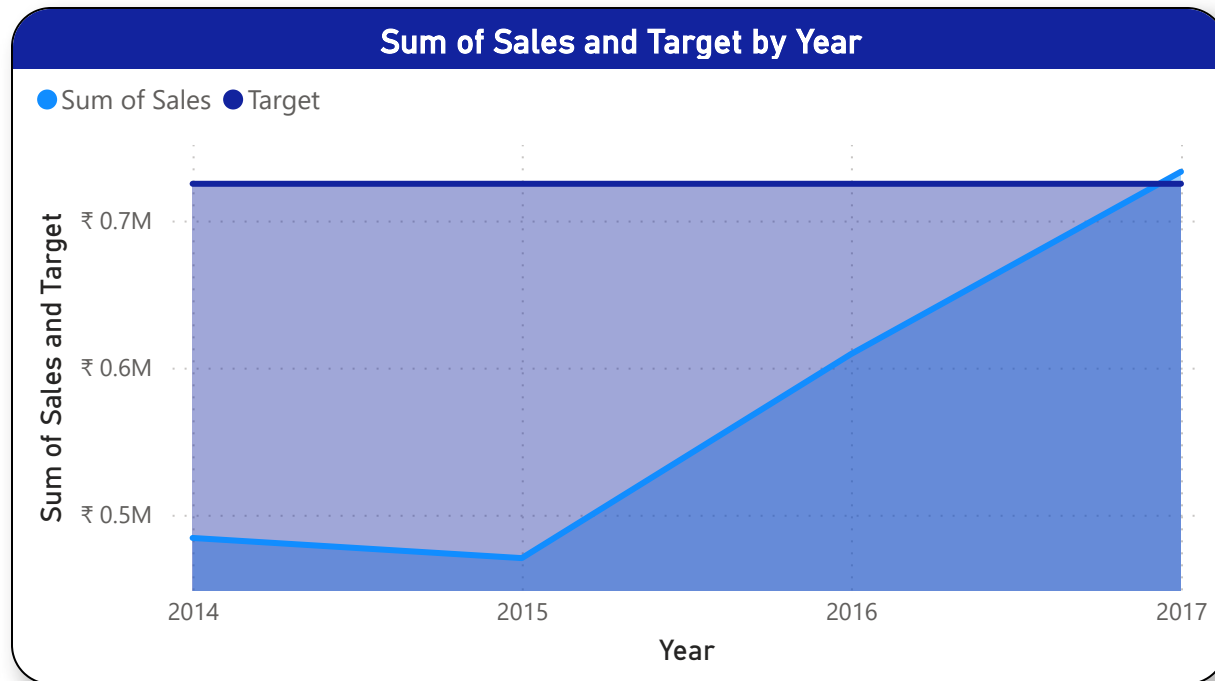
Sum of Profit, Min, Max and Target



Sum of Profit, Min, Max and Target



Year	Sum of Profit	Sum of Sales
2014	49543.97	₹ 4,84,247.50
2015	61618.60	₹ 4,70,532.51
2016	81795.17	₹ 6,09,205.60
2017	93439.27	₹ 7,33,215.26
<b>Total</b>	<b>286397.02</b>	<b>₹ 22,97,200.86</b>



Year

All

Quarter

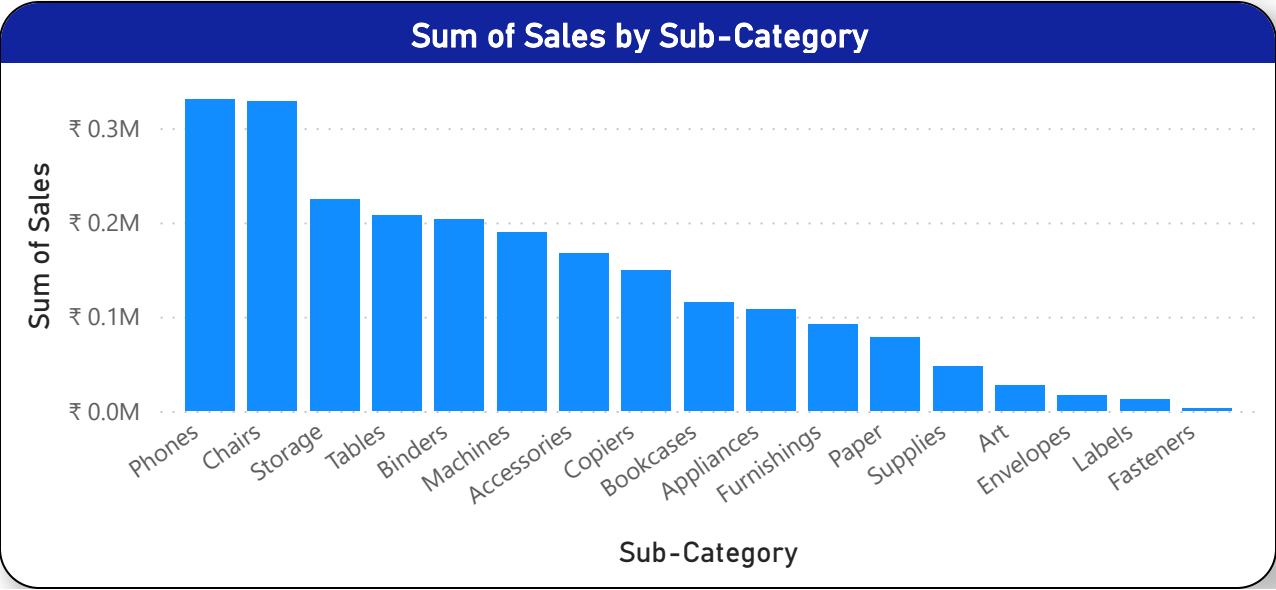
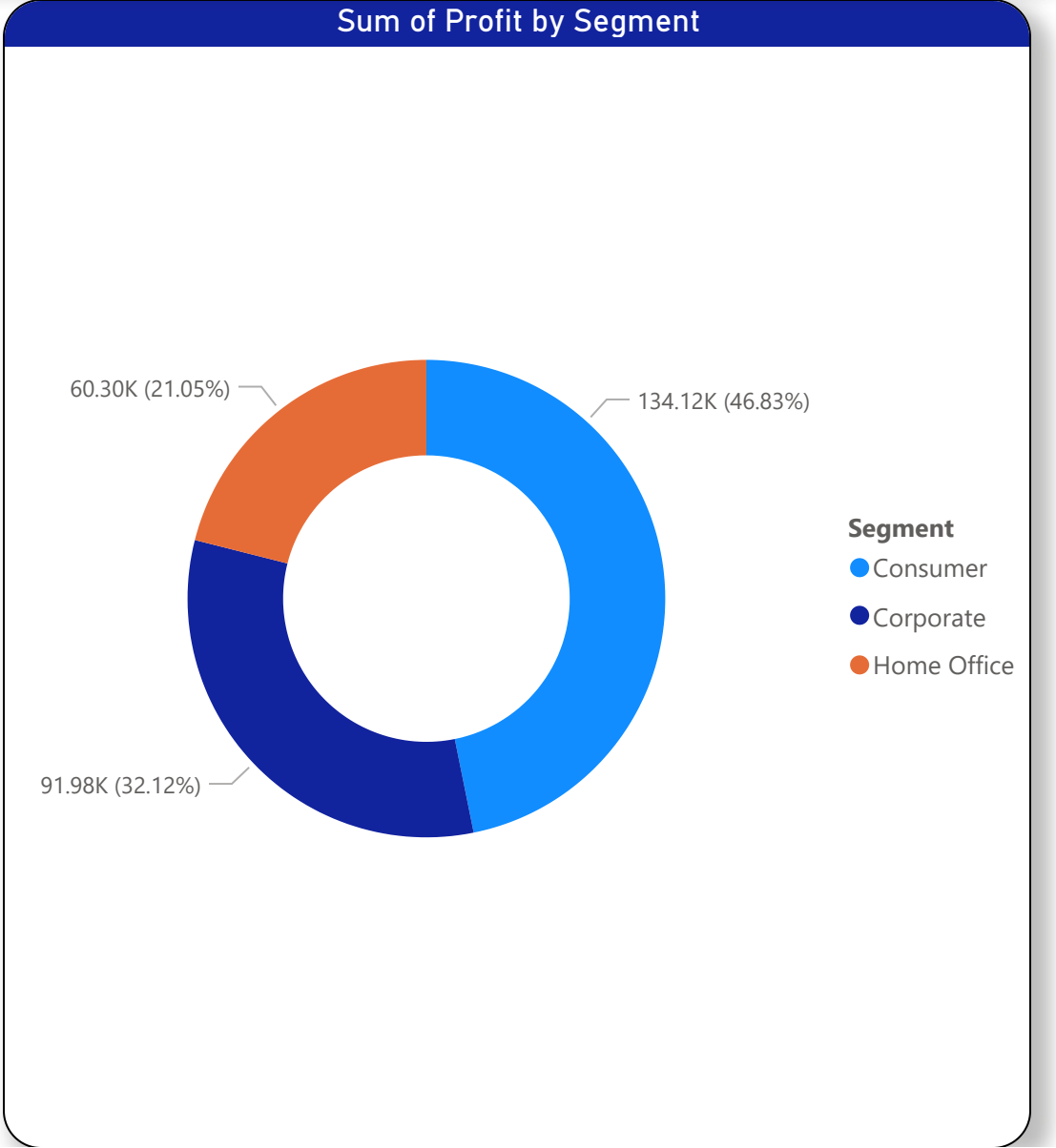
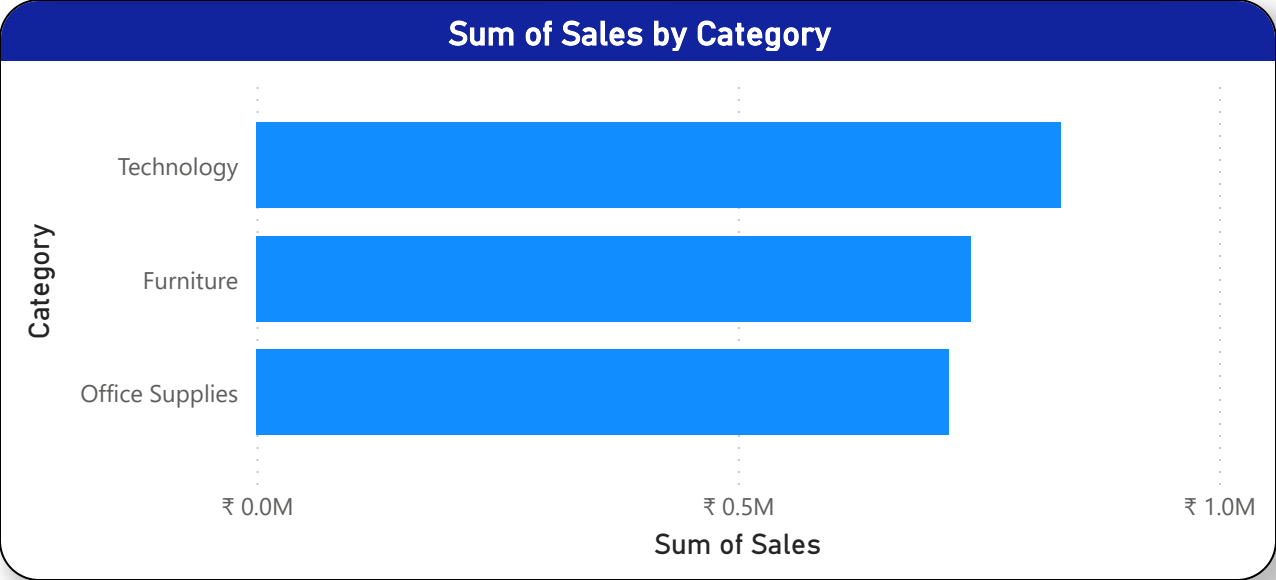
All

Month

All

Day

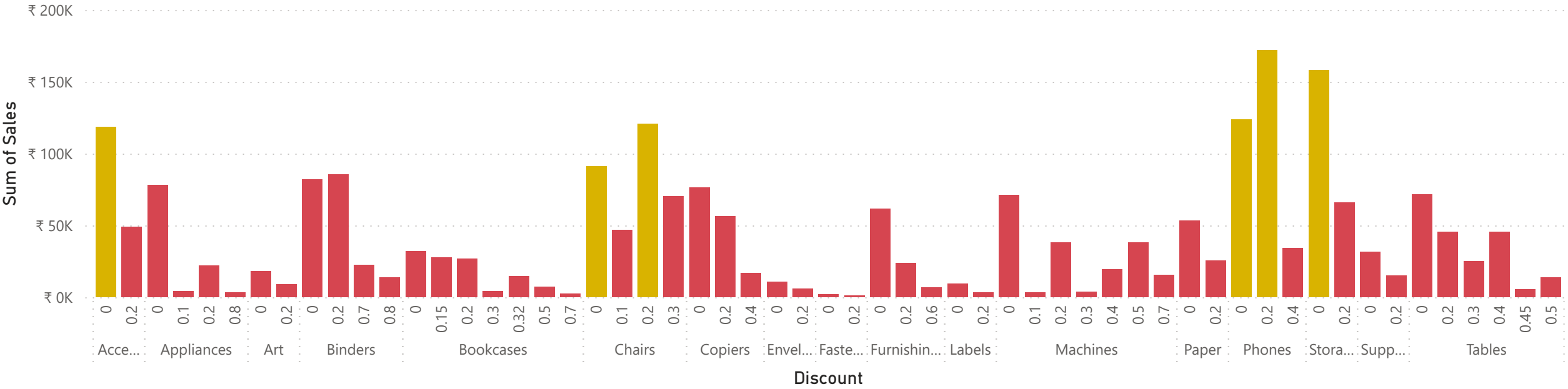
All



Country	State	City	Region	Sum of Sales
United States	Illinois	Arlington Heights	Central	₹ 14.11
United States	Illinois	Aurora	Central	₹ 7,572.97
United States	Illinois	Bloomington	Central	₹ 963.94
United States	Illinois	Bolingbrook	Central	₹ 218.31
United States	Illinois	Buffalo Grove	Central	₹ 831.40
United States	Illinois	Carol Stream	Central	₹ 1,305.81
United States	Illinois	Champaign	Central	₹ 151.96
United States	Illinois	Chicago	Central	₹ 48,539.54
United States	Illinois	Danville	Central	₹ 43.37
United States	Illinois	Decatur	Central	₹ 3,169.47
United States	Illinois	Des Plaines	Central	₹ 1,493.21
United States	Illinois	Elmhurst	Central	₹ 891.63
United States	Illinois	Evanston	Central	₹ 1,753.80
United States	Illinois	Frankfort	Central	₹ 97.63
United States	Illinois	Freeport	Central	₹ 215.82
United States	Illinois	Glenview	Central	₹ 158.38
United States	Illinois	Highland Park	Central	₹ 2,035.10
United States	Illinois	Naperville	Central	₹ 1,288.30
United States	Illinois	Normal	Central	₹ 366.74
United States	Illinois	Oak Park	Central	₹ 10.19
United States	Illinois	Orland Park	Central	₹ 339.96
United States	Illinois	Oswego	Central	₹ 321.98
United States	Illinois	Palatine	Central	₹ 116.31
United States	Illinois	Park Ridge	Central	₹ 685.00
United States	Illinois	Peoria	Central	₹ 501.48
United States	Illinois	Quincy	Central	₹ 330.28
United States	Illinois	Rockford	Central	₹ 3,166.23
United States	Illinois	Romeoville	Central	₹ 8.95
Total				₹ 22,97,200.86

Country	Sum of Sales
United States	₹ 22,97,200.86
Total	₹ 22,97,200.86

Sum of Sales by Sub-Category and Discount



Order ID	Customer Name	Sum of Sales	Sum of Profit	Sum of Quantity
CA-2014-100006	Dennis Kane	₹ 377.97	109.61	3
CA-2014-100090	Ed Braxton	₹ 699.19	-19.09	9
CA-2014-100293	Neil Französisch	₹ 91.06	31.87	6
CA-2014-100328	Jasper Cacioppo	₹ 3.93	1.33	1
CA-2014-100363	Jim Mitchum	₹ 21.38	7.72	5
CA-2014-100391	Barry Weirich	₹ 14.62	6.73	2
CA-2014-100678	Kunst Miller	₹ 697.07	61.79	11
CA-2014-100706	Laurel Elliston	₹ 129.44	17.72	8
CA-2014-100762	Nat Gilpin	₹ 508.62	219.08	11
CA-2014-100860	Cindy Stewart	₹ 18.75	9.00	5
CA-2014-100867	Eugene Hildebrand	₹ 321.55	20.10	6
CA-2014-100881	Daniel Raglin	₹ 302.38	22.68	3
CA-2014-100895	Stewart Visinsky	₹ 605.47	176.93	7
CA-2014-100916	Frank Hawley	₹ 788.86	122.97	10
CA-2014-100972	Dennis Bolton	₹ 166.44	79.89	3
CA-2014-101147	Matt Collins	₹ 2.39	-6.34	1
CA-2014-101175	Dario Medina	₹ 100.70	-1.26	6
CA-2014-101266	Michael Moore	₹ 13.36	6.41	2
CA-2014-101364	Tamara Willingham	₹ 296.71	100.14	13
CA-2014-101392	Ann Steele	₹ 269.36	70.03	7
CA-2014-101427	Andy Yotov	₹ 8.02	1.10	3
<b>Total</b>		<b>₹ 22,97,200.86</b>	<b>286397.02</b>	<b>37873</b>



Total Sales

₹ 2.30M

Total Profit

286.40K

Total Quantity

38K

Total Discounts

1.56K

Total Cities

9994

Year

All

Category

All

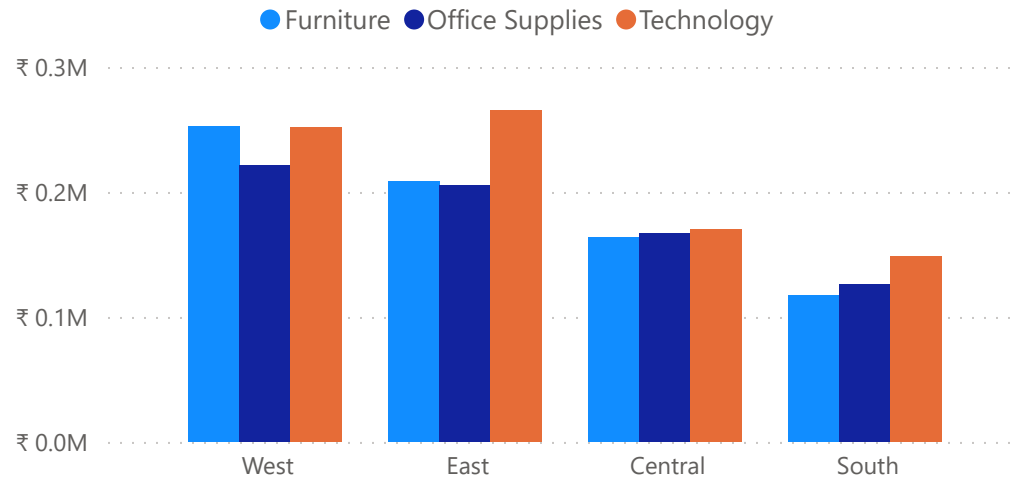
Region

All

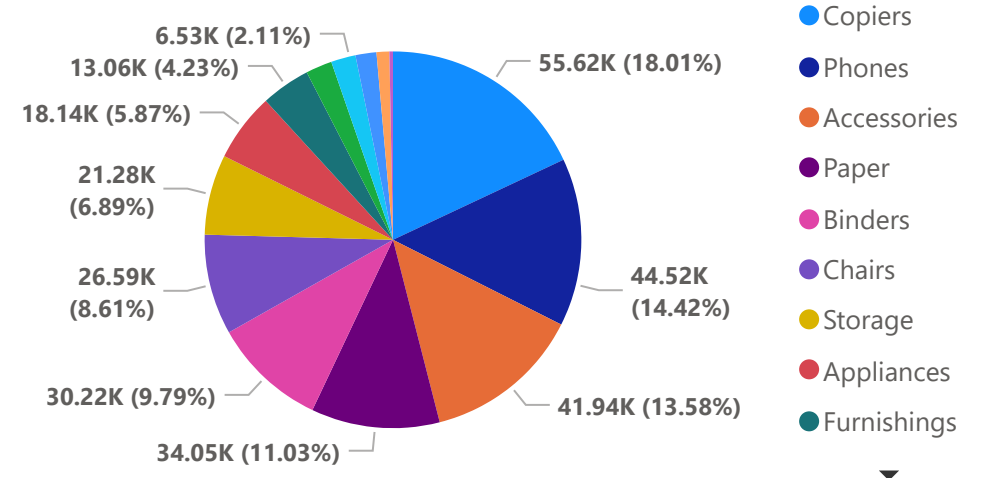
Ship Mode

All

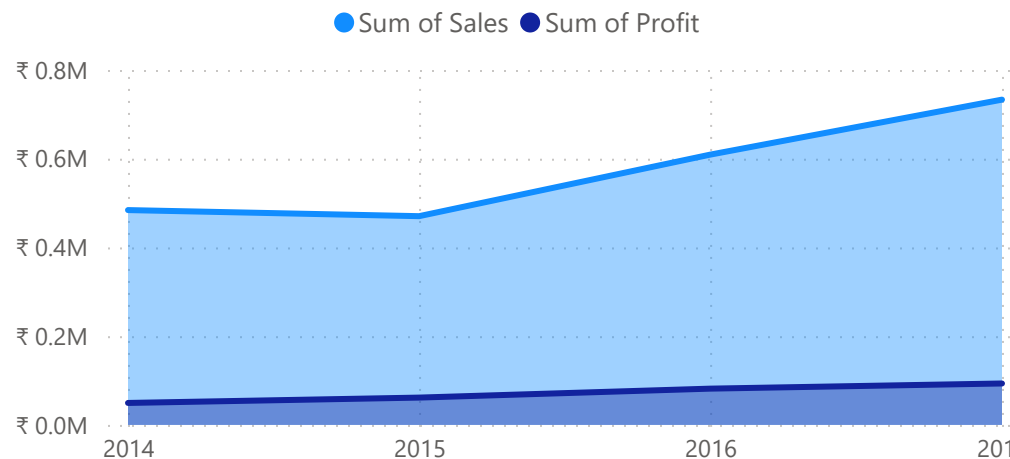
Sum of Sales by Region and Category



Sum of Profit by Sub-Category



Sum of Sales and Sum of Profit by Year



Sum of Sales by Region

