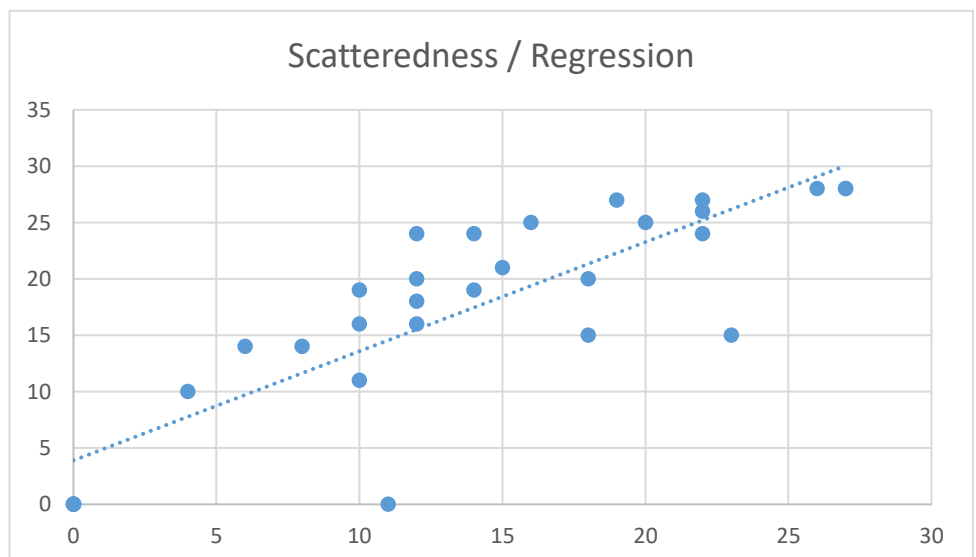
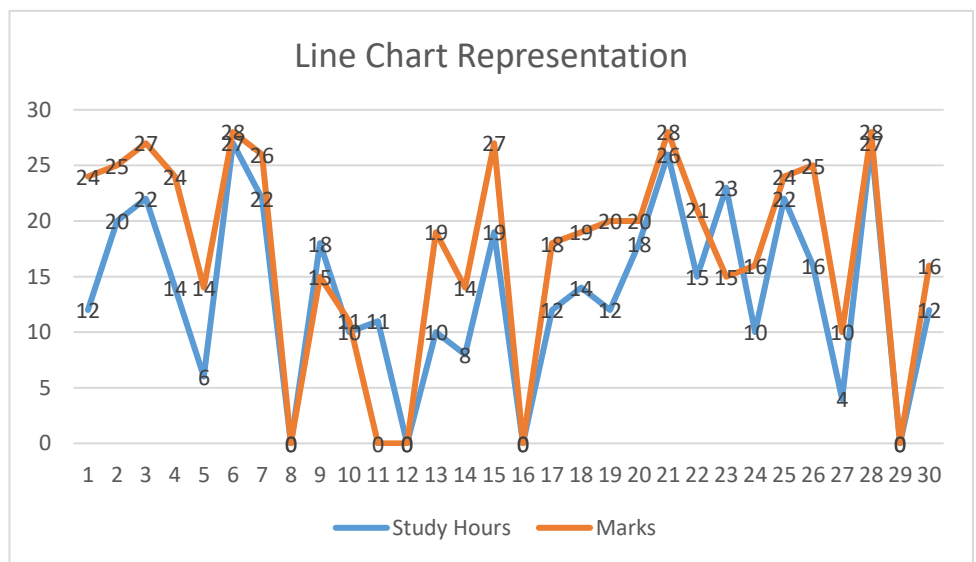
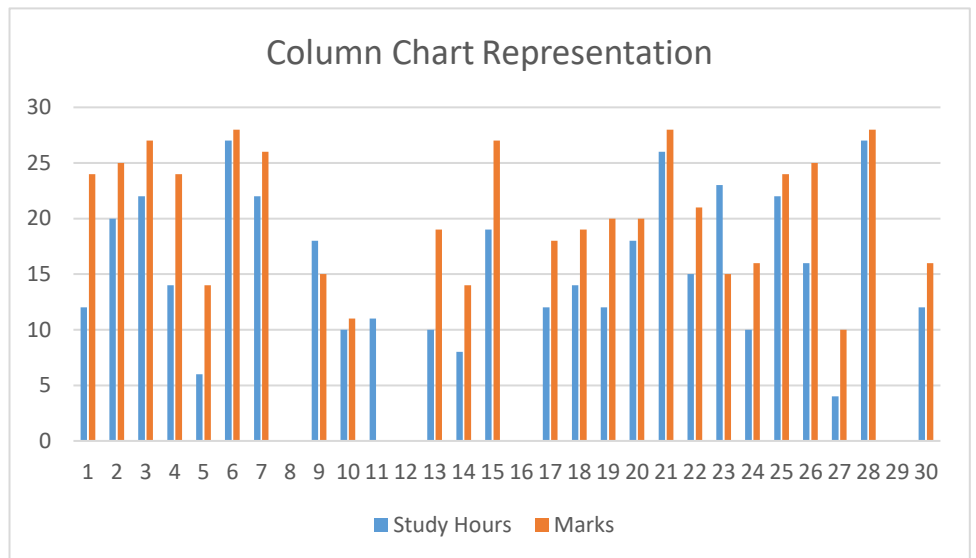


Data of study hours of 30 students and their marks

| Roll No. | Study Hours | Marks |
|----------|-------------|-------|
| 1 | 12 | 24 |
| 2 | 20 | 25 |
| 3 | 22 | 27 |
| 4 | 14 | 24 |
| 5 | 6 | 14 |
| 6 | 27 | 28 |
| 7 | 22 | 26 |
| 8 | 0 | 0 |
| 9 | 18 | 15 |
| 10 | 10 | 11 |
| 11 | 11 | 0 |
| 12 | 0 | 0 |
| 13 | 10 | 19 |
| 14 | 8 | 14 |
| 15 | 19 | 27 |
| 16 | 0 | 0 |
| 17 | 12 | 18 |
| 18 | 14 | 19 |
| 19 | 12 | 20 |
| 20 | 18 | 20 |
| 21 | 26 | 28 |
| 22 | 15 | 21 |
| 23 | 23 | 15 |
| 24 | 10 | 16 |
| 25 | 22 | 24 |
| 26 | 16 | 25 |
| 27 | 4 | 10 |
| 28 | 27 | 28 |
| 29 | 0 | 0 |
| 30 | 12 | 16 |



Distribution of Males in different age group in a Town

| Age | Male |
|-------|------|
| 0-8 | 500 |
| 8-16 | 254 |
| 16-24 | 145 |
| 24-32 | 1401 |
| 32-40 | 986 |
| 40-48 | 832 |
| 48-56 | 562 |
| 56-64 | 259 |
| 64-72 | 308 |
| 72-80 | 45 |

