

AY23 C2 Program

Total Targets

2.19k

Total Active Enrollments

2.14k

% Achieved

97.8%

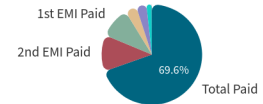
Refund %

1.6%

% Last 7 Days Attendance

60.6%^{+2.8%}

FEE BIFURCATION



RFID Mapped



Inventory Dist.



Batch Allotted



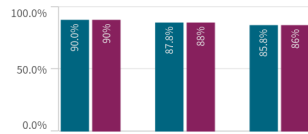
WAS %

70.0%^{+4.5%}

% Total Fee Collected

87.9%

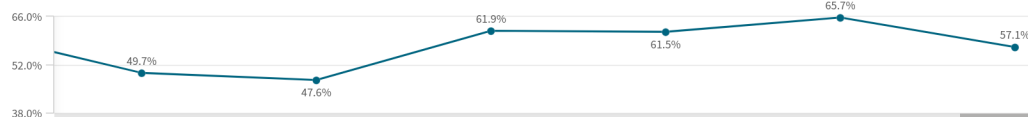
Fee Collection



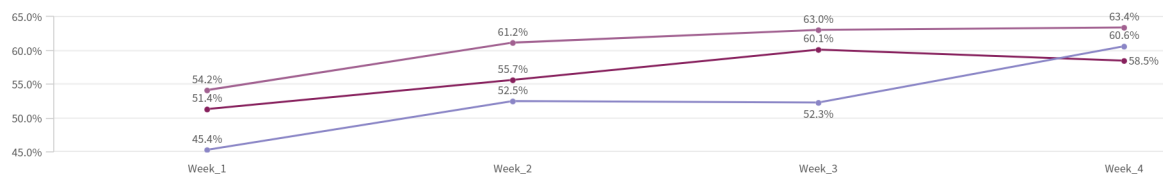
% Due Till Date Collected

87.9%

DoD Attendance



WoW Attendance Trend



Center-wise Report

Center	Targets	Active Enrollments	Refund %	DAS	WAS	% Total Fee Collected	% Due till date collection
Totals	2186	2138	1.6%	60.6%	70.0%	87.9%	87.9%
Gandhinagar Vidyapeeth	687	684	4.8%	64.2%	74.8%	87.9%	87.8%
Ahmedabad - Satellite Vidyapeeth	0	732	0.0%	56.6%	72.9%	90.0%	90.0%
Ahmedabad - Maninagar Vidyapeeth	0	722	0.0%	61.3%	64.7%	85.8%	85.8%

MIP Total Targets

280

Admissions

100

Ach %

35.7%

Eligible %

89.0%

Batch Allotted

100.0%

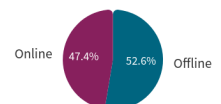
RFID Mapped %

100.0%

Fee Collected



Admission Mode



Overall Fee Collected %

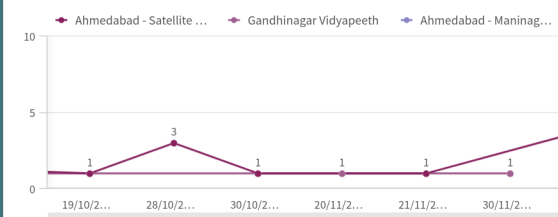
98.3%

Avg Discount %

39.2%

center	Enroll...	Eligible	Batch Allotted %	RFID Mapped %	Fee Collec... %	Avg Disc
Totals	100	89	100.0%	100.0%	98.3%	39.2%
Ahmedabad - Maninagar Vidyapeeth	22	22	100.0%	100.0%	99.9%	30.5%
Ahmedabad - Satellite Vidyapeeth	44	36	100.0%	100.0%	97.2%	45.1%
Ahmedabad Vidyapeeth	0	0	-	-	-	-
Gandhinagar Vidyapeeth	34	31	100.0%	100.0%	98.8%	37.3%

DoD Admissions



FASTRACK

Fastrack Targets

55

Total Regs.

37

Total Admissions

32

% Achieved

67.3%

% Fee Collected

88.2%

% Batch Allotted

100.0%

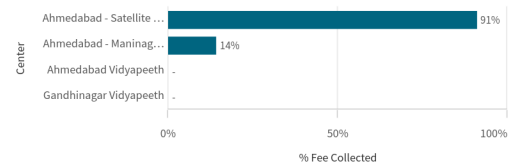
% RFID Mapped

100.0%

% App Access Given

100.0%

Fee Collection %



Center-wise

center	Total Enrollme...	Admissions (paid >=98%)	Eligible %	Batch Allotted %	% RFID Mapped	% App access given
Totals	37	32	100.0%	100.0%	100.0%	100.0%
Ahmedabad - Maninagar Vidyapeeth	1	0	-	-	-	-
Ahmedabad - Satellite Vidyapeeth	36	32	100.0%	100.0%	100.0%	100.0%
Ahmedabad Vidyapeeth	0	0	-	-	-	-
Gandhinagar Vidyapeeth	0	0	-	-	-	-

DoD Admissions

