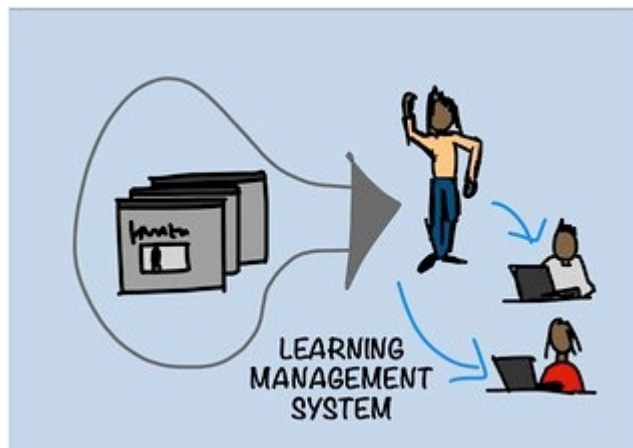


# TestPrep Portal

## Participants User Guide



*Image Source: Creative Commons*

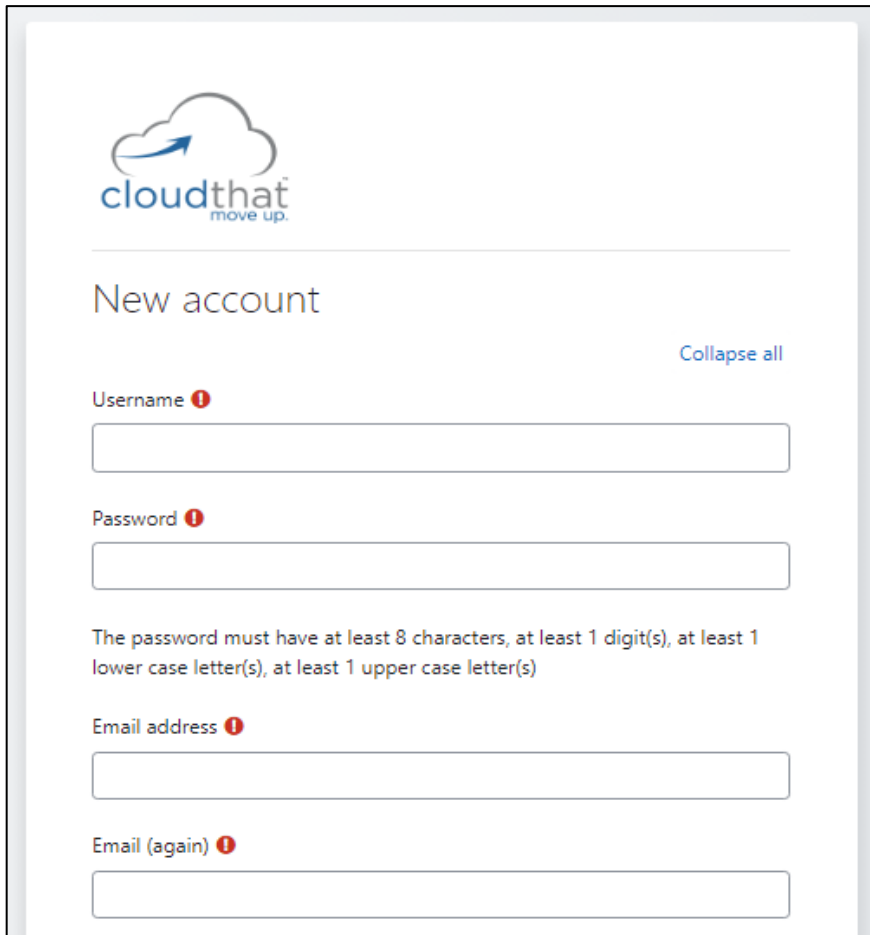
# TestPrep User Guide – Participants

## Step 1: Log in to your account

1. Log in to the link below to register for the test prep

<https://testprep.cloudthat.com/login/signup.php>.

2. Fill in all the details to register using your **Registered Email address**.



The screenshot shows the 'New account' registration page for cloudthat. At the top left is the cloudthat logo with the tagline 'move up.'. The title 'New account' is centered, with a 'Collapse all' link to its right. Below the title are four input fields, each preceded by a label and a red information icon: 'Username', 'Password', 'Email address', and 'Email (again)'. The 'Password' field is followed by a text requirement: 'The password must have at least 8 characters, at least 1 digit(s), at least 1 lower case letter(s), at least 1 upper case letter(s)'. Each input field is a simple rectangular box.

First name ❗

Surname ❗

City/town

Country

Select a country ⌵

▼ **More Details**

Mobile No.


▼ **Required details**

☒ By enabling this, you allow CloudThat to initiate Communication with you. ❗

College/Company Name ❗

Security question ?

☐ I'm not a robot

  
reCAPTCHA  
Privacy - Terms

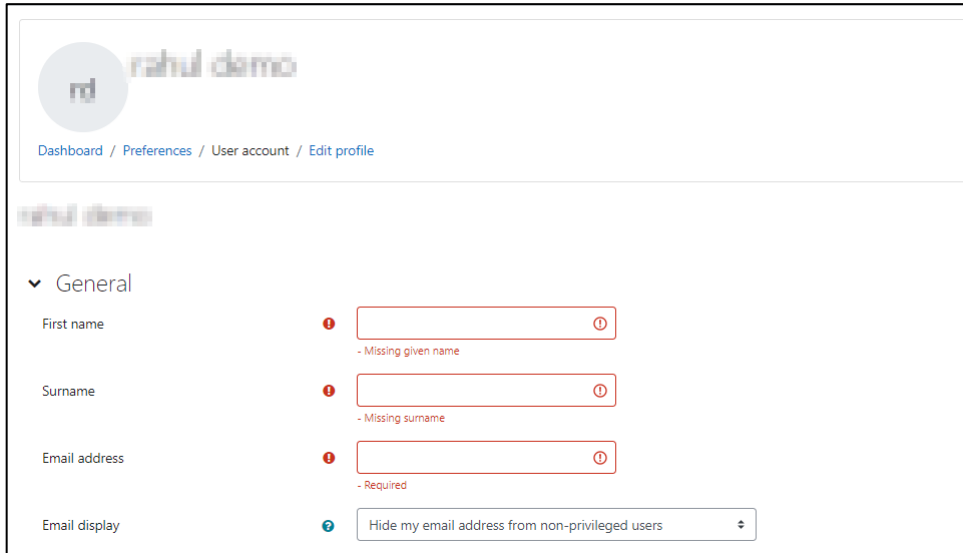
Create my new account

Cancel

❗ Required

## Step 2: Navigate Home Page/Create Account

1. You will land on the home page of the site. Click **My Home** from the **panel** and fill in your details, as shown in the **screenshot**.



rahul demo

[Dashboard](#) / [Preferences](#) / [User account](#) / [Edit profile](#)

rahul demo

▼ General

First name  - Missing given name

Surname  - Missing surname

Email address  - Required

Email display

Step 3: Click on the link given here to access the course:

<https://testprep.cloudthat.com/course/view.php?id=4371>

Step 4: Enter the Enrollment key (code) “**KISYSTfH**” in the space provided.

**AWS Data Engineer Batch 1 (2nd Feb – 9th Feb'26)**  
**Enrolment options**  
AWS Data Engineer Batch 1 (2nd Feb – 9th Feb'26) 🔒  
**Teacher:** Nitin Kamble

**AWS Data Engineer Batch 1 (2nd Feb – 9th Feb'26)**  

An enrolment key will be required.

Enrol me

Step 5: You will be able to access the assessments.

**Note:**

Please ensure there is no blank space when pasting the enrollment key.  
You cannot resume from the same question if you log out and log in again.  
In case of any issues, please reach out to [testprep-support@cloudthat.com](mailto:testprep-support@cloudthat.com)