







	site survey Checklist		
	Required pictures	Check/ uncheck	Sample pictures
1	Roof dimension including obstructions distance from ridges	Yes /No	
2	Attic images with measurements (Rafter spacing)	Yes /No	
3	Rafter dimesions (width)	Yes /No	
4	Rafter dimesions (depth)	Yes /No	
5	Attic cross section diagram with measurement	Yes /No	
6	Check for eave overhang (soffit) for rafter spacing in case of vaulted roof section or house plan document for measurement	Yes /No	
7	Tilt angle from Attic using tilt tool mobile application	Yes /No	
8	Main breaker details with clear picture	Yes /No	
9	Customer main service panel clear picture & picture with	Yes /No	

10	main service panel with deadfront open to identify any code violation	Yes /No	
11	service panel surrounding area picture to identify any code violation/Conductor run	Yes /No	
12	service panel surrounding area picture to identify any code violation/Conductor run	Yes /No	
13	Bus bar rating & electrical diagram clear picture	Yes /No	
14	Existing grounding rod for house	Yes /No	
15	Roof pictures from street view to identify roof obstructions	Yes /No	
16	Customer willing to cut trees	Yes /No	