

***A COMPREHENSIVE ANALYSIS OF FINANCIAL PERFORMANCE:  
INSIGHTS FROM A LEADING BANKS***

*Project submitted to Bharathiyar University in partial fulfilment of the requirements  
for the award of the Degree of*

***B.Sc. MATHEMATICS***

***Submitted By***

***III B.Sc. Mathematics Students***

**VENNILA. K (Team Leader)**

**NATHIYA. M**

**MOHANAPRIYA. V**

**MADHUMITHA. L**

**KIRUTHIKA. N**

**Under Guidance of**

**Mrs. M. PRADEEPA, M.Sc., B.Ed., M.Phil.,  
Assitant Professor**



**DEPARTMENT OF MATHEMATICS  
CHIKKAIAH NAICKER COLLEGE  
(Affiliated to Bharathiyar University)**

**ERODE – 638 004**

**APRIL 2023**



## 1.INTRODUCTION

### 1.1 Overview

The banking industry world-wide is being transformed. This session introduces the financial statements of banks and provides a traditional ratio-based procedure for analyzing bank financial performance using historical data. It demonstrates the banks & the banks are ordered on the basis of their performance. Data are provided that compare the performance characteristics of small banks versus large banks and differentiate between high and low performers.

## 1.2 Purpose

A bank is a financial institution which is involved in borrowing and leading money. Banks plays an important role in the economy for offering a service for people wishing to save.

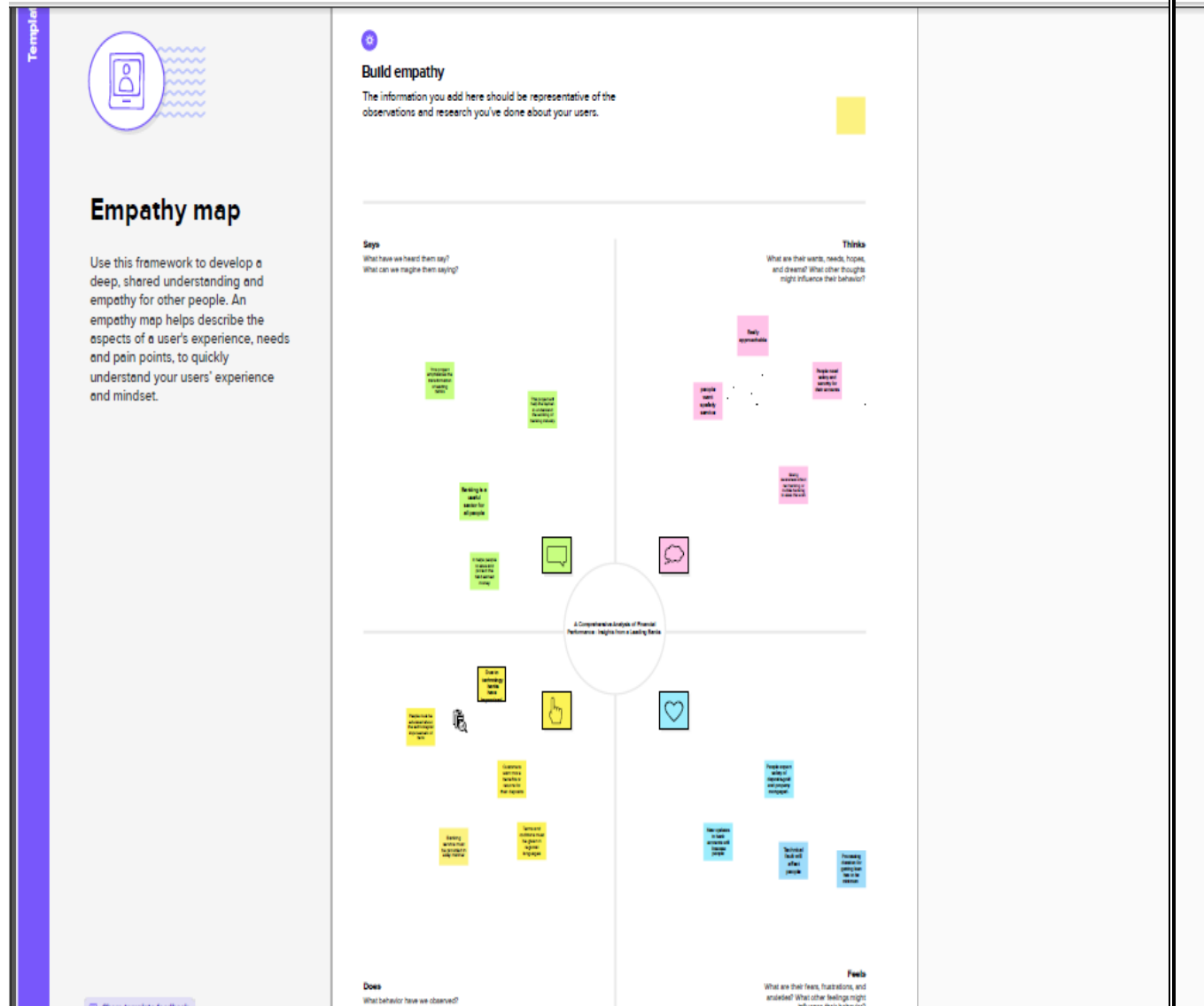
Through this project banks are ranked according to the data provided. Consequently, money is invested in the banks which other higher profit.

With the classification of banks, the lower bank is provided with the opportunities and modalities from the higher banks.

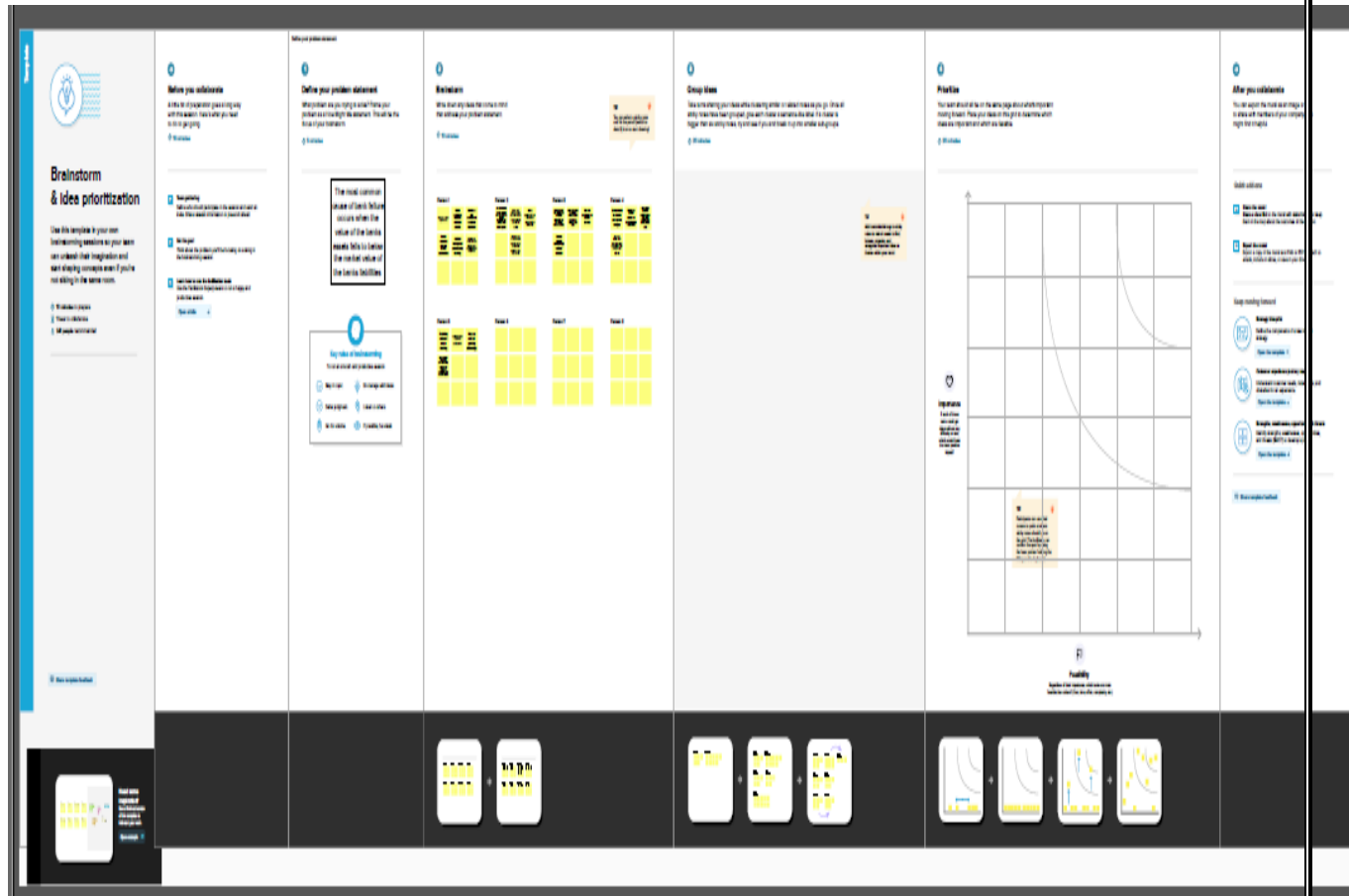
This project becomes useful as it enables the banks to enhance themselves and achieve the top most position.

## 1. PROBLEM DEFINITION & DESIGN THINKING

## 2.1 Empathy Map

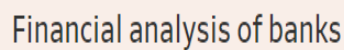


## 2.2 Ideation & Brainstorming Map

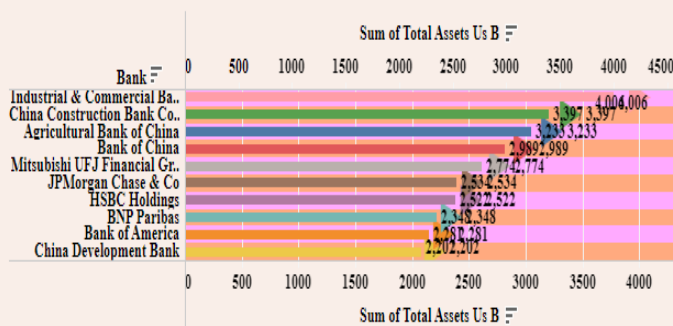


### 3. RESULT

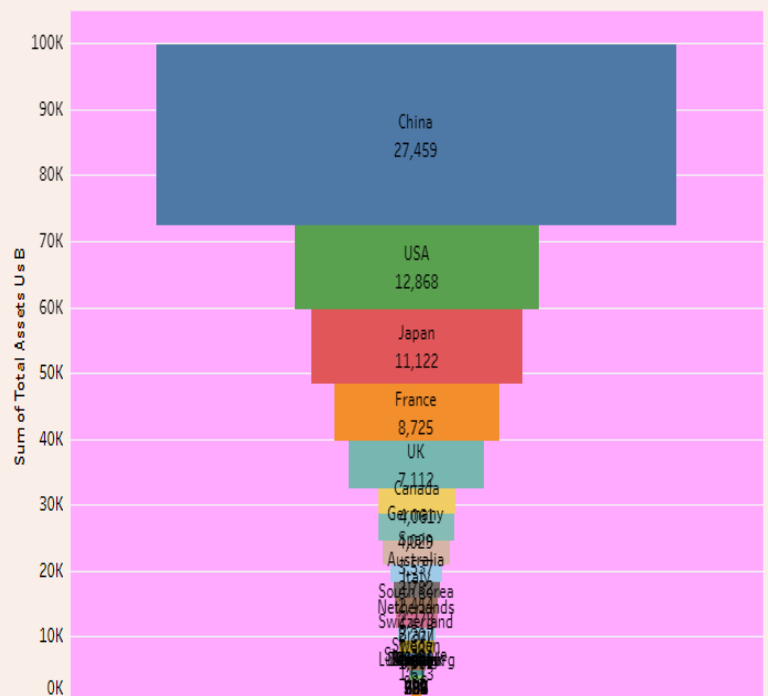
# Dashboard



### Top banks according rank



Funnel chart to display the total assests of banks in a country

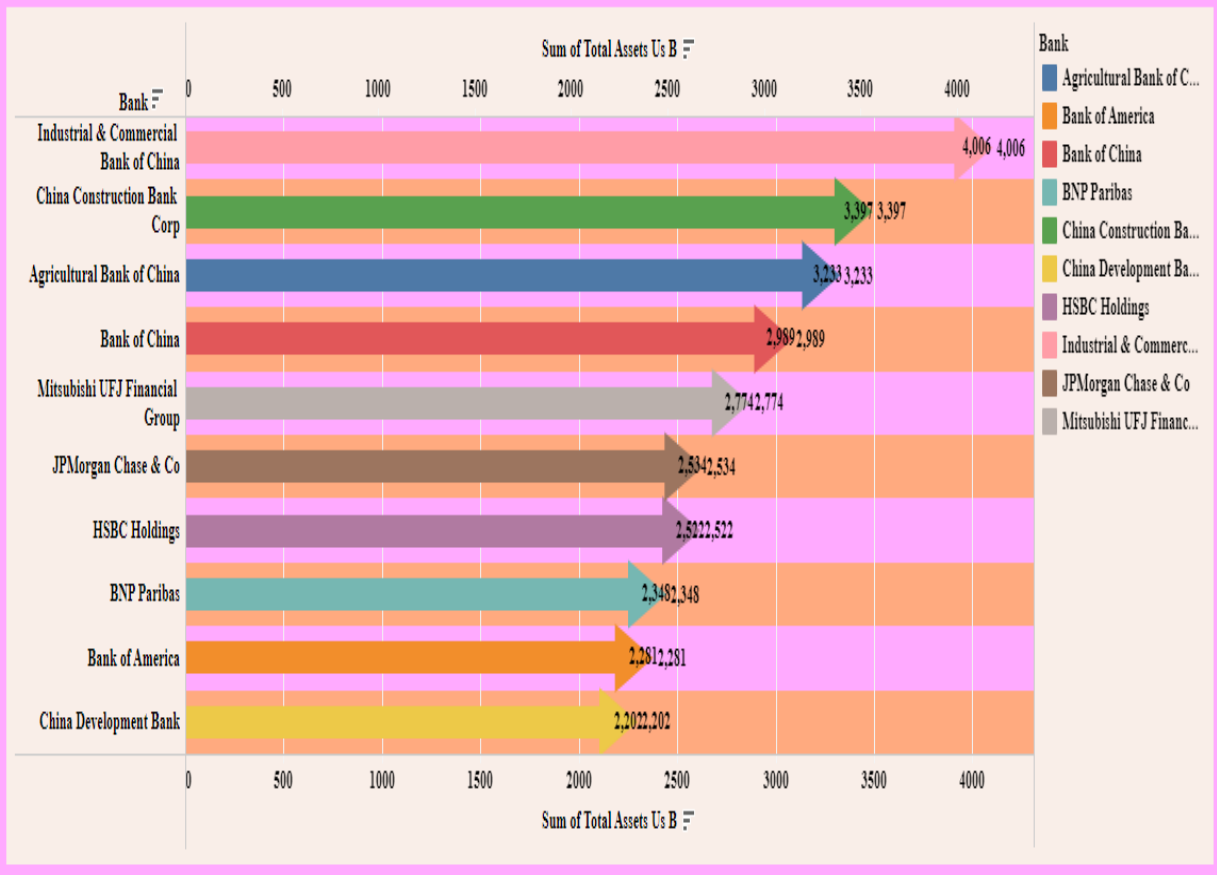


Word cloud to understand the assets of the banks

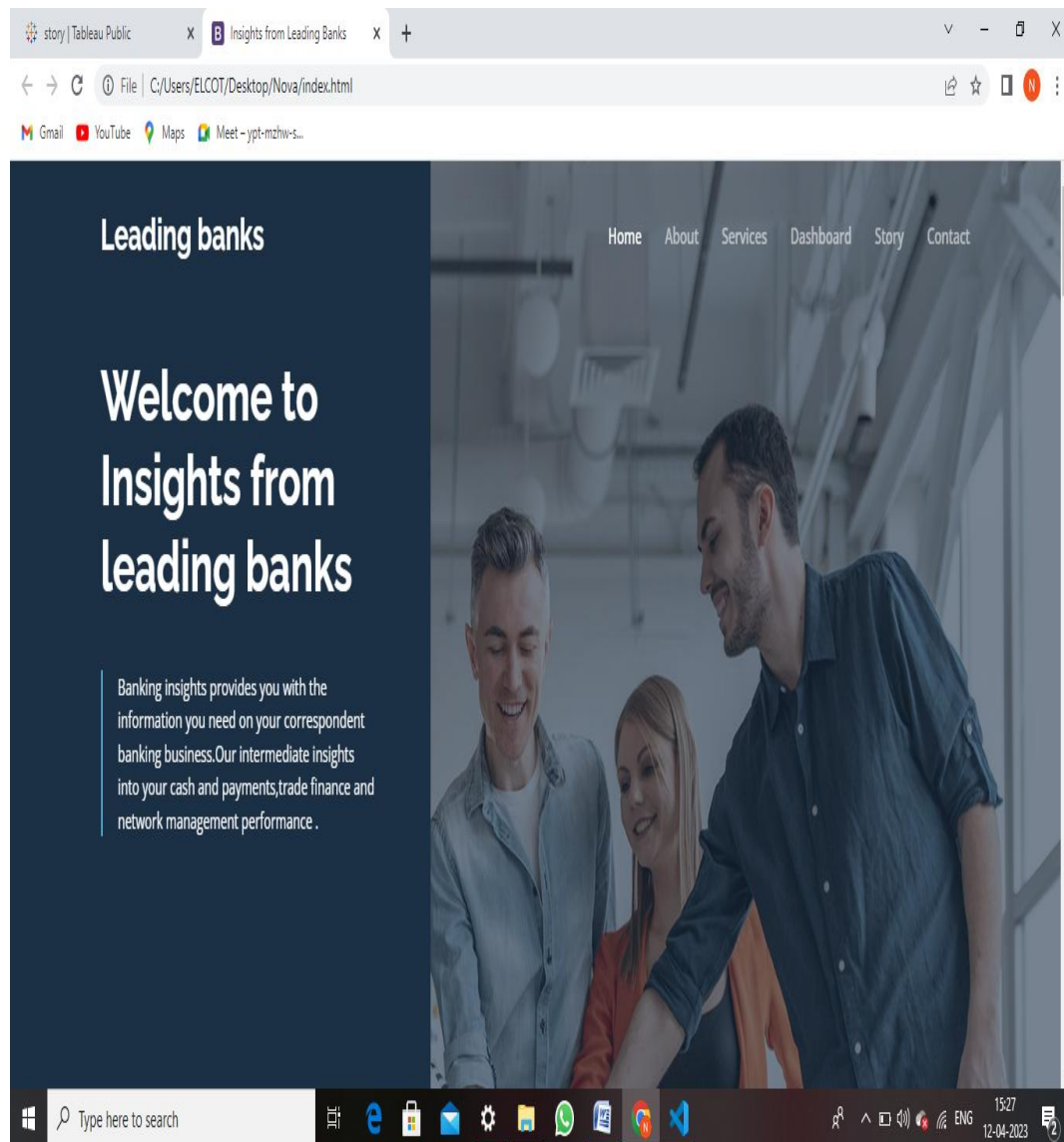


# Story

## Story board



## Web Application



## 4.ADVANTAGES & DISADVANTAGES



## **ADVANTAGES:**

### ***1. RISK MANAGEMENT***

### ***2. INVESTMENT DECISIONS***

### ***3. REGULATORY COMPLIANCE***

#### **1. RISK MANAGEMENT:**

One of the main advantages of bank analysis is that it allows for effective risk management. By analyzing a bank's financial statements and performance metrics, analysts can identify potential risks and take steps to mitigate them. This can help banks avoid financial losses and maintain a healthy balance sheet.

#### **2. INVESTMENT DECISIONS:**

Bank analysis provides valuable information for investors who are considering investing in a particular bank. By analyzing a bank's financial statements and performance metrics, investors can make informed decisions about whether to invest in the bank and at what level.

#### **3. REGULATORY COMPLIANCE:**

Banks are subject to strict regulatory requirements, and bank analysis can help ensure that they are complying with these requirements. By monitoring a bank's financial performance and risk management practices, analysts can identify areas where the bank may be falling short and recommend corrective action.

## **DISADVANTAGES:**

### ***1. COMPLEX FINANCIAL STATEMENT***

### ***2. LIMITED INFORMATION***

### ***3. UNFORESEEN RISKS***

### ***4. LIMITED SCOPE***

#### **1. COMPLEX FINANCIAL STATEMENTS:**

Bank financial statements can be complex and difficult to analyze, especially for those who are not familiar with accounting and finance. This can make it challenging for analysts to interpret the information and draw accurate conclusions.

#### **2. LIMITED INFORMATION:**

Banks are not always forthcoming with information, and may withhold or obscure certain data. This can make it difficult for analysts to get a complete picture of a bank's financial health and performance.

#### **3. UNFORESEEN RISKS:**

Bank analysis can help identify potential risks, but it cannot predict all possible risks. Banks can face unforeseen risks, such as a sudden economic downturn or a cybersecurity breach, which can cause financial losses and damage their reputation.

#### **4. LIMITED SCOPE:**

Bank analysis typically focuses on a bank's financial performance and risk management practices, but it may not consider broader issues such as the bank's social and environmental impact. This can limit the scope of analysis and overlook important factors that may be relevant to stakeholders.

## **5.APPLICATIONS**

Bank analysis provides valuable insights into the financial health of banks , and these insights can be applied to a variety of areas.

Here are some of the areas where bank analysis solution can be applied:

The solution provided by bank analysis can be applied to a wide range of areas, including investment decision making , credit risk management , regulatory compliance , mergers and acquisitions , and risk management. By leveraging bank analysis solutions , stakeholders can make informed decisions about investment , lending ,and risk management.

## **6. CONCLUSIONS:**

In conclusion ,a comprehensive analysis of financial performance is essential for understanding the strengths and weaknesses of leading banks . By identifying key performance indicators and assessing performance relative to

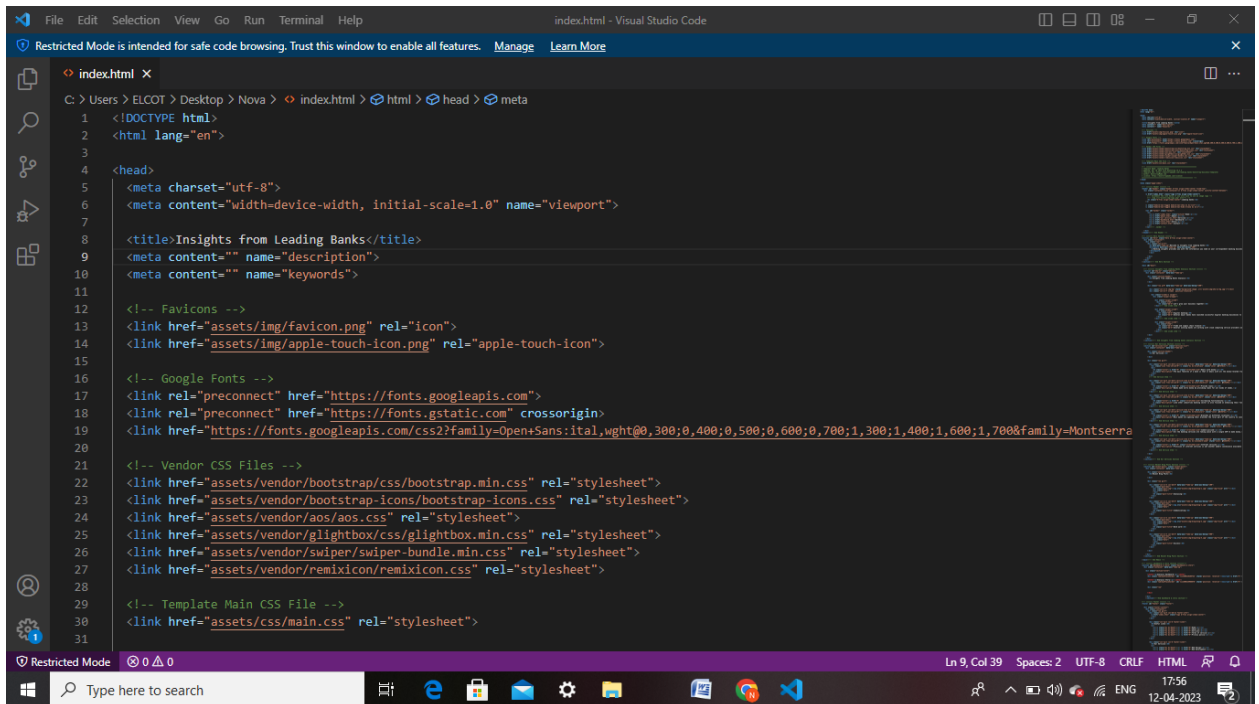
industry benchmarks , analysts can gain valuable insights into a bank's financial health and identify potential risks and opportunities.

## **7. FUTURE SCOPE:**

The future scope of bank analysis is likely to be characterized by a greater focus on data analytics , cybersecurity risk analysis, ESG analysis, real time monitoring, and the integration of non financial data. By embracing these trends, banks can improve their risk management, decision making, and overall financial performance.

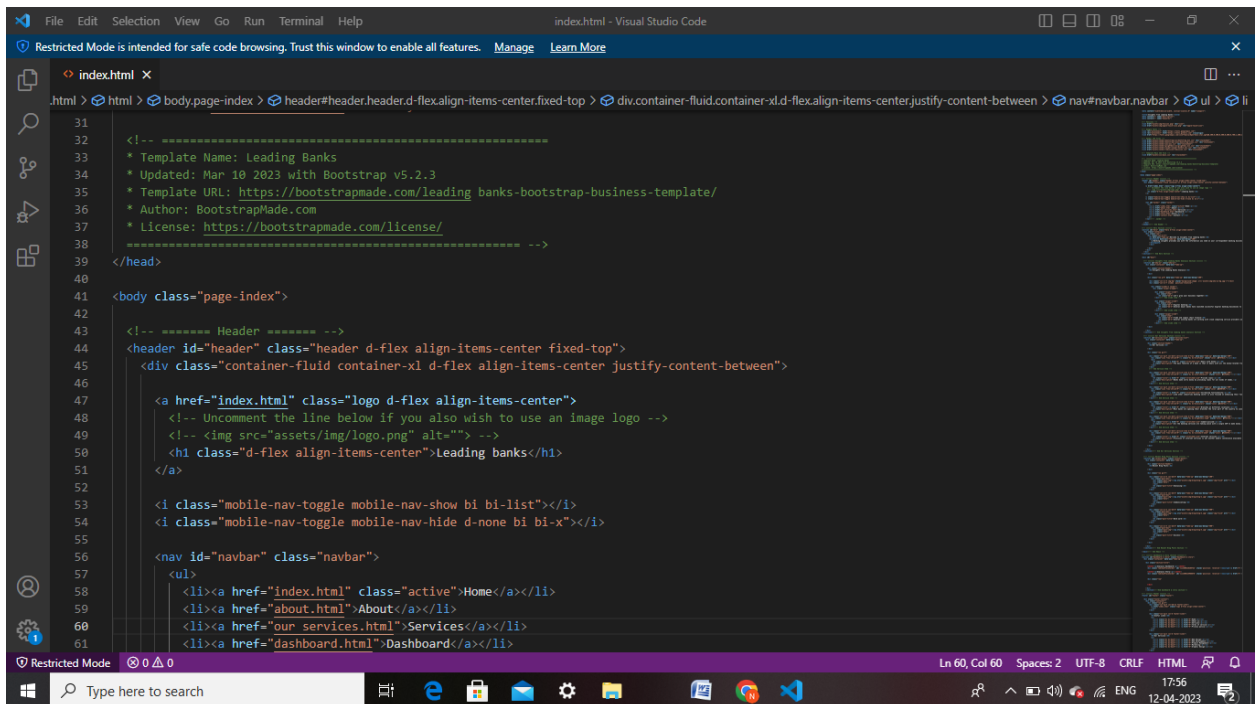
## **8. APPENDIX**

## A.Source code



This screenshot shows the Visual Studio Code editor with the 'index.html' file open. The editor is in 'Restricted Mode'. The code displayed is the head section of the HTML document, including the DOCTYPE declaration, language attribute, meta tags for charset, viewport, title, description, and keywords. It also includes links for favicons, Google Fonts (Montserrat), and various CSS files (Bootstrap, AOS, Glightbox, Swiper, and Remixicon).

```
1 <!DOCTYPE html>
2 <html lang="en">
3
4 <head>
5   <meta charset="utf-8">
6   <meta content="width=device-width, initial-scale=1.0" name="viewport">
7
8   <title>Insights from Leading Banks</title>
9   <meta content="" name="description">
10  <meta content="" name="keywords">
11
12  <!-- Favicons -->
13  <link href="assets/img/favicon.png" rel="icon">
14  <link href="assets/img/apple-touch-icon.png" rel="apple-touch-icon">
15
16  <!-- Google Fonts -->
17  <link rel="preconnect" href="https://fonts.googleapis.com">
18  <link rel="preconnect" href="https://fonts.gstatic.com" crossorigin>
19  <link href="https://fonts.googleapis.com/css2?family=Open+Sans:ital,wght@0,300;0,400;0,500;0,600;0,700;1,300;1,400;1,600;1,700&family=Montserrat" rel="stylesheet">
20
21  <!-- Vendor CSS Files -->
22  <link href="assets/vendor/bootstrap/css/bootstrap.min.css" rel="stylesheet">
23  <link href="assets/vendor/bootstrap-icons/bootstrap-icons.css" rel="stylesheet">
24  <link href="assets/vendor/aos/aos.css" rel="stylesheet">
25  <link href="assets/vendor/glightbox/css/glightbox.min.css" rel="stylesheet">
26  <link href="assets/vendor/swiper/swiper-bundle.min.css" rel="stylesheet">
27  <link href="assets/vendor/remixicon/remixicon.css" rel="stylesheet">
28
29  <!-- Template Main CSS File -->
30  <link href="assets/css/main.css" rel="stylesheet">
31
```



This screenshot shows the Visual Studio Code editor with the 'index.html' file open, displaying the body section. The code includes a header with a logo and a navigation bar with links to Home, About, Services, and Dashboard. The body class is 'page-index'.

```
31
32
33  <!-- ===== Header ===== -->
34  * Template Name: Leading Banks
35  * Updated: Mar 10 2023 with Bootstrap v5.2.3
36  * Template URL: https://bootstrapmade.com/leading-banks-bootstrap-business-template/
37  * Author: BootstrapMade.com
38  * License: https://bootstrapmade.com/license/
39  </head>
40
41  <body class="page-index">
42
43  <!-- ===== Header ===== -->
44  <header id="header" class="header d-flex align-items-center fixed-top">
45    <div class="container-fluid container-xl d-flex align-items-center justify-content-between">
46
47      <a href="index.html" class="logo d-flex align-items-center">
48        <!-- Uncomment the line below if you also wish to use an image logo -->
49        <!-- 
50        <h1 class="d-flex align-items-center">Leading banks</h1>
51      </a>
52
53      <i class="mobile-nav-toggle mobile-nav-show bi bi-list"></i>
54      <i class="mobile-nav-toggle mobile-nav-hide d-none bi bi-x"></i>
55
56      <nav id="navbar" class="navbar">
57        <ul>
58          <li><a href="index.html" class="active">Home</a></li>
59          <li><a href="about.html">About</a></li>
60          <li><a href="our-services.html">Services</a></li>
61          <li><a href="dashboard.html">Dashboard</a></li>
62        </ul>
63      </nav>
64    </div>
65  </header>
66
```

The screenshot shows the Visual Studio Code editor with a file named `index.html` open. The code is an HTML document with the following structure:

```

<!-- Navigation Bar -->
<nav>
  <ul>
    <li><a href="dashboard.html">Dashboard</a></li>
    <li><a href="story.html">Story</a></li>
    <li><a href="contact.html">Contact</a></li>
  </ul>
</nav><!-- .navbar -->

</div>
</header><!-- End Header -->

<!-- ===== Hero Section ===== -->
<section id="hero" class="hero d-flex align-items-center">
  <div class="container">
    <div class="row">
      <div class="col-xl-4">
        <h2 data-aos="fade-up">Welcome to Insights from leading banks</h2>
        <blockquote data-aos="fade-up" data-aos-delay="100">
          <p>Banking insights provides you with the information you need on your correspondent banking business.Our intermediate insights into
        </blockquote>
      </div>
    </div>
  </div>
</section><!-- End Hero Section -->

<main id="main">

  <!-- ===== Insights from Leading Banks Analysis Section ===== -->
  <section id="why-us" class="why-us">
    <div class="container" data-aos="fade-up">

```

The status bar at the bottom indicates the file is in "Restricted Mode" and shows the current position (Ln 90, Col 49) and encoding (UTF-8).



```
File Edit Selection View Go Run Terminal Help index.html - Visual Studio Code
Restricted Mode is intended for safe code browsing. Trust this window to enable all features. Manage Learn More

index.html X
C:\Users\ELCOT\Desktop> Nova > index.html > html > body.page-index > main#main > section#recent-posts.recent-posts > div.container > div.row.gy-5 > div.col-xl-3.col-md-6

184         <h4 class="title"><a href="#" class="stretched-link">Internet Services</a></h4>
185         <p class="description">Provision of internet services is yet another modern convenience available at all banking sector.</p>
186     </div>
187 </div><!-- End Service Item -->
188
189 </div>
190
191 </div>
192 </section><!-- End Our Services Section -->
193
194
195 <!-- ===== Recent Blog Posts Section ===== -->
196 <section id="recent-posts" class="recent-posts">
197     <div class="container" data-aos="fade-up">
198
199         <div class="section-header">
200             <h2>Recent Blog Posts</h2>
201         </div>
202
203         <div class="row gy-5">
204
205             <div class="col-xl-3 col-md-6" data-aos="fade-up" data-aos-delay="100">
206                 <div class="post-box">
207                     <div class="post-img"></div>
208                     <div class="meta">
209                         <h3 class="post-title">Analysing</h3>
210                     </div>
211                 </div>
212             </div>
213
214         </div>
215     </div>
216 </section><!-- End Recent Blog Posts Section -->
```

```
File Edit Selection View Go Run Terminal Help index.html - Visual Studio Code
Restricted Mode is intended for safe code browsing. Trust this window to enable all features. Manage Learn More

index.html X
C:\Users\ELCOT\Desktop> Nova > index.html > html > body.page-index > main#main > section#recent-posts.recent-posts > div.container

215     <div class="col-xl-3 col-md-6" data-aos="fade-up" data-aos-delay="200">
216         <div class="post-box">
217             <div class="post-img"></div>
218             <div class="meta">
219                 <h3 class="post-title">Communicating</h3>
220             </div>
221         </div>
222     </div>
223
224     <div class="col-xl-3 col-md-6" data-aos="fade-up" data-aos-delay="300">
225         <div class="post-box">
226             <div class="post-img"></div>
227             <div class="meta">
228                 <h3 class="post-title">Hard work</h3>
229             </div>
230         </div>
231     </div>
232
233     <div class="col-xl-3 col-md-6" data-aos="fade-up" data-aos-delay="400">
234         <div class="post-box">
235             <div class="post-img"></div>
236             <div class="meta">
237                 <h3 class="post-title">Success</h3>
238             </div>
239         </div>
240     </div>
241 </div>
242 </div>
243
244 </section><!-- End Recent Blog Posts Section -->
245
```



```
File Edit Selection View Go Run Terminal Help index.html - Visual Studio Code
Restricted Mode is intended for safe code browsing. Trust this window to enable all features. Manage Learn More

index.html X
C:\Users\ELCOT\Desktop> Nova > index.html > html > body.page-index > main#main > section#recent-posts.recent-posts > div.container
244 </div>
245 </section><!-- End Recent Blog Posts Section -->
246
247 </main><!-- End #main -->
248
249 <!-- ===== dashboard & story section =====>
250 <section id="dashboard & story" class="dashboard & story">
251 <div class="container" data-aos="fade-up">
252
253 <div class="section-title">
254
255 <center><p>Analysis Dashboard</p></center>
256 <div class="tableauPlaceholder" id="viz1680126285722" style="position: relative"><noscript><a href="#"><img alt="Financial analysis of ba
257
258 <center><p>Analysis Story</p></center>
259 <div class="tableauPlaceholder" id="viz1680125986678" style="position: relative"><noscript><a href="#">
263
264
265 </div>
266
267 </div>
268 </section><!--End dashboard & story section-->
269
270 <!-- ===== Footer ===== -->
271 <footer id="footer" class="footer">
272
273 <div class="footer-content">
274 <div class="container">
```

```
File Edit Selection View Go Run Terminal Help index.html - Visual Studio Code
Restricted Mode is intended for safe code browsing. Trust this window to enable all features. Manage Learn More

index.html X
C:\Users\ELCOT\Desktop> Nova > index.html > html > body.page-index > footer#footer.footer > div.footer-content
274 <div class="container">
275 <div class="row gy-4">
276 <div class="col-lg-5 col-md-12 footer-info">
277 <a href="index.html" class="logo d-flex align-items-center">
278 </div>
279
280
281 <div class="col-lg-2 col-6 footer-links">
282 <h4>Useful Links</h4>
283 <ul>
284 <li><i class="bi bi-dash"></i> <a href="#">Home</a></li>
285 <li><i class="bi bi-dash"></i> <a href="#">About us</a></li>
286 <li><i class="bi bi-dash"></i> <a href="#">Services</a></li>
287 <li><i class="bi bi-dash"></i> <a href="#">Terms of service</a></li>
288 <li><i class="bi bi-dash"></i> <a href="#">Privacy policy</a></li>
289 </ul>
290 </div>
291
292 <div class="col-lg-2 col-6 footer-links">
293 <h4>Our Services</h4>
294 <ul>
295 <li><i class="bi bi-dash"></i> <a href="#">Web Design</a></li>
296 <li><i class="bi bi-dash"></i> <a href="#">Web Development</a></li>
297 <li><i class="bi bi-dash"></i> <a href="#">Product Management</a></li>
298 <li><i class="bi bi-dash"></i> <a href="#">Marketing</a></li>
299 <li><i class="bi bi-dash"></i> <a href="#">Graphic Design</a></li>
300 </ul>
301 </div>
302
303 <p>
304
```

```
305 </div>
306
307 </div>
308 </div>
309 </div>
310
311 <div class="footer-legal">
312 <div class="container">
313 <div class="copyright">
314 &copy; Copyright <strong><span>Insights from leading banks</span></strong>. All Rights Reserved
315 </div>
316 <div class="credits">
317 <!-- All the links in the footer should remain intact. -->
318 <!-- You can delete the links only if you purchased the pro version. -->
319 <!-- Licensing information: https://bootstrapmade.com/license/ -->
320 <!-- Purchase the pro version with working PHP/AJAX contact form: https://bootstrapmade.com/nova-bootstrap-business-template/ -->
321 Designed by <a href="https://bootstrapmade.com/">BootstrapMade</a>
322 </div>
323 </div>
324 </div>
325 </footer><!-- End Footer --><!-- End Footer -->
326
327 <a href="#" class="scroll-top d-flex align-items-center justify-content-center"><i class="bi bi-arrow-up-short"></i></a>
328
329 <div id="preload"></div>
330
331 <!-- Vendor JS Files -->
332 <script src="assets/vendor/bootstrap/js/bootstrap.bundle.min.js"></script>
333 <script src="assets/vendor/aos/aos.js"></script>
334 <script src="assets/vendor/glightbox/js/glightbox.min.js"></script>
335 <script src="assets/vendor/swiper/swiper-bundle.min.js"></script>
```

```
315 </div>
316 <div class="credits">
317 <!-- All the links in the footer should remain intact. -->
318 <!-- You can delete the links only if you purchased the pro version. -->
319 <!-- Licensing information: https://bootstrapmade.com/license/ -->
320 <!-- Purchase the pro version with working PHP/AJAX contact form: https://bootstrapmade.com/nova-bootstrap-business-template/ -->
321 Designed by <a href="https://bootstrapmade.com/">BootstrapMade</a>
322 </div>
323 </div>
324 </div>
325 </footer><!-- End Footer --><!-- End Footer -->
326
327 <a href="#" class="scroll-top d-flex align-items-center justify-content-center"><i class="bi bi-arrow-up-short"></i></a>
328
329 <div id="preload"></div>
330
331 <!-- Vendor JS Files -->
332 <script src="assets/vendor/bootstrap/js/bootstrap.bundle.min.js"></script>
333 <script src="assets/vendor/aos/aos.js"></script>
334 <script src="assets/vendor/glightbox/js/glightbox.min.js"></script>
335 <script src="assets/vendor/swiper/swiper-bundle.min.js"></script>
336 <script src="assets/vendor/isotope-layout/isotope.pkgd.min.js"></script>
337 <script src="assets/vendor/php-email-form/validate.js"></script>
338
339 <!-- Template Main JS File -->
340 <script src="assets/js/main.js"></script>
341
342 </body>
343
344 </html>
```

Thank You