

Please follow the steps given below to setup AWS account. You are requested to carry credit cards for setting up an AWS (Amazon Web Service) account. It is important to note that you need not be concerned as we will be using a free AWS account, and there will be no charges incurred.

Visit <https://aws.amazon.com/free/>



### Explore Free Tier products with a new AWS account.

To learn more, visit [aws.amazon.com/free](https://aws.amazon.com/free/).



## Sign up for AWS

### Root user email address

Used for account recovery and some administrative functions



### AWS account name

Choose a name for your account. You can change this name in your account settings after you sign up.



Verify email address



OR

Sign in to an existing AWS account



## Explore Free Tier products with a new AWS account.

To learn more, visit [aws.amazon.com/free](https://aws.amazon.com/free).



## Sign up for AWS

### Create your password

✔ It's you! Your email address has been successfully verified. ✕

Your password provides you with sign in access to AWS, so it's important we get it right.

Root user password



Confirm root user password



**Continue (step 1 of 5)**

OR

[Sign in to an existing AWS account](#)



## Free Tier offers

All AWS accounts can explore 3 different types of free offers, depending on the product used.



**Always free**  
Never expires



**12 months free**  
Start from initial sign-up date



**Trials**  
Start from service activation date

## Sign up for AWS

### Contact Information

How do you plan to use AWS?

- ☐ Business - for your work, school, or organization
- ☐ Personal - for your own projects

Who should we contact about this account?

Full Name

Phone Number

 +1

Country or Region

Address

*Apartment, suite, unit, building, floor, etc.*

City

State, Province, or Region


Postal Code

☐ I have read and agree to the terms of the [AWS Customer Agreement](#).

**Continue (step 2 of 5)**



### Secure verification

 We will not charge you for usage below AWS Free Tier limits. We may temporarily hold up to \$1 USD (or an equivalent amount in local currency) as a pending transaction for 3-5 days to verify your identity.



## Sign up for AWS

### Billing Information

Credit or Debit card number



AWS accepts all major credit and debit cards. To learn more about payment options, review our [FAQ](#)

Expiration date



Cardholder's name



Billing address

☒ Use my contact address



☐ Use a new address

**Verify and Continue (step 3 of 5)**

You might be redirected to your bank's website to authorize the verification charge.




## Sign up for AWS

### Confirm your identity

Before you can use your AWS account, you must verify your phone number. When you continue, the AWS automated system will contact you with a verification code.

How should we send you the verification code?

- ☒ Text message (SMS) 
- ☐ Voice call

Country or region code

United States (+1)  

Mobile phone number



Security check

Type the characters as shown above





**Send SMS (step 4 of 5)**




# Sign up for AWS


## Select a support plan

Choose a support plan for your business or personal account. [Compare plans and pricing examples](#)  
 You can change your plan anytime in the AWS Management Console.


 **Basic support - Free**


- Recommended for new users just getting started with AWS
- 24x7 self-service access to AWS resources
- For account and billing issues only
- Access to Personal Health Dashboard & Trusted Advisor




 **Developer support - From \$29/month**

- Recommended for developers experimenting with AWS
- Email access to AWS Support during business hours
- 12 (business)-hour response times



 **Business support - From \$100/month**

- Recommended for running production workloads on AWS
- 24x7 tech support via email, phone, and chat
- 1-hour response times
- Full set of Trusted Advisor best-practice recommendations



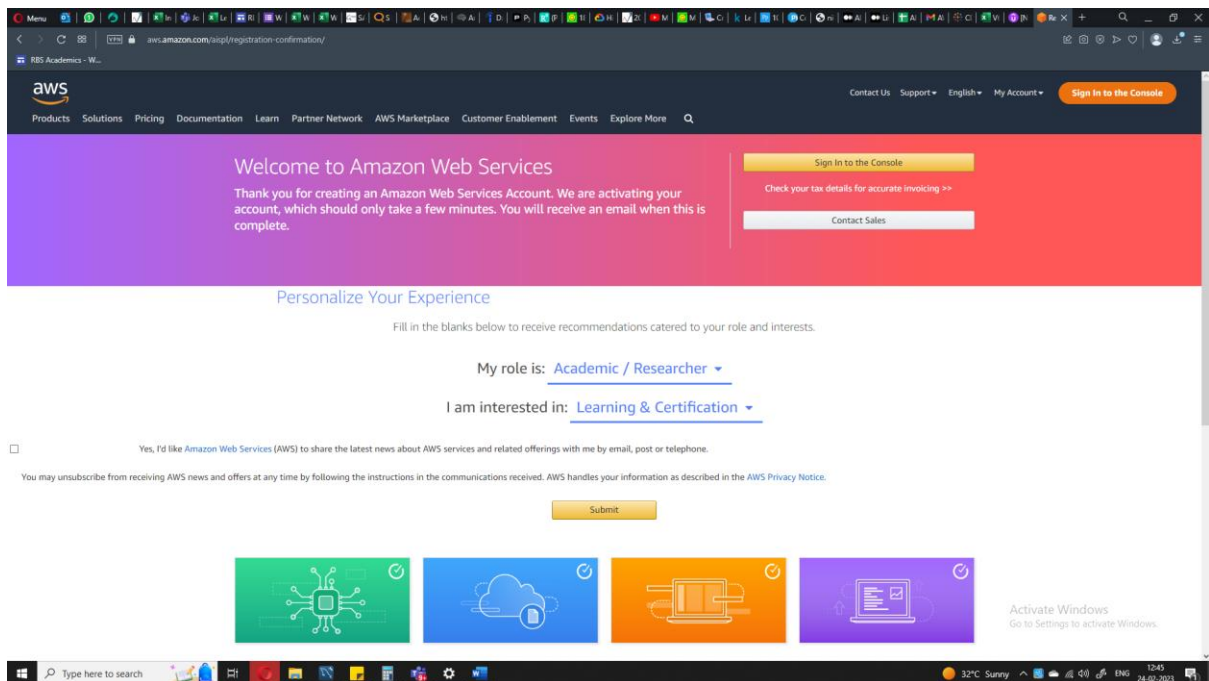



### Need Enterprise level support?

From \$15,000 a month you will receive 15-minute response times and concierge-style experience with an assigned Technical Account Manager. [Learn more](#) 

**Complete sign up**





Menu

sign-in.amazonaws.com/signin

FBS Academics - W...

aws

Sign In

☒ Root user  
Account owner that performs tasks requiring unrestricted access. [Learn more](#)

☐ IAM user  
User within an account that performs daily tasks. [Learn more](#)

Root user email address  
username@example.com

Next

By continuing, you agree to the AWS Customer Agreement or other agreement for AWS services, and the Privacy Notice. This site uses essential cookies. See our Cookie Notice for more information.

New to AWS?

Create a new AWS account

© 2023, Amazon Web Services, Inc. or its affiliates. All rights reserved.

English

ML Use Cases

Solve your most common business challenges with practical ML use cases

LEARN MORE

Activate Windows  
Go to Settings to activate Windows.

Type here to search

32°C Sunny

12:46  
24-02-2023

sign-in.amazonaws.com/signin

The Vault - Tab

Building Real-World...

Email - Nilay Karade...

Work Schedule Model

Dashboard - Pocket...

aws

Root user sign in

Email: nkarade@gmail.com

Password [Forgot password?](#)

Sign in

[Sign in to a different account](#)

[Create a new AWS account](#)

© 2023, Amazon Web Services, Inc. or its affiliates. All rights reserved.

English

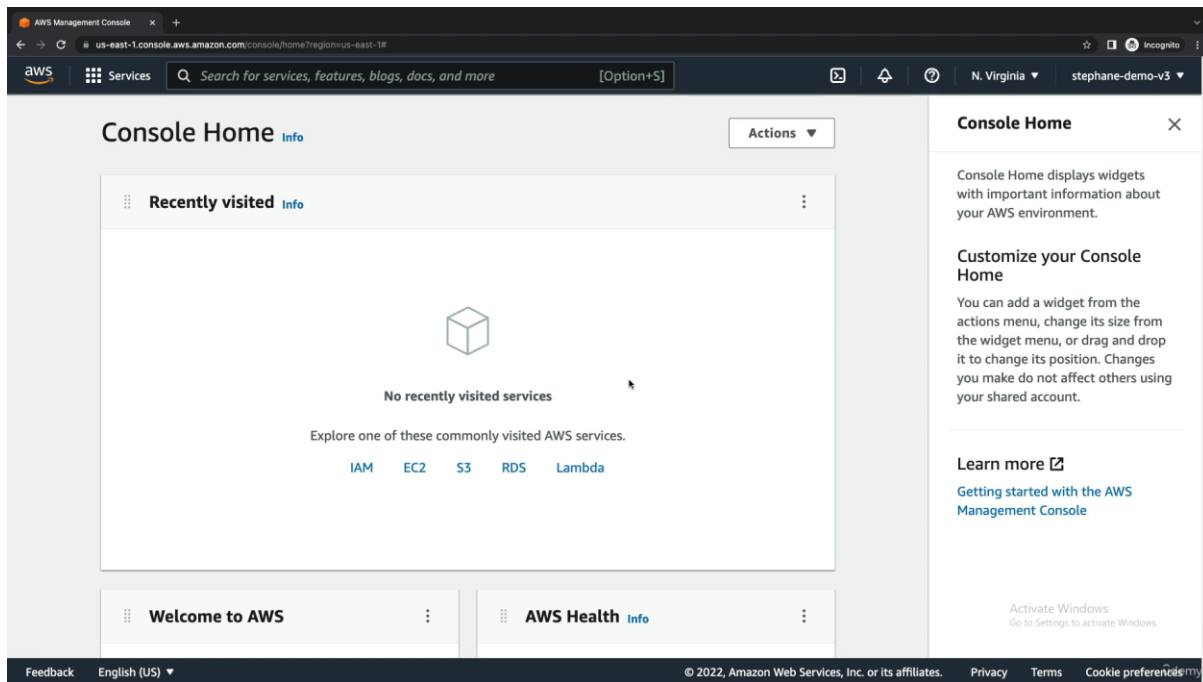
MACHINE LEARNING

Customize Amazon CodeWhisperer

Generate code recommendations based on your internal codebases.

Learn more





Congratulations, your aws free tire account has been successfully setup.

For your next login, visit <https://aws.amazon.com>

