

LapTrack :A CRM Solution for Laptop Rentals

Project Overview

To develop a robust **Customer Relationship Management (CRM)** application specifically designed for businesses offering laptop rental services. The application will streamline operations, improve customer service, and enhance the management of rental processes.

Purpose of the CRM Application for Laptop Rentals

The primary purpose of developing a CRM application for laptop rentals is to streamline and optimise the rental process while enhancing the customer experience. This application is tailored to address the specific needs of laptop rental businesses by providing centralised tools for customer management, inventory tracking, and operational efficiency. Some of the key purposes of this application are provided below:

Efficient Rental Management: Automates the rental process by streamlining booking, invoicing, and tracking, reducing manual errors and saving time on routine tasks.

Enhanced Customer Experience: Provides personalised support and easy access to laptop availability, specifications, and reservations, ensuring a smooth and user-friendly experience.

Data-Driven Decision Making: Generates reports and analyses trends to optimise rentals, improve inventory management, and tailor services to customer preferences.

Operational Transparency: Ensures clear access controls, maintains detailed transaction records, and promotes accountability across all operations.

Increased Revenue Potential: Enhances revenue through dynamic pricing, upselling, promotions, and customer retention strategies like loyalty programs.

Key Features

1. Customer Management

This feature enables the storage and management of detailed customer information, including contact details, rental history, and preferences. It ensures businesses can offer personalised services and maintain better relationships with customers.

2. Laptop Inventory Management:

This feature tracks the status, availability, and condition of each laptop in the inventory. It includes specifications, rental rates, and maintenance history, helping businesses manage their stock efficiently and prevent overbooking.

3. Order and Rental Management:

Simplifies the entire rental process, from booking a laptop to generating rental agreements and invoices. The system automatically updates the inventory and sends reminders for overdue rentals, ensuring smooth operations.

4. Reporting and Analytics:

Provides the ability to generate reports and analyse rental trends, revenue, and inventory usage. This feature helps businesses identify patterns, make informed decisions, and optimise operations to boost profitability.

5. Communication Tools:

Automates communication with customers through email and SMS notifications for booking confirmations, rental reminders, and promotional offers. This feature enhances customer engagement and ensures timely updates.

Objectives

The objective of this project is to create a comprehensive CRM application specifically designed for businesses that offer laptop rental services. The goal is to streamline and automate the rental process, improve customer relationship management and increase the efficiency for the organisation.

Automating Rental Processes: Simplifying and automating booking, invoicing, inventory management, and rental tracking to reduce manual work and errors.

Enhancing Customer Experience: Providing personalised services and easy access to rental information, improving customer satisfaction and retention.

Improving Revenue and Business Insights: Leveraging reporting tools and analytics to optimise pricing, identify trends, and make data-driven decisions that increase profitability.

Effective Communication: Integrate automated communication tools to send timely email and SMS notifications for booking confirmations, rental reminders, and promotions, ensuring continuous customer engagement and enhancing communication between the business and its customers.

Benefits of this Application

Time and Cost Savings

Automating repetitive tasks such as order management, inventory updates, and payment processing helps businesses save time and reduce operational costs. This leads to better resource allocation and optimised workflows.

Seamless Customer Management

The CRM system centralised customer data, allowing businesses to track rental history, preferences, and interactions. This enables more targeted marketing, better customer support, and personalised offers that enhance customer loyalty.

Enhanced Reporting and Analytics

The ability to generate detailed reports on rental usage, customer trends, and financial performance helps businesses identify areas for improvement, optimise pricing strategies, and make more informed decisions about inventory and promotions.

Reduced Risk of Errors

By minimising manual input, the system reduces the chances of human error in tasks like invoicing, payment processing, and inventory tracking, which ensures greater accuracy in financial and operational data.

Example Workflow

Customer Registration & Booking:

Customers create an account, browse available laptops, select a model, and book the rental online.

Payment & Order Confirmation:

The customer confirms the rental, makes a secure payment, and receives an order confirmation and invoice.

Inventory Management & Assignment:

The system updates laptop availability, and staff assigns the rented laptop for delivery or pickup.

Rental Monitoring & Notifications:

Automated reminders are sent for rental period end, with options for extension or return.

Laptop Return & Feedback:

The customer returns the laptop, inventory is updated, and feedback is collected for improved service.

Summary

The CRM application for laptop rentals streamlines the rental process by enabling customers to easily browse, book, and pay for laptops online. It automates inventory management, updates availability, and notifies customers about rental periods. After the rental, the system handles laptop returns, updates inventory, and collects customer feedback to enhance service.

Salesforce Key Features and Concepts Utilised

1. **Customer Relationship Management (CRM):**
Centralised customer data, including contact information, purchase history, and interactions, to enhance service and build stronger relationships.
2. **Sales Cloud:**
Automates sales processes such as lead generation, opportunity management, and pipeline tracking, improving efficiency and conversion rates.
3. **Service Cloud:**
Provides tools for managing customer support, including case tracking, knowledge bases, and omnichannel communication.
4. **Marketing Cloud:**
Enables personalised marketing campaigns through email, social media, and analytics, ensuring targeted customer engagement.
5. **Einstein Analytics:**
Leverages AI-powered insights for predictive analytics, helping businesses make data-driven decisions and optimise performance.
6. **Custom Object and App Development:**
Supports the creation of custom objects and workflows tailored to unique business needs, ensuring flexibility and scalability.
7. **Process Automation:**
Automates repetitive tasks with tools like Process Builder, Flow, and Apex triggers, enhancing productivity and reducing errors.
8. **Reports and Dashboards:**
Provides real-time visualisations of data to monitor performance, track KPIs, and identify trends.
9. **Collaboration Tools (Chatter):**
Enhances team collaboration by allowing users to communicate, share files, and update project statuses within the platform.
10. **Integration Capabilities:**
Integrates seamlessly with third-party apps and systems, including ERP, payment gateways, and email services, ensuring a unified workflow.
11. **Role-Based Access Control:**
Manages user permissions and data visibility based on roles, ensuring security and compliance.
12. **Mobile App Accessibility:**
Offers a mobile-friendly interface, enabling users to access and manage CRM data on the go.
13. **AppExchange:**
Provides a marketplace for pre-built applications, plugins, and tools to extend functionality without custom development.

By utilising these features, Salesforce empowers businesses to optimise operations, enhance customer satisfaction, and drive growth.

Detailed Steps to Solution Design in Salesforce

1. Requirements Gathering and Analysis

Objective: Understand the business needs and challenges.

Identify key use cases, workflows, and pain points.

Document functional and non-functional requirements.

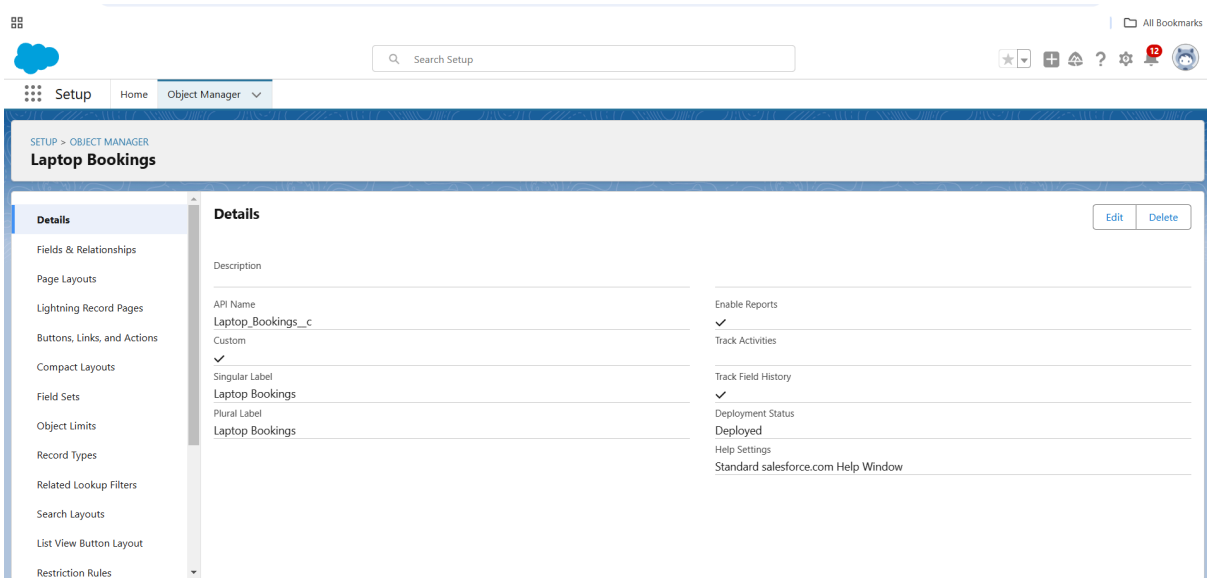
Prioritise requirements based on business impact and feasibility.

2. Design Data Model

Objective: Define how data will be stored, organised, and related.

Steps:

- Identify standard Salesforce objects to use (e.g., Total Laptops, consumer, Laptop Bookings, Billing Process).
- Create custom objects for specific business needs.
- Establish relationships between objects (e.g., master-detail, lookup).
- Define field-level details such as field types, picklists, and validation rules.



← → ↻ aotcom40-dev-ed.develop.lightning.force.com/lightning/setup/ObjectManager/01INS000001fPOH/Details/view ☆ 📖 ⓘ ⋮

36 | All Bookmarks

Setup Home Object Manager

SETUP > OBJECT MANAGER

consumer

Details

- Fields & Relationships
- Page Layouts
- Lightning Record Pages
- Buttons, Links, and Actions
- Compact Layouts
- Field Sets
- Object Limits
- Record Types
- Related Lookup Filters
- Search Layouts
- List View Button Layout
- Restriction Rules

Details

Edit Delete

Description

API Name
consumer__c

Custom
✓

Singular Label
consumer

Plural Label
consumer

Enable Reports
✓

Track Activities

Track Field History
✓

Deployment Status
Deployed

Help Settings
Standard salesforce.com Help Window

← → ↻ aotcom40-dev-ed.develop.lightning.force.com/lightning/setup/ObjectManager/01INS000001fOoz/Details/view ☆ 📖 ⓘ ⋮

Setup Home Object Manager

SETUP > OBJECT MANAGER

Total Laptops

Details

- Fields & Relationships
- Page Layouts
- Lightning Record Pages
- Buttons, Links, and Actions
- Compact Layouts
- Field Sets
- Object Limits
- Record Types
- Related Lookup Filters
- Search Layouts
- List View Button Layout
- Restriction Rules

Details

Edit Delete

Description

API Name
Total_Laptop__c

Custom
✓

Singular Label
Total Laptops

Plural Label
Total Laptops

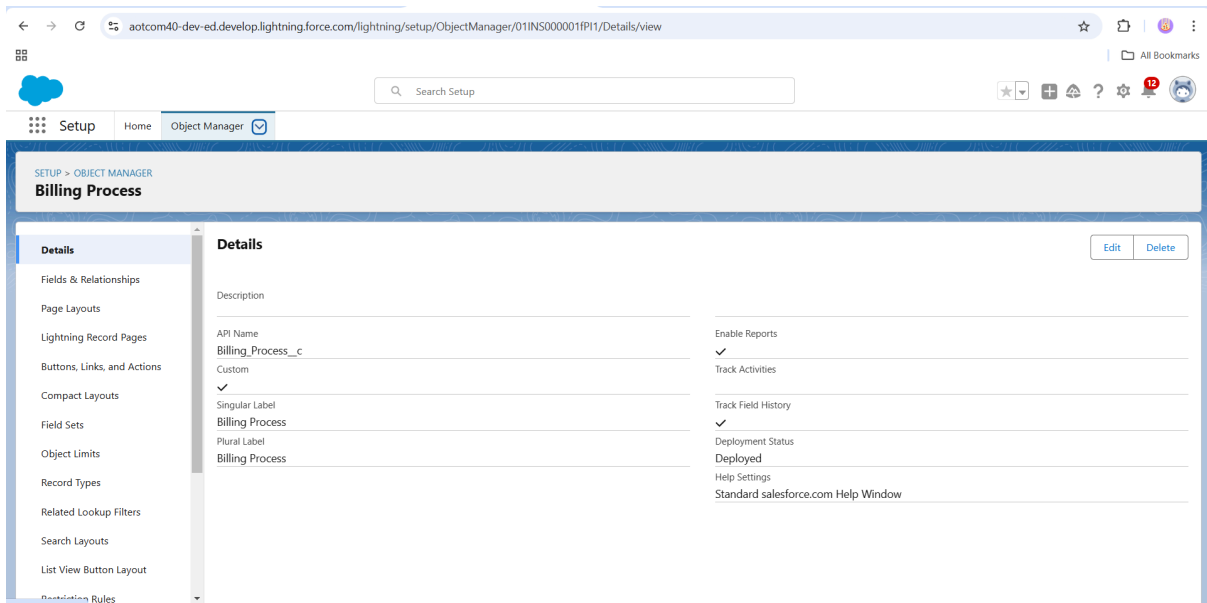
Enable Reports
✓

Track Activities

Track Field History
✓

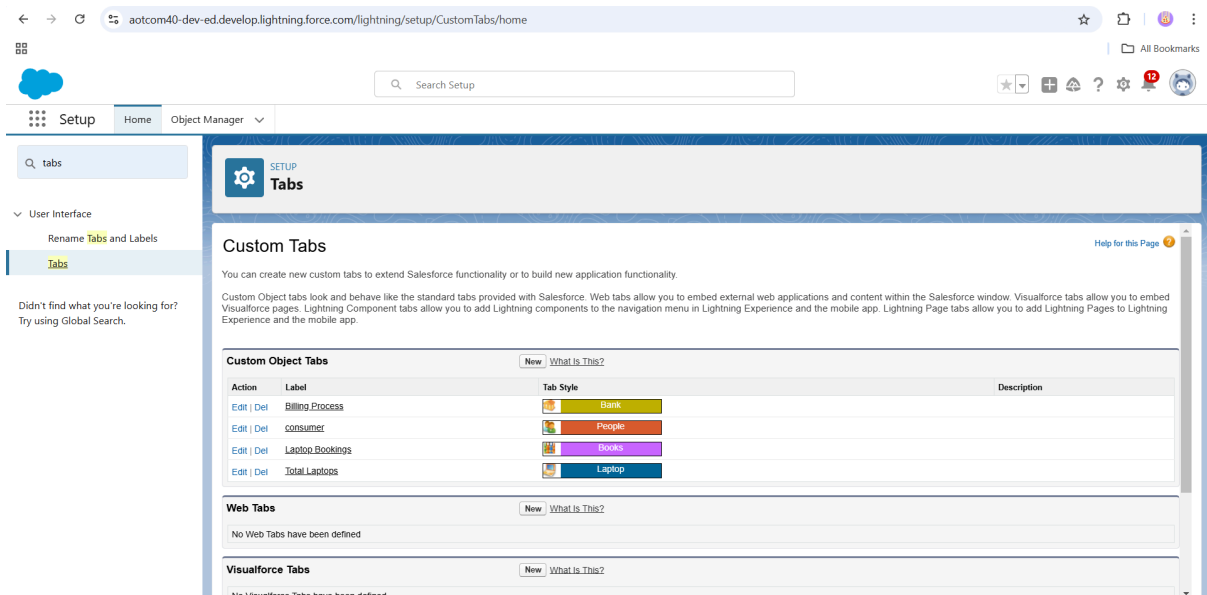
Deployment Status
Deployed

Help Settings
Standard salesforce.com Help Window



3. User Interface Design

Using tabs in a User Interface (UI) is a common design approach to organize and display information efficiently. Tabs allow users to navigate between different sections or functionalities without leaving the current page, ensuring a clean and user-friendly experience.



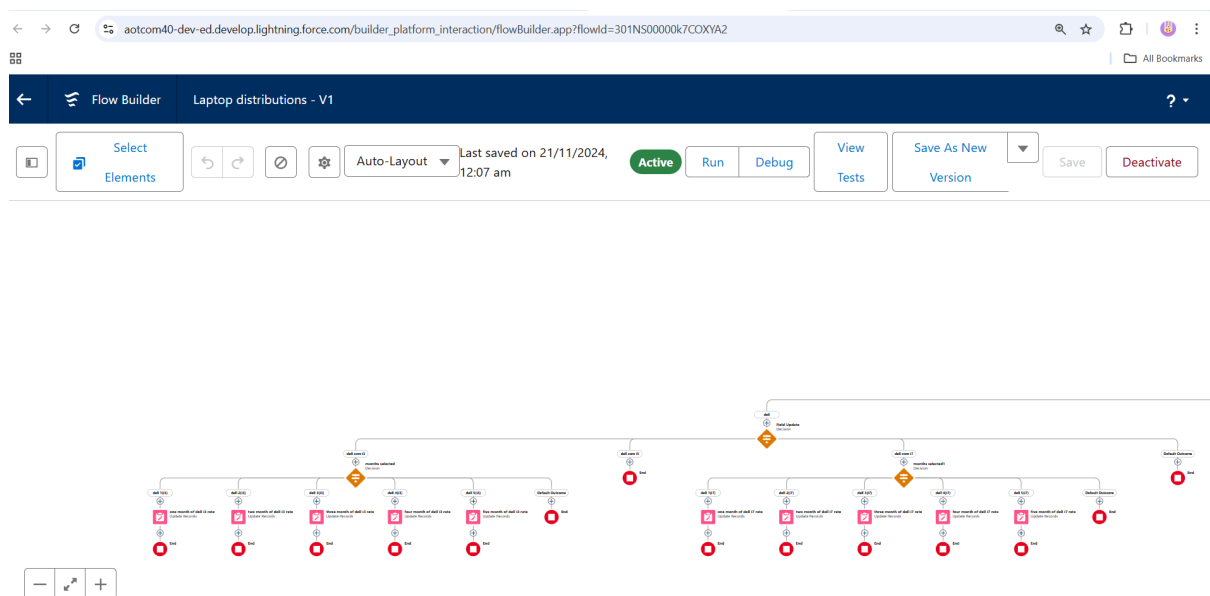
4.Flow Design

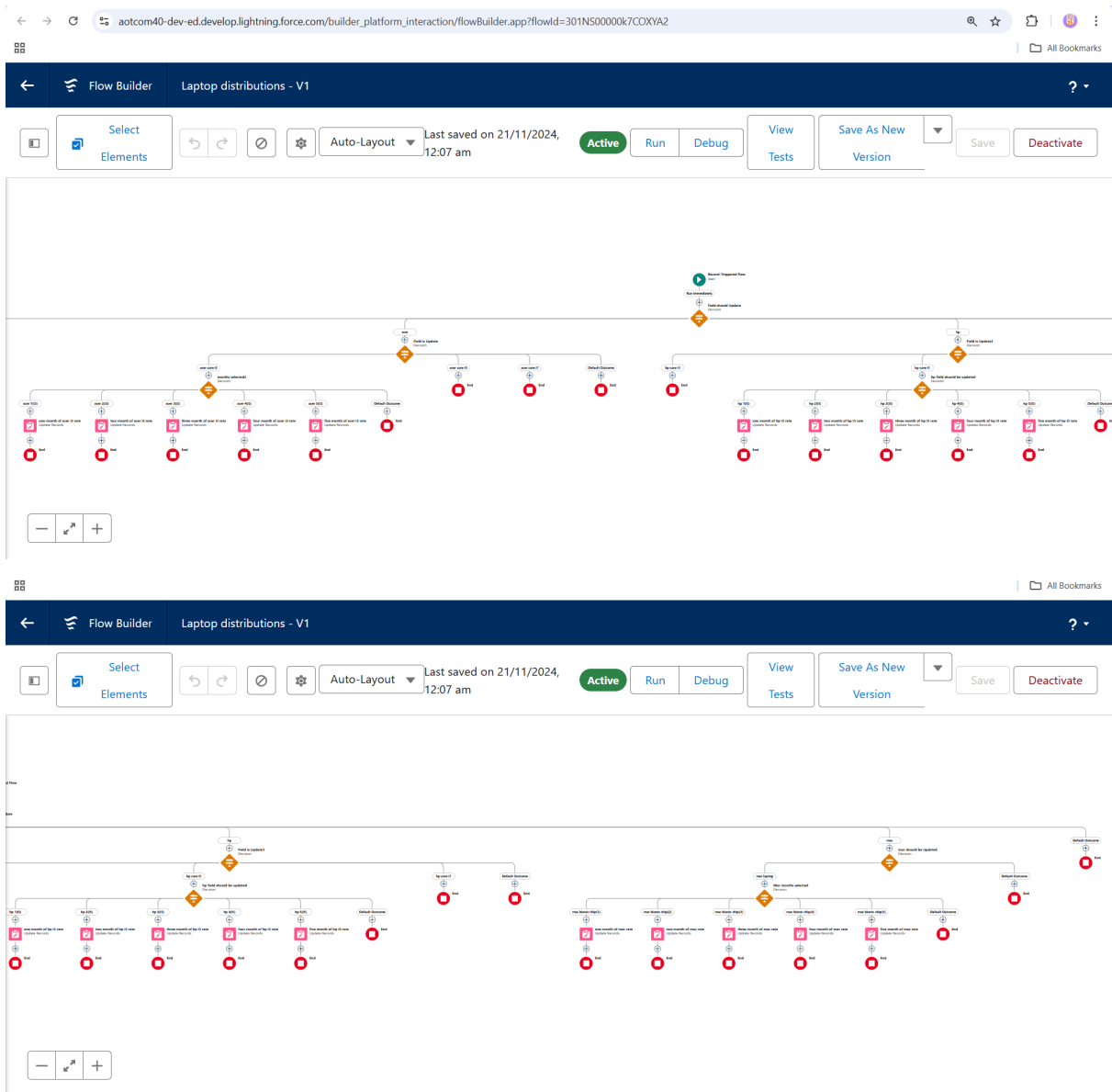
When designing a Flow in Salesforce, it's important to ensure it is efficient, scalable, and user-friendly.

Flow Builder Layout

1. **Start Element:**
Define the Flow trigger (e.g., button click, record change, or schedule).
2. **Decisions:**
Add conditional logic to branch the Flow based on criteria (e.g., laptop availability).
3. **Assignments:**
Set or update variables to store or calculate data dynamically.
4. **Loops:**
Iterate over collections of data
5. **Actions:**
Invoke external systems, send emails, or run custom Apex actions.
6. **Record Elements:**
Perform database operations like creating, reading, updating, or deleting records.

This structured approach ensures a logical and user-friendly Flow design.





5. Validation Rule For Phone Number Field in Customer Object

The validation rule checks if the phone number entered in the Consumer object follows the required format using regular expressions. It ensures that only valid phone numbers are stored, improving data consistency and user experience.

6. Reports and Dashboards

In Salesforce, **Reports** and **Dashboards** are essential tools for data analysis and visualisation. **Reports** allow users to display and organise data from Salesforce, with types including **Tabular**, **Summary**, **Matrix**, and **Joined Reports**. These reports can be customised using filters, grouping, summaries, and charts to provide meaningful insights. They help users track key business data such as customer activity, sales, and inventory, facilitating better decision-making.

LAPTOP RENTALS

Total Laptops ▼consumer ▼Laptop Bookings ▼Billing Process ▼Reports ▼Nilesh Kumar ▼X

REPORT ▼New Report ▼consumer with Laptop Bookings and Total LaptopsAdd ChartSave & RunSaveCloseRun

OutlineFilters 1Previewing a limited number of records. Run the report to see everything.

Fields

Update Preview Automatically

Filters

consumer: consumer_name ▼Laptop Bookings: Laptop Bookings ▼Total No Of Laptops: Total Laptops ▼Address ▼

1Ritikowner1Howrah

2Tanveer Kumarowner1Mahrail

3Nilesh Kumarowner2Patna

4Sumit Kumarowner2Patna

5Satyaowner2Patna

6Ram Kumarowner2Bindekhalpur

7Vinay Reddyowner2Adisaptagram

8Kevinowner3Bengaluru

9Janeowner3England

10Ravi Bhushanowner3Bihar

Dashboarddata analytics of laptops
total amount of data in dashboards
As of 21-Nov-2024, 5:51 pm Viewing as Nilesh Kumar

RefreshEditSubscribe ▼

Copy of New Report

consumer: consu ...	Laptop Bookings: Lapt...	Total No Of Laptops: ...	Ad...
Jane	owner	3	Engl and
Kevin	owner	3	Beng aluru
Nilesh Kumar	owner	2	Patn a
Ram Kumar	owner	2	Bind ekhal pur
Ravi Bhushan	owner	3	Bihar

View Report (Copy of New Report)

consumer: consumer	Laptop Bookings: Laptop	Total No Of Laptops: Total	Address: Address
Jane	owner	3	England
Kevin	owner	3	Bengaluru
Nilesh Kumar	owner	2	Patina
Ram Kumar	owner	2	Bindalpur
Ravi Bhushan	owner	3	Bihar

Conclusion

The **Laptop Rental CRM Application** is a centralised platform designed to streamline the laptop rental process for both customers and administrators. Built with Salesforce, it leverages core CRM features and automation tools to manage inventory, track rentals, enhance customer communication, and optimise operations.

The system enables users to perform key functions such as booking laptops, tracking rental durations, and generating reports. Administrators can efficiently handle inventory updates, approve requests, and send notifications. Customers benefit from a seamless booking experience, guided workflows, and timely reminders.

This project integrates user-friendly UI components like tab navigation and interactive forms, coupled with powerful backend automation using Flows, ensuring a smooth, error-free process. Additionally, it fosters effective communication through integrated email and notification tools.

The application ultimately aims to enhance customer satisfaction, improve operational efficiency, and provide real-time insights for better decision-making in laptop rental management.