



Credit Card Transaction Report

01-01-2023

24-12-2023



F

M

Revenue

55.32M

Total Interest

7.84M

Trans. Amount

44.52M

Trans. Count

655.7K

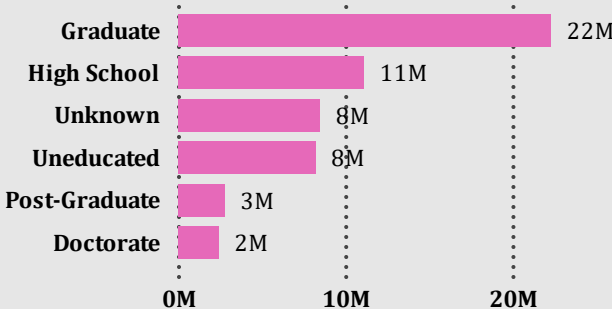
Q2

Q3

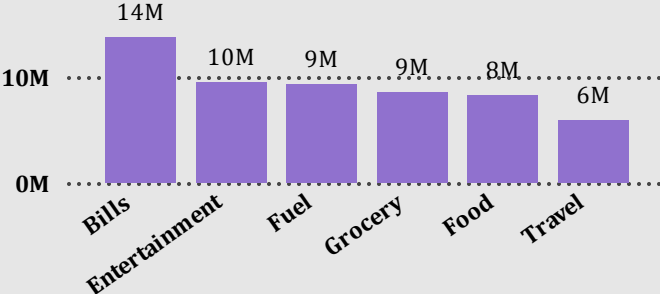
Q1

Q4

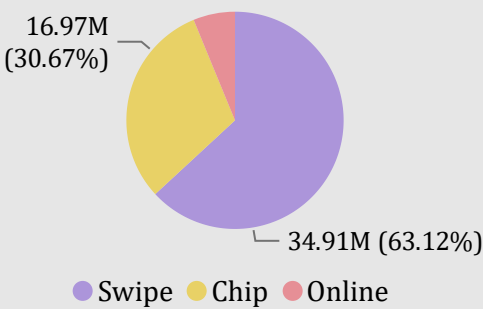
Revenue by Education



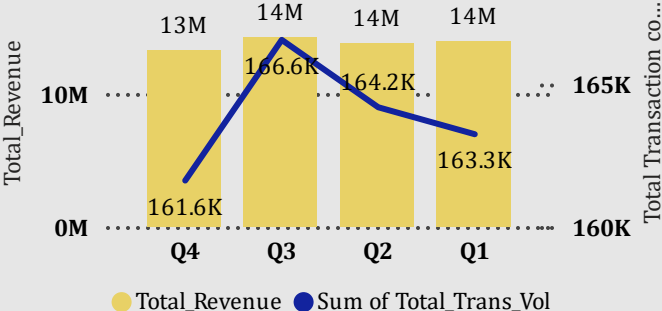
Revenue by Exp Type



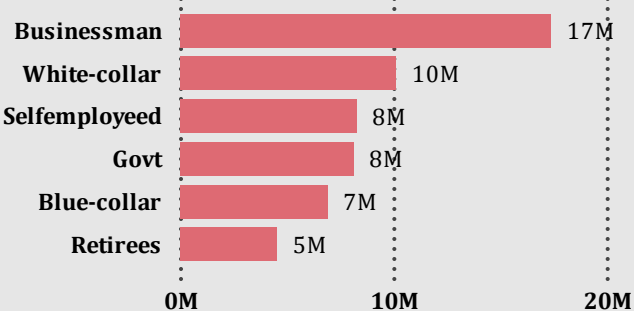
Revenue by Card Type



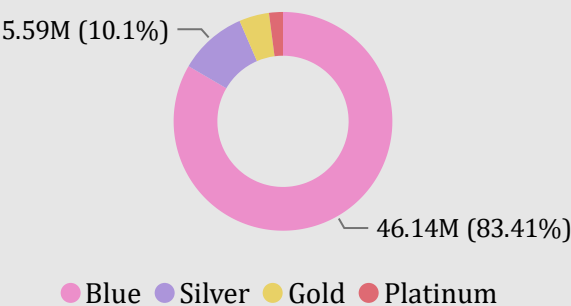
Revenue and Total Transaction Count



Revenue by Profession



Revenue by Card Type



Silver

Blue

Gold

Platinum

Medium

Low

Rich

Super Rich

High

Card_Category	Sum of Revenue	Sum of Interest_Earned	Sum of Total_Trans_Amt
Blue	4,61,39,397.74	64,95,887.74	36957875
Gold	24,54,072.16	3,73,784.16	2024078
Platinum	11,35,608.05	1,61,629.05	953314
Silver	55,86,222.28	8,12,881.28	4586746
Total	5,53,15,410.23	78,43,382.23	44522013

Credit Card Customer Information



01-01-2023



24-12-2023



Revenue
55.32M

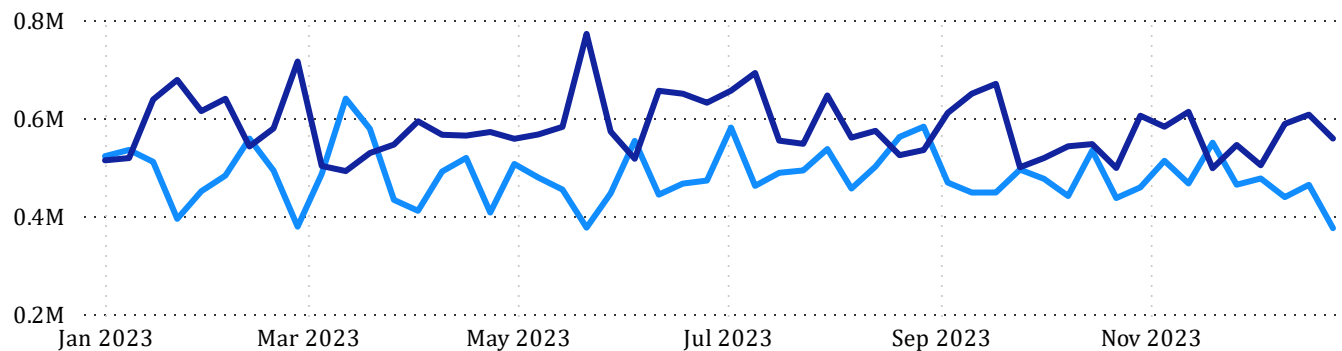
Trans. Amount
575.91M

Total Interest
7.84M

Trans. Count
3.19

Revenue by Gender

F M



F

M

Q2

Q3

Q1

Q4

Silver

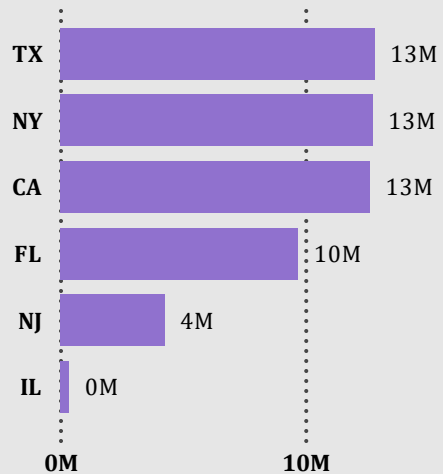
Blue

Gold

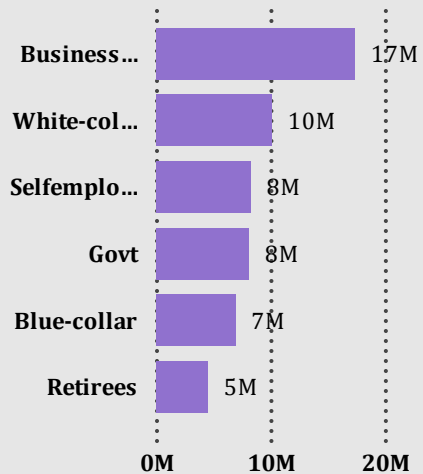
Platinum

Card_Category	Sum of Revenue	Sum of Interest_Earned	Sum of Total_Trans_Amt
Blue	4,61,39,397.74	64,95,887.74	36957875
Gold	24,54,072.16	3,73,784.16	2024078
Platinum	11,35,608.05	1,61,629.05	953314
Silver	55,86,332.28	8,12,081.28	4586746
Total	5,53,15,410.23	78,43,382.23	44522013

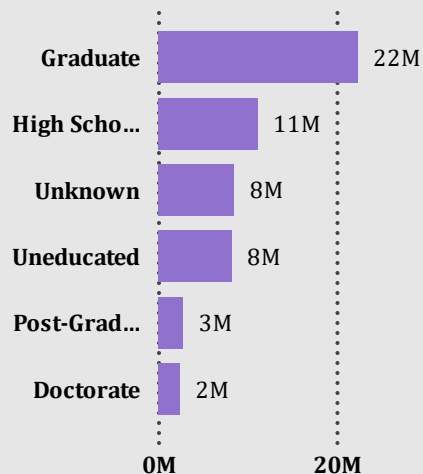
Revenue by State (Top 6)



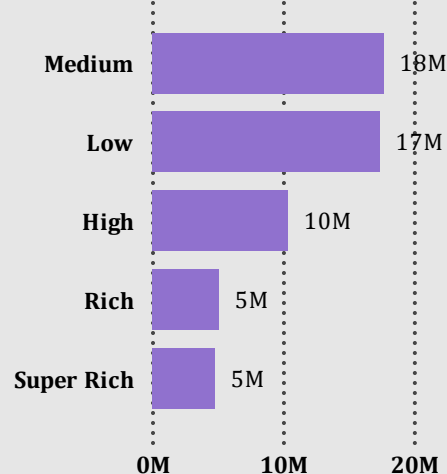
Revenue by Profession



Revenue by Education



Revenue by Income



Revenue by Age Group

