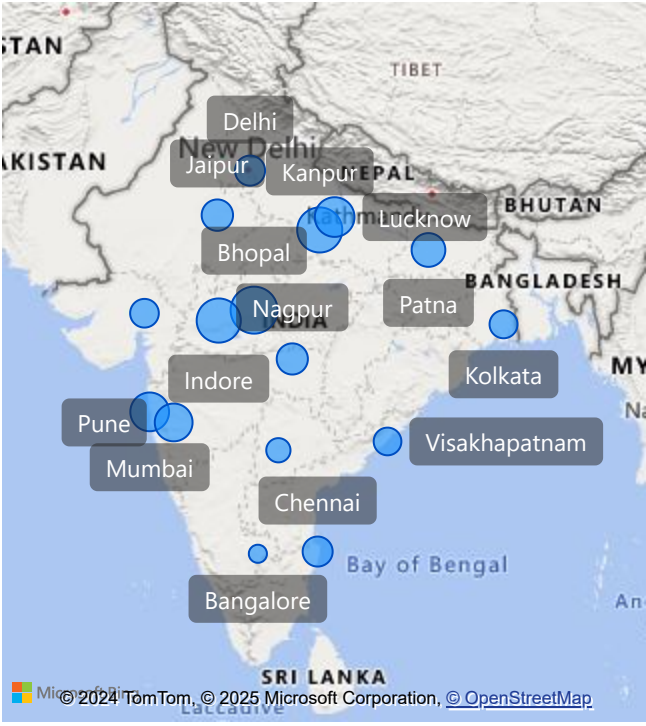


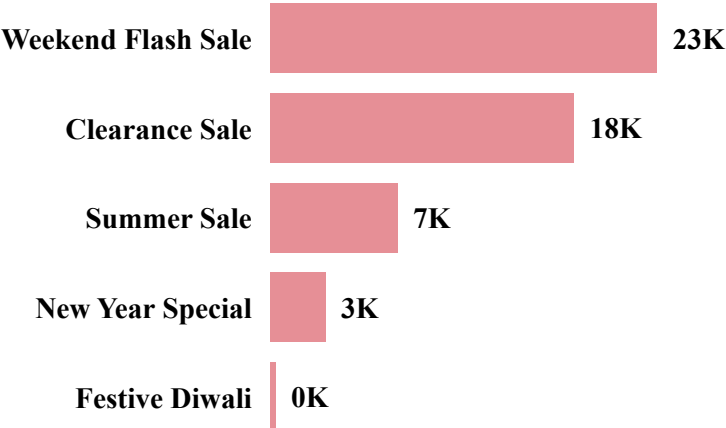
Sales by City



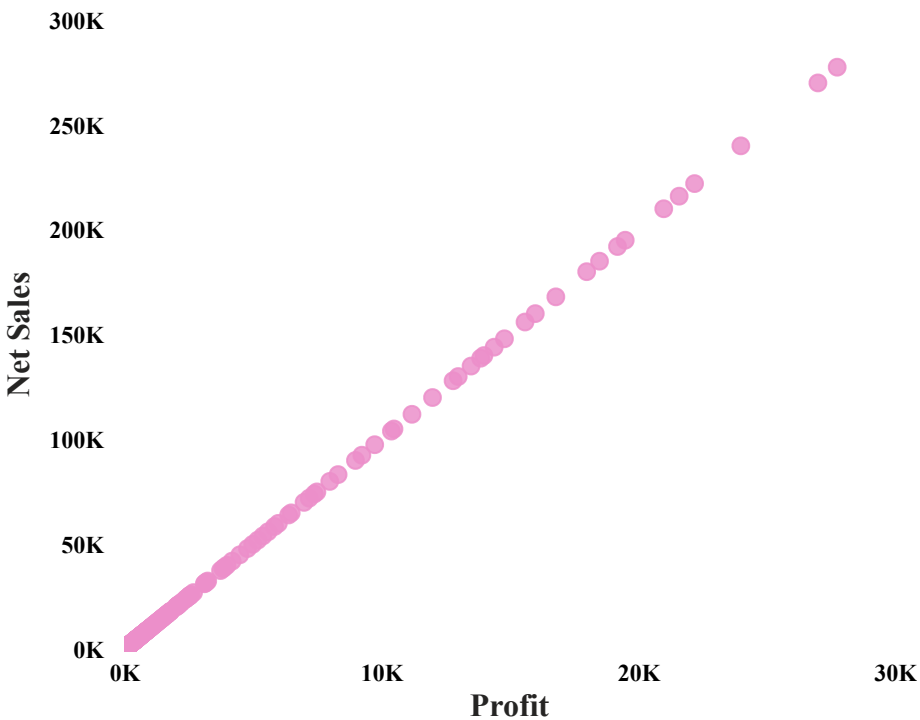
3510

Number of Orders

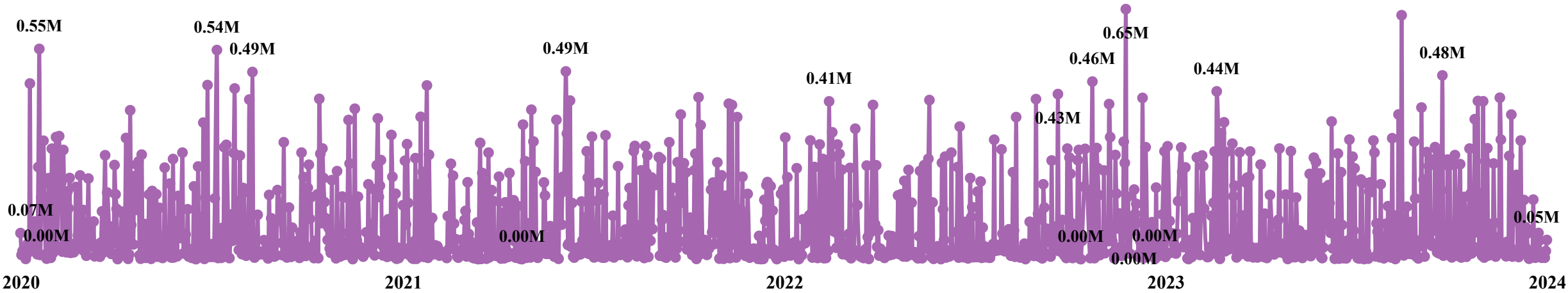
Average Discount by Promotion Categories



Profit V/s Net Sales



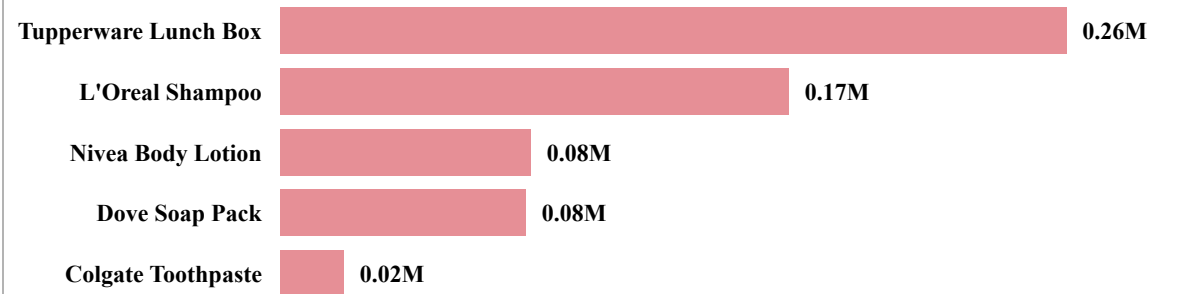
Sales Trends by Period



Top 5 Products by Sales



Bottom 5 Products by Sales



Top 5 Products by Quantity



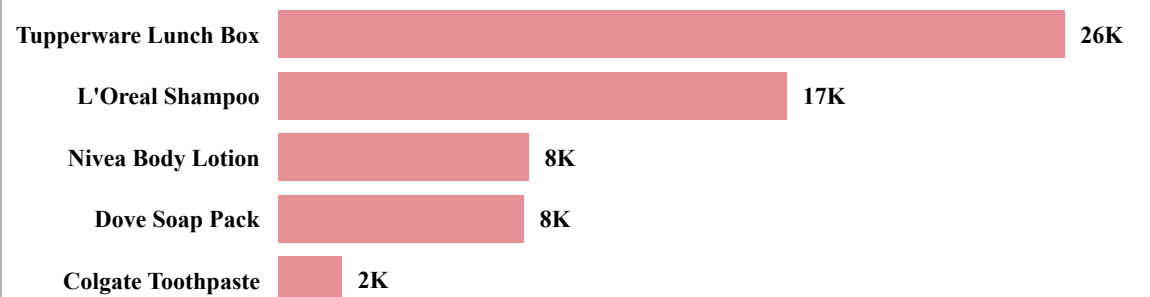
Bottom 5 Products by Quantity



Top 5 Products by Profit



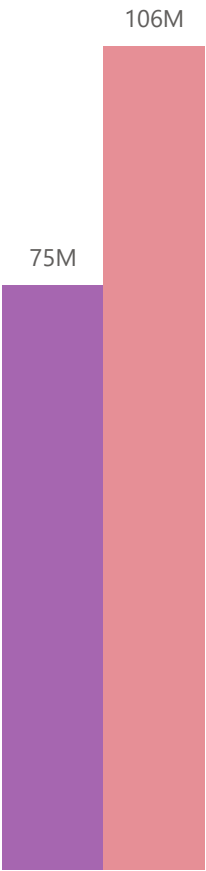
Bottom 5 Products by Profit






Total Sales

Sales 1 Sales 2



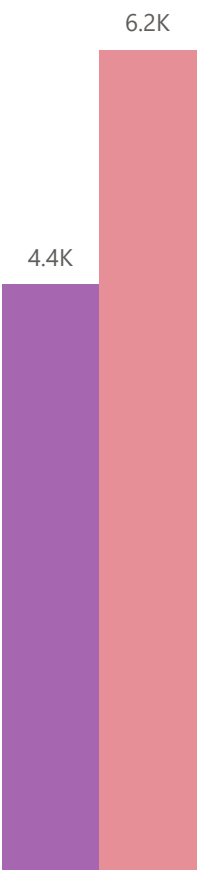
Total Profit





Profit 1 Profit 2



Total Quantity Sold

Quantity 1 Quantity 2





Date

▼

All▼

Customer Name

▼

All▼

Product Name

▼

All▼

Promotion Name

▼

All▼

CustomerID	OrderID	Product ID	PromotionID	Date (dd/mm/yyyy)	Discount	Discount Percentage	Net Sales	Price Per Unit	Profit	Total Sales▲	Units Sold
1	2112	P029	0	09 June 2022	0.00	0	99.00	99	9.90	99	1
11	2465	P029	0	09 August 2023	0.00	0	99.00	99	9.90	99	1
12	2230	P029	0	14 March 2021	0.00	0	99.00	99	9.90	99	1
14	673	P029	0	05 March 2020	0.00	0	99.00	99	9.90	99	1
14	547	P029	0	13 January 2022	0.00	0	99.00	99	9.90	99	1
14	589	P029	0	28 March 2022	0.00	0	99.00	99	9.90	99	1
15	2896	P029	0	07 July 2020	0.00	0	99.00	99	9.90	99	1
16	2238	P029	0	19 August 2022	0.00	0	99.00	99	9.90	99	1
17	2212	P029	0	08 March 2020	0.00	0	99.00	99	9.90	99	1
17	2991	P029	PR001	25 April 2021	19.80	20	79.20	99	7.92	99	1
18	3442	P029	0	02 March 2021	0.00	0	99.00	99	9.90	99	1
18	2966	P029	0	12 June 2021	0.00	0	99.00	99	9.90	99	1
2	1423	P029	PR005	21 December 2023	69.30	70	29.70	99	2.97	99	1
21	3494	P029	0	12 October 2021	0.00	0	99.00	99	9.90	99	1
21	3244	P029	0	05 December 2023	0.00	0	99.00	99	9.90	99	1
22	1167	P029	0	29 November 2023	0.00	0	99.00	99	9.90	99	1
24	858	P029	0	13 March 2023	0.00	0	99.00	99	9.90	99	1
28	149	P029	0	05 September 2021	0.00	0	99.00	99	9.90	99	1
28	415	P029	PR001	26 April 2023	19.80	20	79.20	99	7.92	99	1
29	1908	P029	0	11 December 2021	0.00	0	99.00	99	9.90	99	1