

# Credit Card Transaction Report

Revenue

55M

Total Intrest

7.8M

Amount

45M

Count

656K

Card_Category	Sum of Revenue	Sum of Total_Trans_Amt	Sum of Interest_Earned
---------------	----------------	------------------------	------------------------

Blue	46139398	36957875	6495888
------	----------	----------	---------

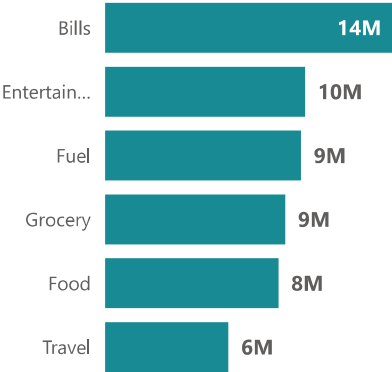
Gold	2454072	2024078	373784
------	---------	---------	--------

Platinum	1135608	953314	161629
----------	---------	--------	--------

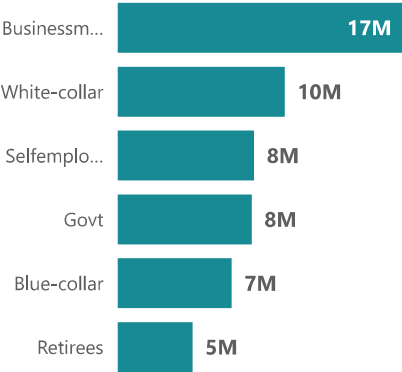
Silver	5586332	4586746	812081
--------	---------	---------	--------

Total	55315410	44522013	7843382
-------	----------	----------	---------

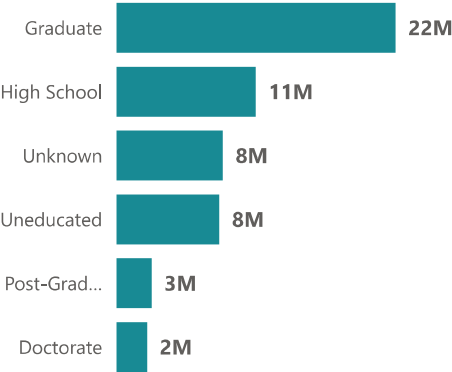
## Revenue by Expenditure Type



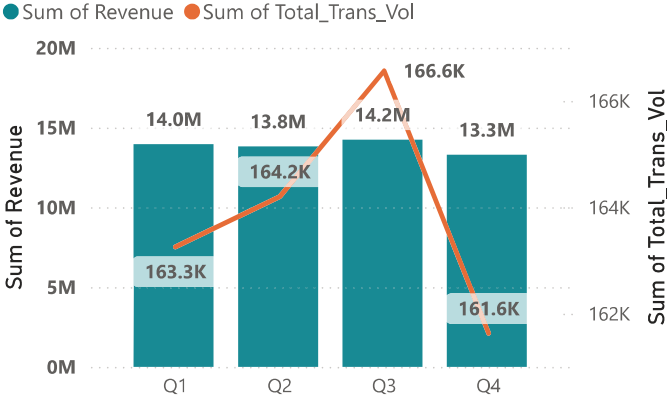
## Revenue by Job



## Revenue by Education level



## QTR Revenue and Total Transaction Count



Week\_Start\_Date

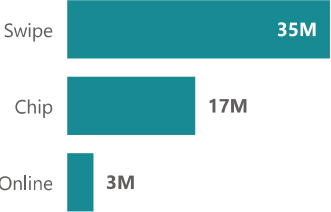
All

F M

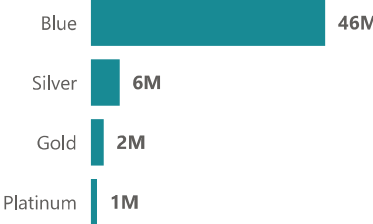
Silver Blue Gold Platinum

Med Low High

## Revenue by Card Category



## Revenue by Card Category



# Credit Card Customer Report

Revenue  
55M

Total Intrest  
7.8M

Income  
576M

CSS  
3.19

Q4

Q3

Q2

Q1

Week\_Start\_Date

All

Silver

Blue

Gold

Platinum

Swipe

Online

Chip

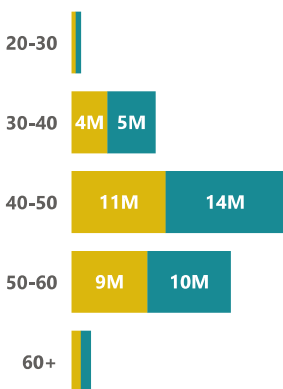
M

30M

F

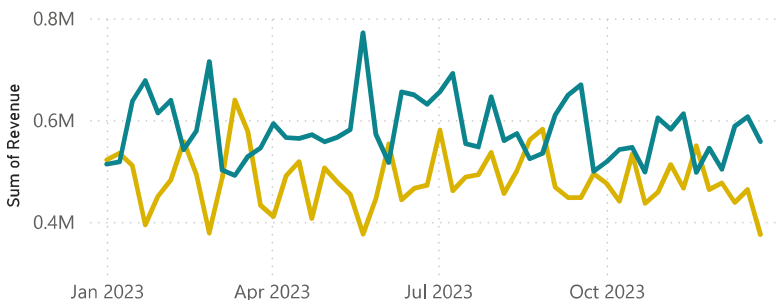
25M

## Revenue by Age Group

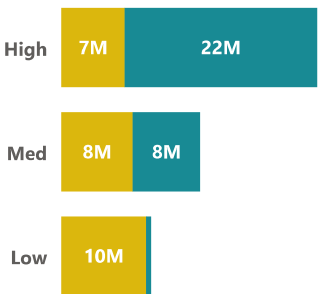


Customer_Job	Sum of Revenue	Sum of Interest_Earned	Sum of Income
Blue-collar	6904279	952801	72262158
Businessman	17387832	2539390	186959919
Govt	8111701	1160016	88773989
Retirees	4535184	630359	48675030
Selfemployed	8261758	1119742	75313288
Total	55315410	7843382	575914439

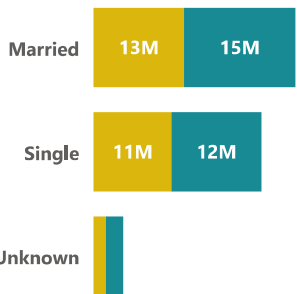
## Revenue by Week



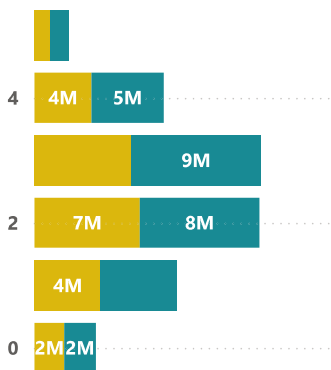
## Revenue by Income



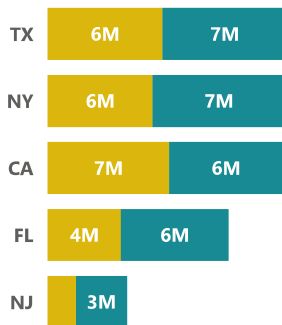
## Marital\_Status



## Revenue by Dependent



## Top 5 States



## Revenue by Education Level

