

# Sales by Region

Record Count

179

0.0%

Total Sale

15.77K

↓ -10.3%

Total Profit

4.2K

↑ 63.3%

%Profit

26.6%

↑ 82.1%

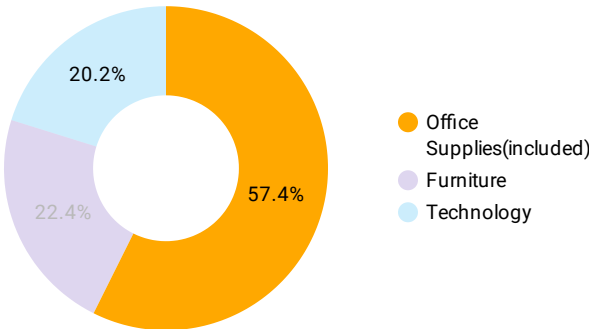
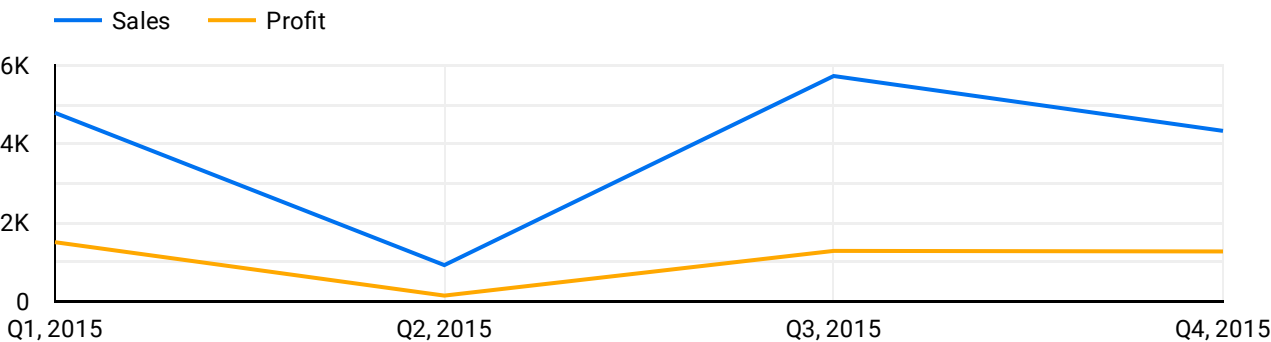
Total Quantity

636

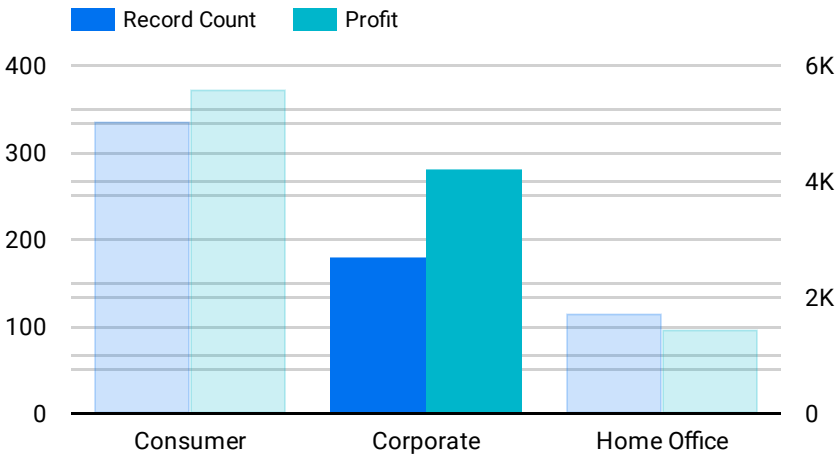
↓ -5.6%

1 Jan 2015 - 31 Dec 2015

State: California, New York, Texas... (5)



	Customer Name	Postal Code	State	City	Recor...	Sales	Profit
1.	Yoseph Carroll	90032	Calif...	Los An...	1	15.7	7.07
2.	Yana Sorensen	90036	Calif...	Los An...	1	221.96	4.44
3.	Victoria Wilson	98006	Was...	Bellevue	1	5.28	1.53
4.	Victoria Brennan	77041	Texas	Houst...	2	20.7	5.46
5.	Victoria Brennan	78207	Texas	San A...	3	386.49	79.15
6.	Tim Taslimi	90045	Calif...	Los An...	1	323.1	61.39
7.	Tamara Chand	11561	New ...	Long B...	2	85.85	37.72
8.	Sylvia Foulston	77520	Texas	Bayto...	1	10.37	3.63
9.	Sylvia Foulston	77041	Texas	Houst...	1	6.59	-10.21
10.	Suzanne McNair	10009	New ...	New Y...	2	1,098.53	285.62
11.	Sung Pak	19134	Penn...	Philad...	4	27.13	2.17
12.	Stephanie Phelps	95123	Calif...	San Jo...	3	244.78	95.84



# Sales by Region

