

KIPP Austin Public Schools

AUSTIN, TX • Executive Director: Steven Epstein • 9 Schools • Grades Served: K-12 • Total Enrollment: 3,870 • Est. 2002

School Name: Year Est., Grades Served, School Leader

KIPP Austin College Prep: 2002, 5-8, Katie Shapiro
KIPP Austin Collegiate: 2008, 9-12, Kevin Newman
KIPP Austin Academy of Arts & Letters: 2009, 5-8, Jamie Heilingoetter
KIPP Austin Comunidad: 2010, K-4, Justin Scott
KIPP Austin Connections Elementary: 2011, K-3, Bethany Blevins
KIPP Austin Beacon Prep: 2012, 5-7, Katie Hayes
KIPP Austin Vista Middle School: 2012, 5-7, Laura Farber
KIPP Austin Leadership Elementary: 2013, K-2, Nicole Seltman
KIPP Austin Obras: 2013, K-2, Matthew Frank

QUESTION 1

ARE WE **SERVING** THE **CHILDREN** WHO NEED US?

87%

Eligible for Free/
Reduced Price Meals

8%

Receive Special
Education Services

5%

African American

93%

Latino

0%

Asian

0%

Other

2%

White

QUESTION 2

ARE OUR **STUDENTS** **STAYING** WITH US?

8%

Attrition Rate

QUESTION 3

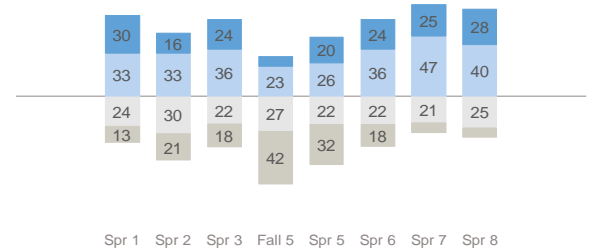
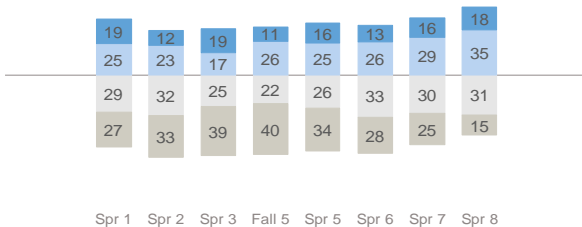
ARE OUR **STUDENTS** **PROGRESSING** AND **ACHIEVING** ACADEMICALLY?

ARE WE MAKING ENOUGH GROWTH TO REACH GRADE AND COLLEGE-READY LEVELS?

Reading

Measures of Academic Progress (MAP) 2013-14

Math

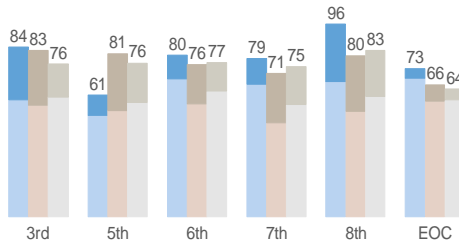


HOW ARE WE PERFORMING RELATIVE TO OUR LOCAL COMMUNITY?

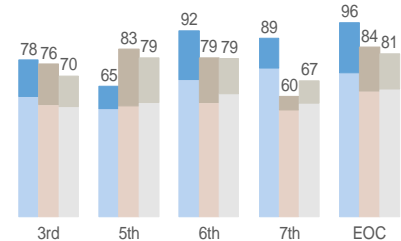
Reading

State Test Results 2013-14

Math



% KIPP Level III: Advanced
% KIPP Level II: Satisfactory
% District Level III: Advanced
% District Level II: Satisfactory
% State Level III: Advanced
% State Level II: Satisfactory



KIPP HIGH SCHOOL RESULTS FOR GRADUATING SENIORS

20

Average ACT

99%

ACT Participation Rate

89%

Took at Least 1 AP

74%

Scored 3 or Above on at Least 1 AP

QUESTION 4

ARE OUR **ALUMNI** CLIMBING THE MOUNTAIN **TO AND THROUGH** COLLEGE?

94%

High School Graduation Rate

82%

College Matriculation Rate

Figures are for students who completed the 8th grade at a KIPP middle school 5+ years ago and/or graduated from a KIPP HS.

QUESTION 5

ARE WE **BUILDING** A **SUSTAINABLE** PEOPLE MODEL?

72%

Teachers Retained within KIPP
(69% Retained in Their Position)

201

Number of Teachers

Did not administer MAP test to Kindergarten students in the Fall or Spring of 2013-14