





Part




↓

Features

-  Extrude
-  Revolve
-  Bevel
-  Fillet

Sketch






Edit

-  Move (Drag)
-  Reference ↔ Sketch
-  Delete

Dimension

- Distance
 - Line → Line
 - Point → Point (Line)
- Radius

Add

-  Line
-  Circle
-  Curve
-  Rect
-  + Point

Constraints

- ⊥ Rect
- // Parallel
- ↓ Vertical
- Horizontal
- || Equal
- Colinear
- Concentric
- ∠ Tangential