

HR Analytics Dashboard

Human Resources

Research & Development

Sales

Attrition By Gender

Male

Female

140

79

Count of Employees

Attrition

Attrition Rate

Avg Age

Avg Salary

Avg Years Worked

1470

237

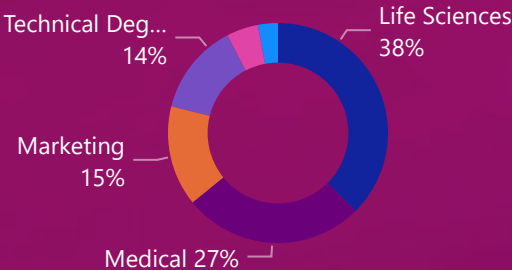
16.1%

37

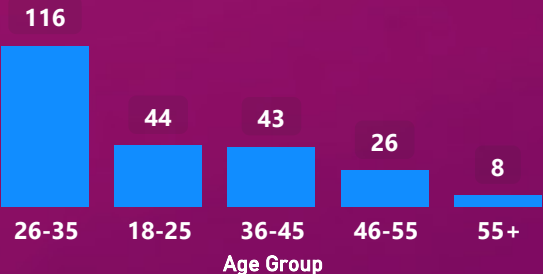
6.5K

7


Attrition By Education



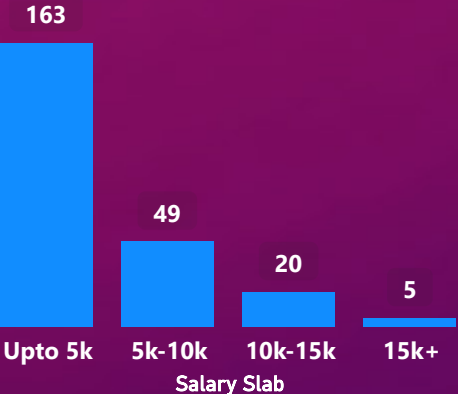
Attrition By Age



Attrition By Job Role



Attrition By Salary



Job Satisfaction

JobRole	1	2	3	4	Total
Healthcare Representative	2	2	1	4	9
Human Resources	5	2	3	2	12
Laboratory Technician	20	8	21	13	62
Manager	1	2	1	1	5
Manufacturing Director	2	2	4	2	10
Research Director	0	1	1	0	2
Research Scientist	13	10	15	9	47
Sales Executive	16	9	18	14	57
Sales Representative	7	10	9	7	33
Total	66	46	73	52	237

Attrition By Avg Years Worked

