

Pizza Sales Report

Average order by person

Sum of quantity

Pizza category

Types of pizza size

Total Income

☐ **XXL**☐ The Chicken Alfredo...

Best selling pizza types

Quantity

Pizza Name

Pizza Name

0 20

1 32

2 32

3 11

4 2

Pizza Name

0 20

1 The Vegetables + Ve...

2 The Thai Chicken Piz...

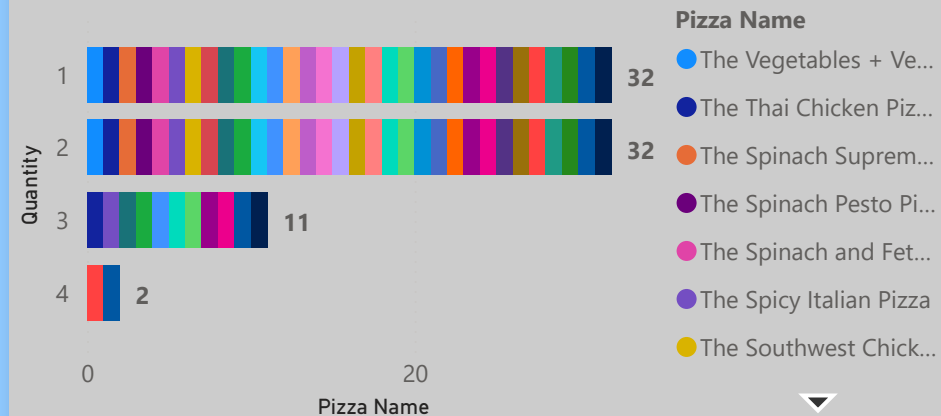
3 The Spinach Suprem...

4 The Spinach Pesto Pi...

5 The Spinach and Fet...

6 The Spicy Italian Pizza

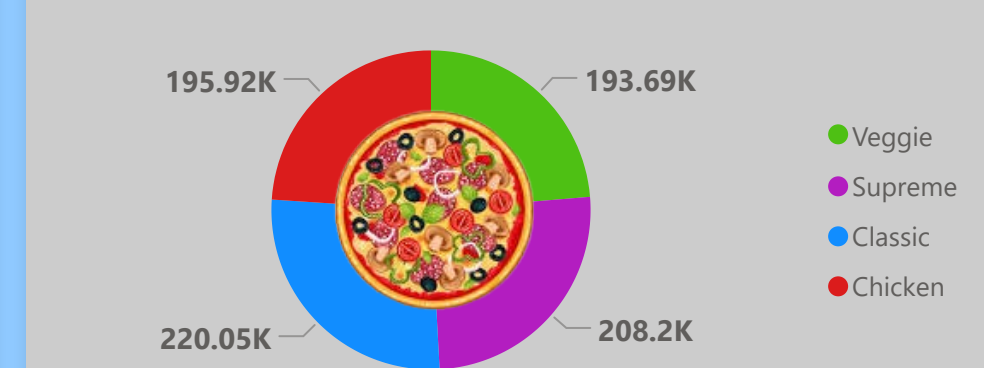
7 The Southwest Chick...



Revenue contribution by Pizza category

A donut chart illustrating the revenue contribution of four pizza categories. The chart is divided into four segments: Veggie (green, 193.69K), Supreme (purple, 208.2K), Classic (blue, 220.05K), and Chicken (red, 195.92K). A central image of a pizza with various toppings is overlaid on the chart.

Pizza Category	Revenue Contribution (K)
Veggie	193.69K
Supreme	208.2K
Classic	220.05K
Chicken	195.92K



Pizza size preference

quantity

4 0.00K

0.02K

2 0.90K

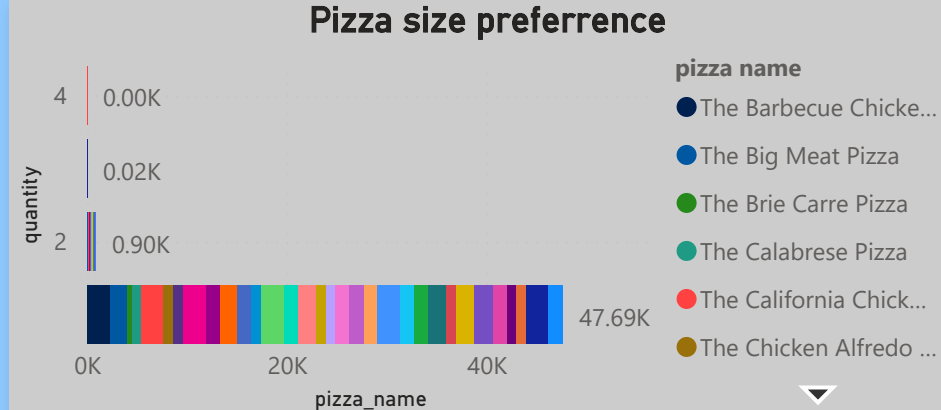
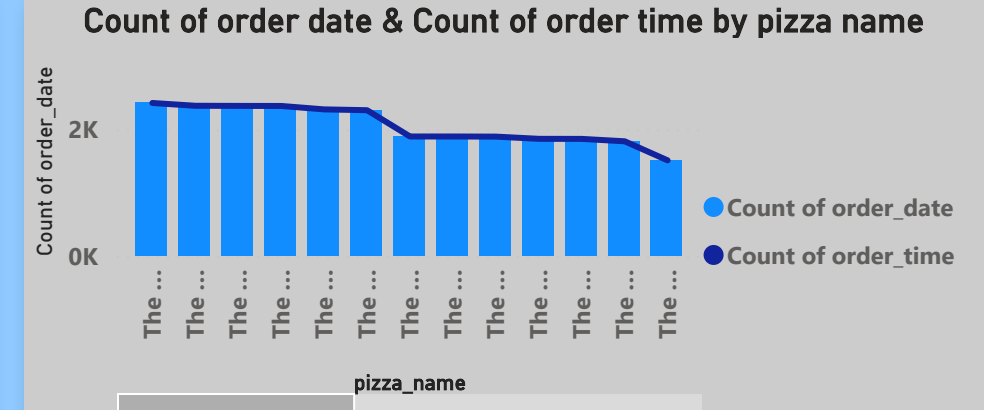
47.69K

0K 20K 40K


pizza_name

pizza name

- The Barbecue Chicke...
- The Big Meat Pizza
- The Brie Carre Pizza
- The Calabrese Pizza
- The California Chick...
- The Chicken Alfredo ...

[illegible]

Pizza Category wise



Pizza Category

All

Pizza Size

☐ L

☐ M

☐ S

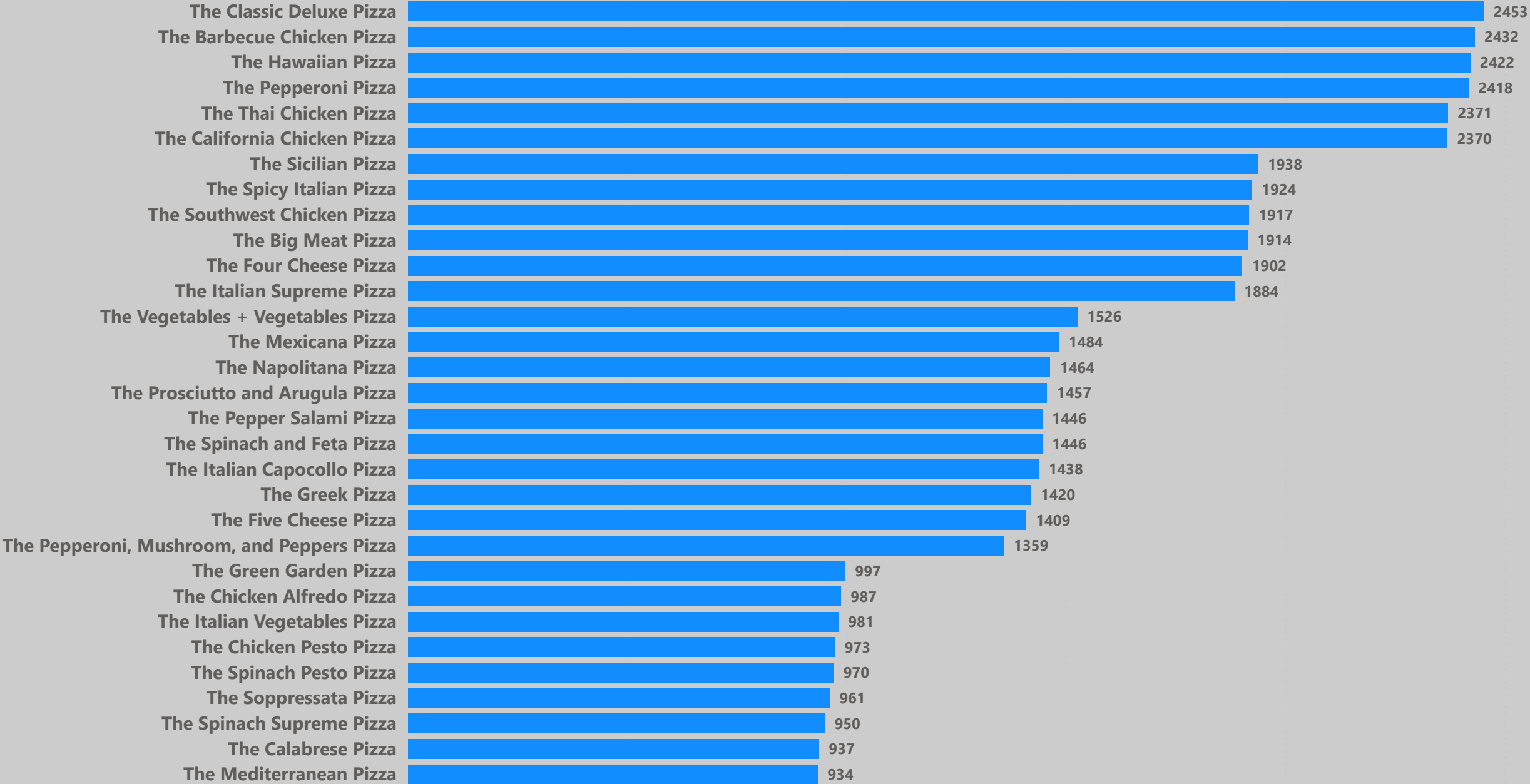
☐ XL

Pizza Name

- ☐ The Barbecue Chicken Pizza
- ☐ The Big Meat Pizza
- ☐ The Brie Carre Pizza
- ☐ The Calabrese Pizza
- ☐ The California Chicken Pizza

Best and Worst-Selling Pizzas

Pizza Name



Sum of Quantity