

Credit Card Customer Report

Low

Medium

High

Q2

Q3

Q1

Q4

Week_Start_Date

All

M

30M

F

25M

Revenue

55M

Total Interest

8M

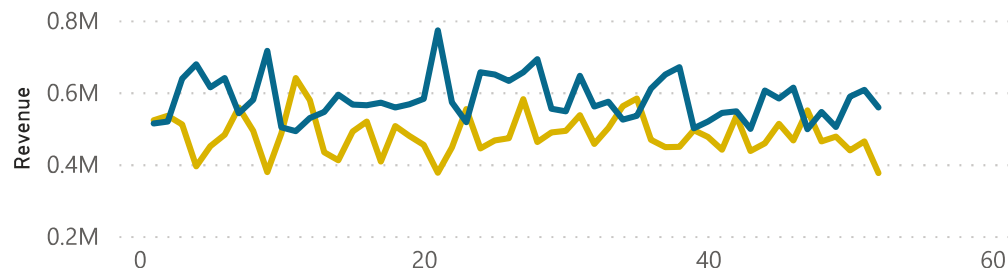
Amount

576M

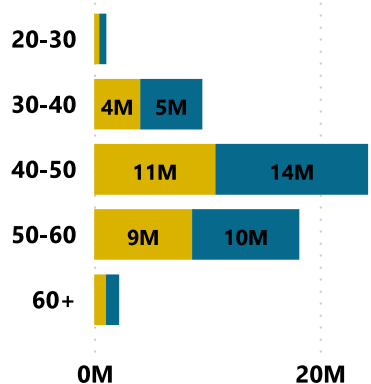
CSS

3.19

Revenue by Week

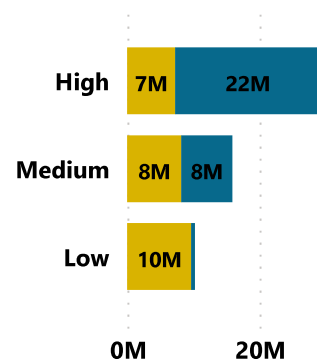


Revenue by AgeGroup

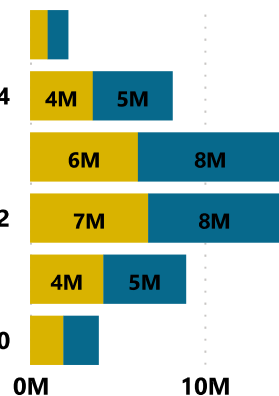


Customer_Job	Revenue	Income	Interest_Earned
Blue-collar	6904279	72262158.0	952801
Businessman	17387832	186959919.0	2539390
Govt	8111701	88773989.0	1160016
Retirees	4535184	48675030.0	630359
Selfemployeed	8261758	75313288.0	1119742
White-collar	10114656	103930055.0	1441074
Total	55315410	575914439.0	7843382

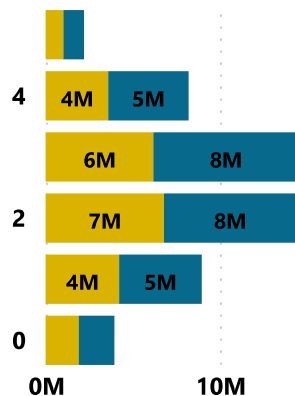
Revenue by IncomeGroup and Gender



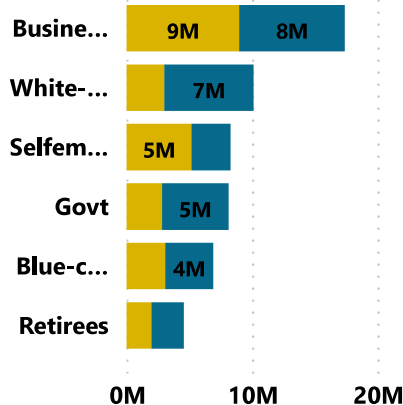
Revenue by Dependent



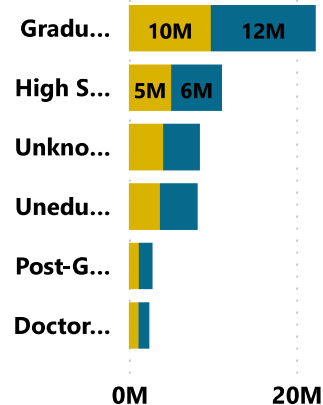
Revenue by Dependent



Revenue by Job



Revenue by Education



Revenue by State

