

Credit Card Customer Report

Q4

Q3

Q2

Q1

Week_Start_Date

All

Revenue

57M

Total Interest

8M

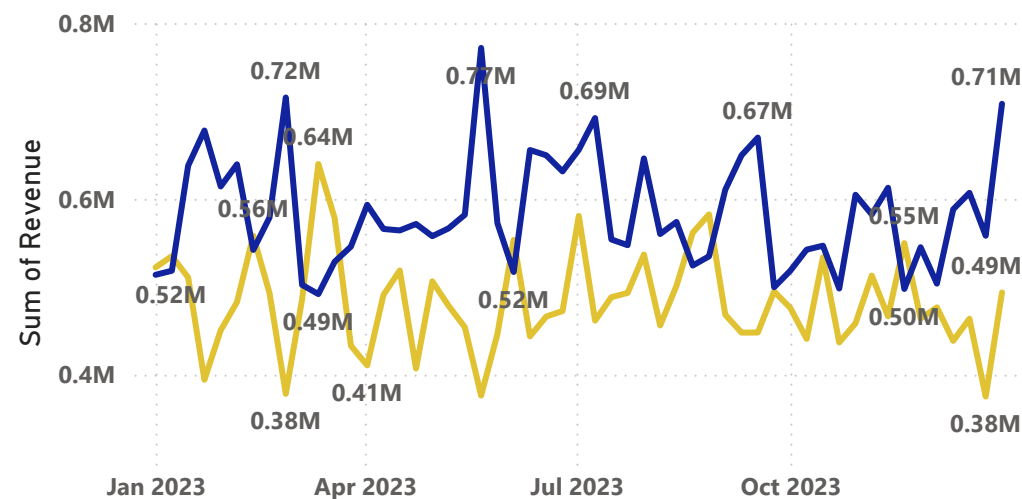
Income

588M

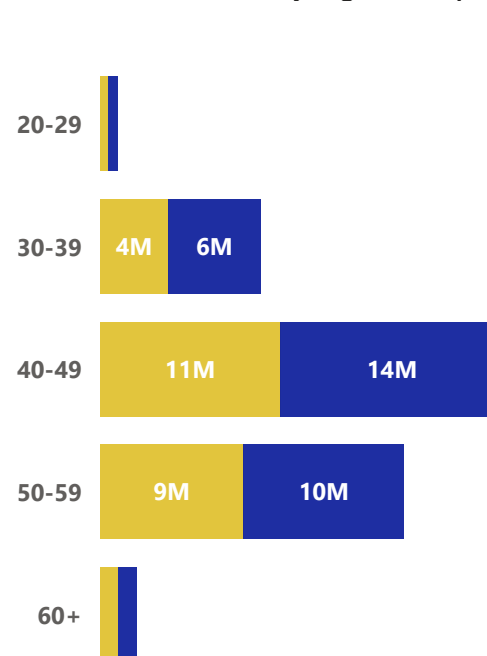
CSS

3.19

Revenue by Week



Revenue by Age Group



M

31M

F

26M

Gold

Silver

Blue

Platinum

Swipe

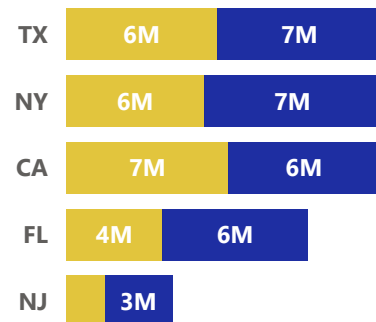
Online

Chip

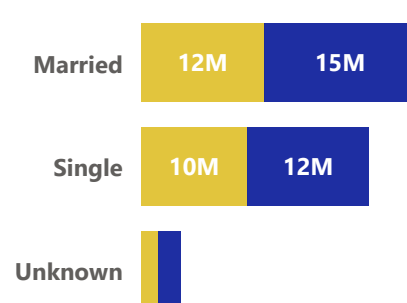
Customer_Job Sum of Revenue Interest Income

Businessman	1,76,97,472	25,84,604	190350431
White-collar	1,02,83,124	14,64,691	105618475
Selfemployed	85,42,826	11,41,510	77659931
Govt	83,35,534	11,82,231	90834727
Blue-collar	70,40,606	9,67,751	73516911
Retirees	46,17,448	6,41,692	49619308
Total	5,65,17,011	79,82,480	587599783

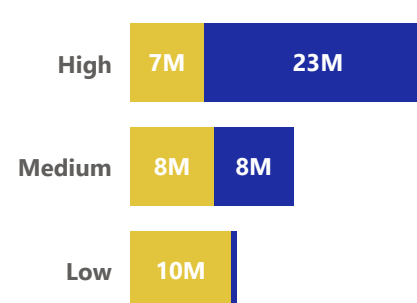
Top 5 States



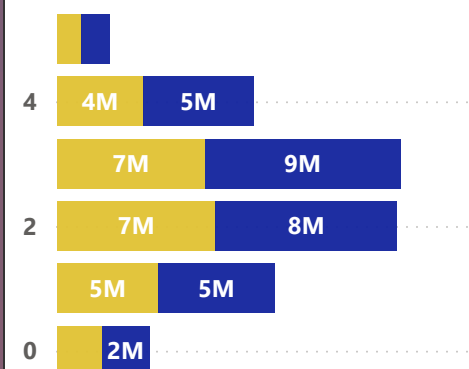
Revenue by Marital Status



Revenue by Income Group



Revenue by Dependent Count



Revenue by Education

