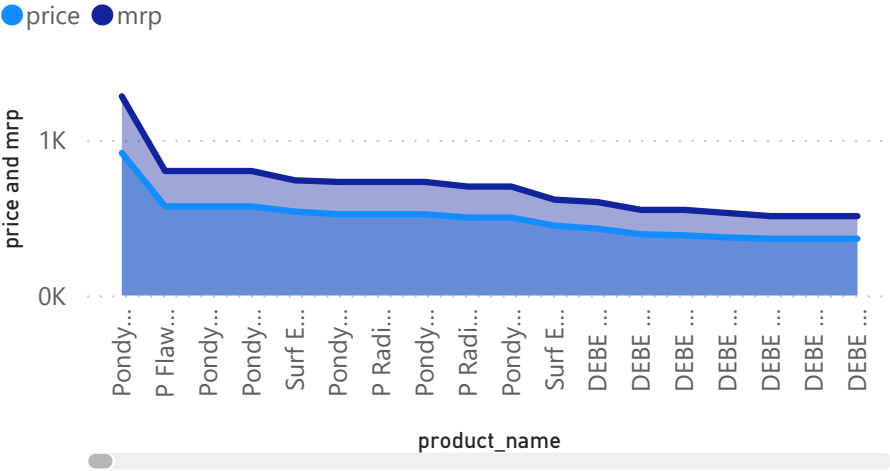
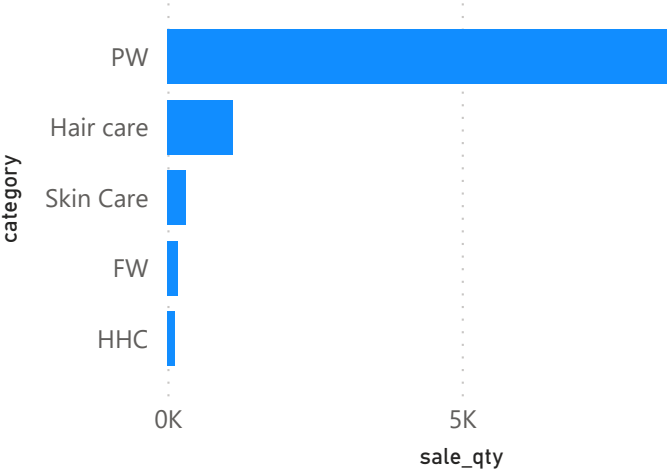


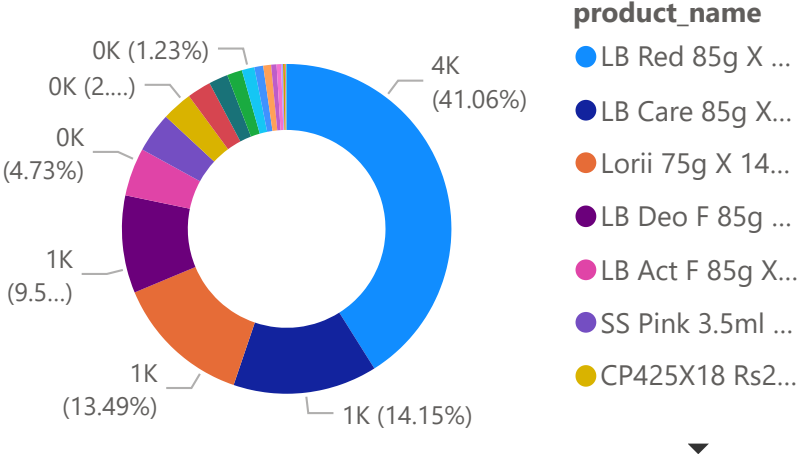
price and mrp difference by product\_name



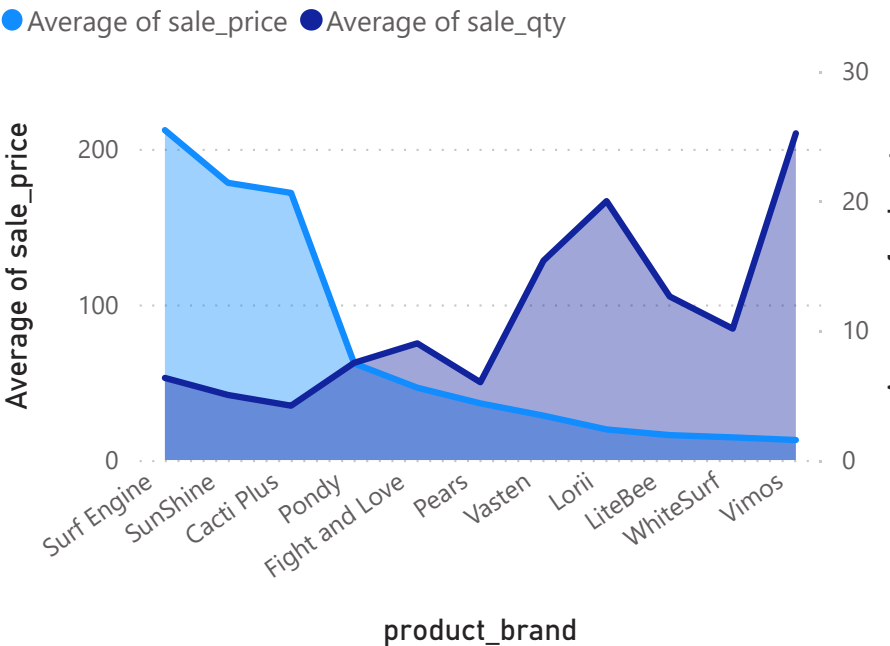
sale\_qty by category



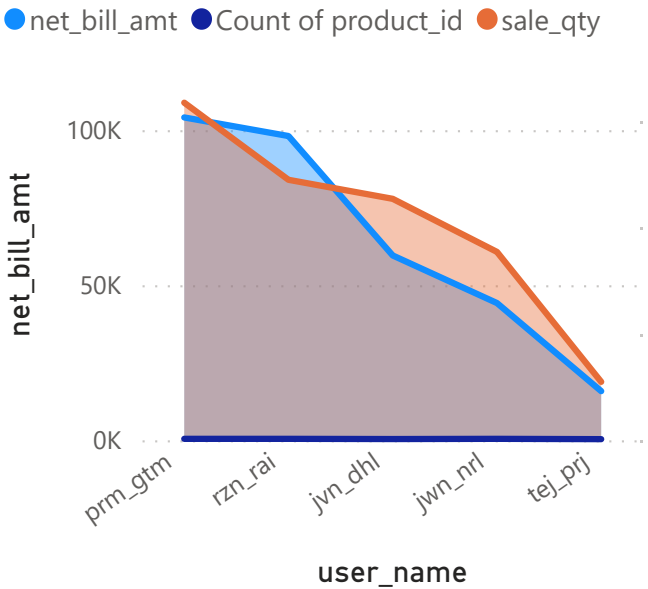
sale\_qty by product\_name



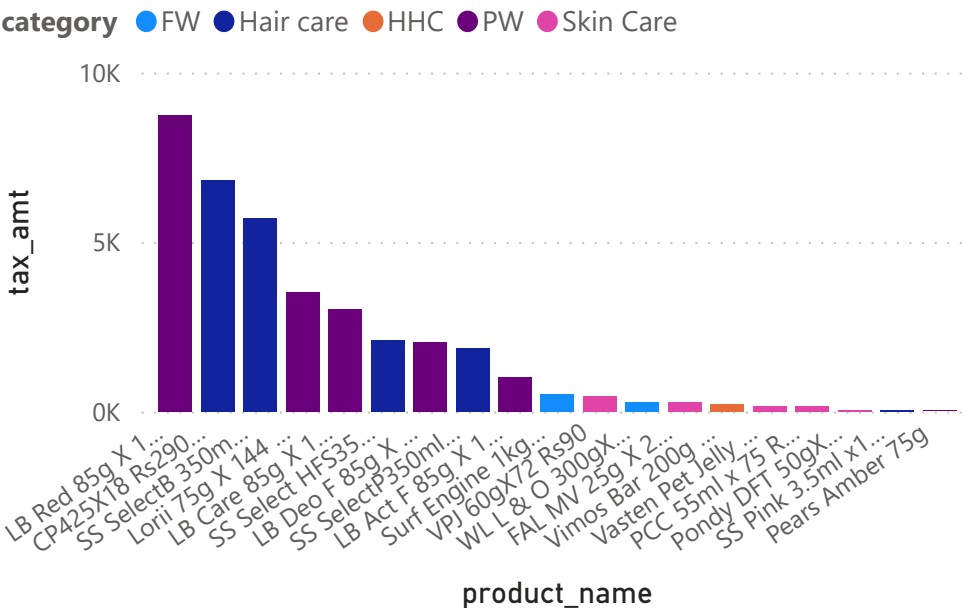
Average of sale\_price and Average of sale\_qty by product\_brand



net\_bill\_amt, Count of product\_id and sale\_qty by user\_name



tax\_amt by product\_name and category



Select Customer ID

customer\_id

All

created\_date

8/8/2017

8/8/2017

select product category

category

All

total\_bill\_amount by bill\_date

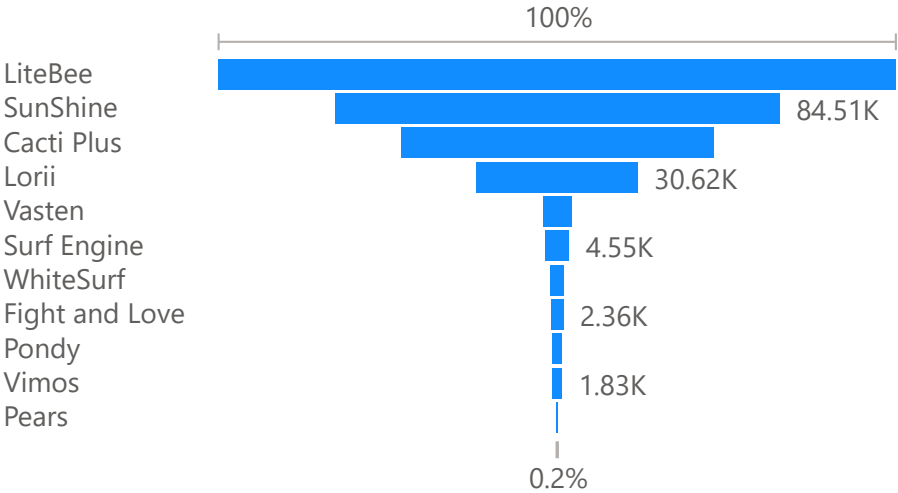
net_bill_amt	Year	Quarter	Month	Day	bill_type
321,934.92	2017	Qtr 3	August	7	Old
321,934.92					

category	total_discount
Hair care	25
PW	15
FW	0
HHC	0
Skin Care	0
Total	40

total\_bill\_amount by customer\_id



total\_bill\_amount by brand



tax\_amt by customer\_id



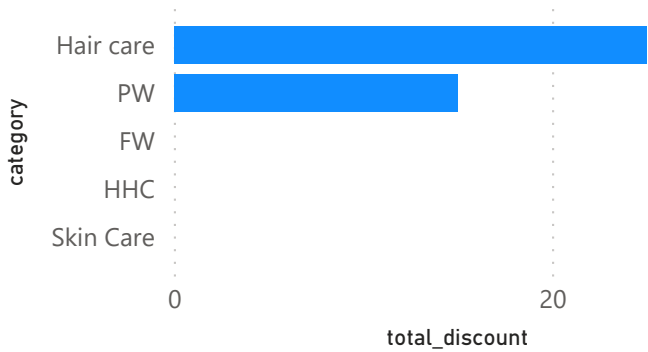
net\_bill\_amount by location

bill_location	total_bill_amount
Kathmandu	321,934.92
Total	321,934.92

Top 2 Billed Customer

customer_id	user_name	Count of bill_no
4	rzn_rai	216
5	tej_prj	33
Total		249

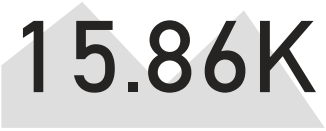
total\_discount by category



Detail Table For customer id, discount, bill\_amount

customer_id	discount_amt	total_bill_amount
1	3	59,601.57
2	0	104,105.56
3	0	44,261.72
4	25	98,110.81
5	12	15,855.27
Total	40	321,934.92

total\_bill\_amount by customer\_id



Top 2 Billed Category

category	Count of bill_no
Hair care	234
Skin Care	25
Total	259

total\_bill\_amount by product\_brand

