

# Sample superstore dashboard

State

- ☐ Alabama
- ☐ Arizona
- ☐ Arkansas
- ☐ California
- ☐ Colorado
- ☐ Connecticut
- ☐ Delaware
- ☐ District of C...
- ☐ Florida
- ☐ Georgia
- ☐ Idaho
- ☐ Illinois
- ☐ Indiana
- ☐ Iowa
- ☐ Kansas
- ☐ Kentucky
- ☐ Louisiana
- ☐ Maine
- ☐ Maryland
- ☐ Massachuse...

2.30M

Sum of Sales

38K

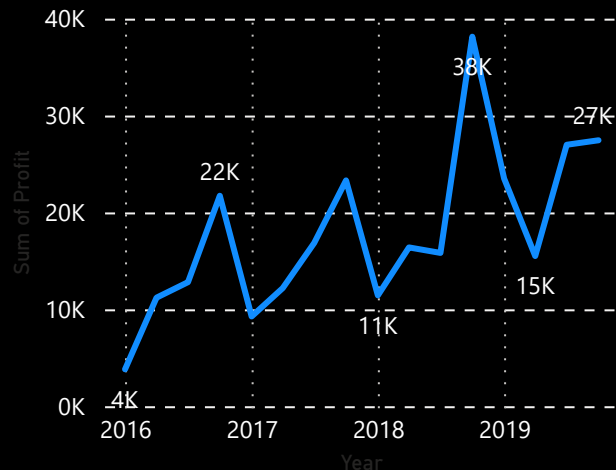
Sum of Quantity

286.40K

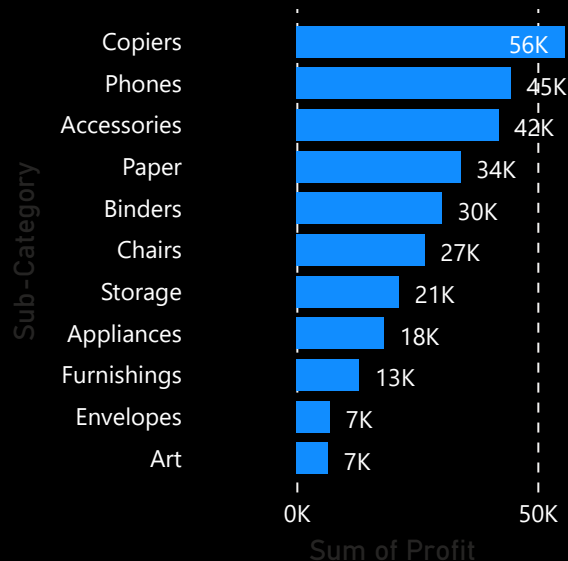
Sum of Profit

Sub-Category	Central	East	South	West	Total
Accessories	33,956.08	45,033.37	27,276.75	61,114.12	1,67,380.32
Appliances	23,582.03	34,188.47	19,525.33	30,236.34	1,07,532.16
Art	5,765.34	7,485.76	4,655.62	9,212.07	27,118.79
Binders	56,923.28	53,498.00	37,030.34	55,961.11	2,03,412.73
Bookcases	24,157.18	43,819.33	10,899.36	36,004.12	1,14,880.00
Chairs	85,230.65	96,260.68	45,176.45	1,01,781.33	3,28,449.10
Copiers	37,259.57	53,219.46	9,299.76	49,749.24	1,49,528.03
Envelopes	4,636.87	4,375.87	3,345.56	4,118.10	16,476.40
Fasteners	778.03	819.72	503.32	923.22	3,024.28
Furnishings	15,254.37	29,071.38	17,306.68	30,072.73	91,705.16
Labels	2,451.47	2,602.93	2,353.18	5,078.73	12,486.31
Machines	26,797.38	66,106.17	53,890.96	42,444.12	1,89,238.63
Paper	17,491.90	20,172.60	14,150.98	26,663.72	78,479.21
Phones	72,403.28	1,00,614.98	58,304.44	98,684.35	3,30,007.05
Total	5,01,239.89	6,78,781.24	3,91,721.91	7,25,457.82	22,97,200.86

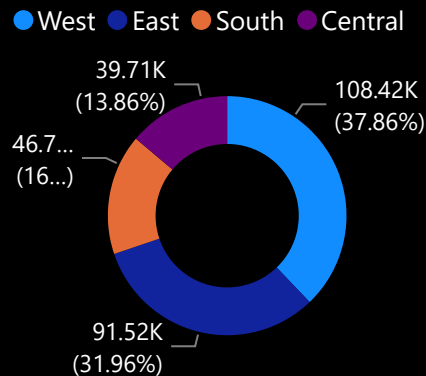
Sum of Profit by Year and Quarter



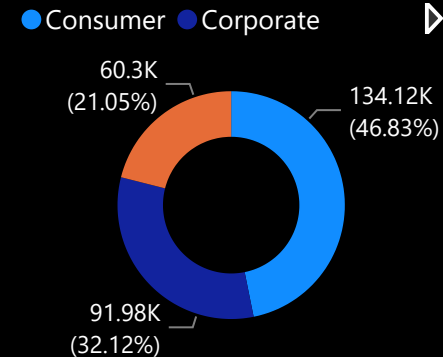
Sum of Profit by Sub-Category



Profit by Reigon



Profit by segment



Profit by Category

