



# HOSPITAL EMERGENCY ROOM DASHBOARD

MONTHLY VIEW May 2024

Year  
2024

Month Name  
May

## No. of Patients

519



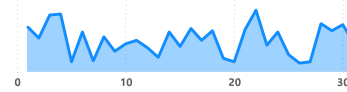
## Average Wait Time

35.8 Min



## Patients Satisfaction Score

5.15



## No. of Patients Referred

206



Monthly View

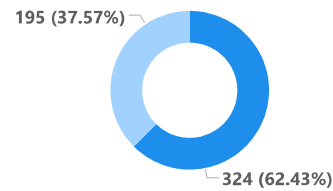
Consolidative View

Patient Details

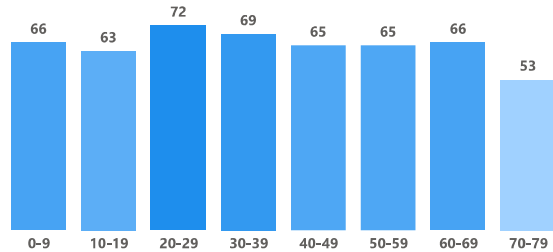
### Patient Admission Status

Admission Status	Patients	% of Total
Admitted	266	51.25%
Not Admitted	253	48.75%

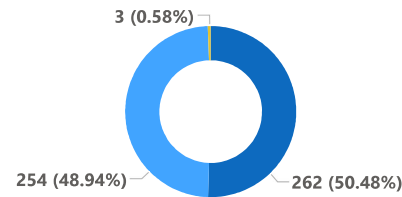
### % of Patient Seen Within 30 Minutes



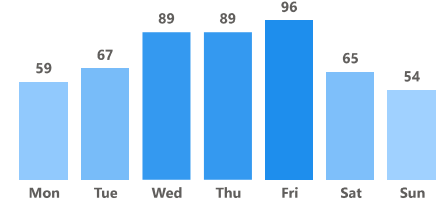
### Patients by Age Group



### No of Patients by Patient Gender

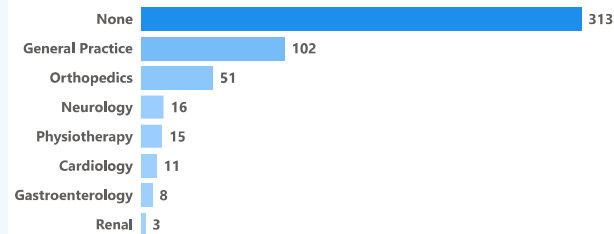


### No of Patients by Day And Hour

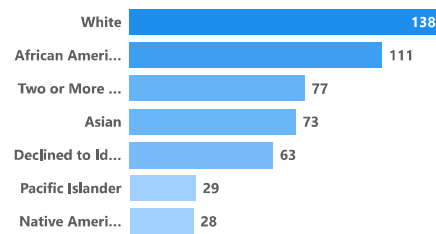


Hours	Mon	Tue	Wed	Thu	Fri	Sat	Sun
00-02	6	5	4	9	8	4	2
03-04	8	9	11	11	11	6	5
04-06	10	7	5	1	12	5	4
06-08	5	8	12	10	13	5	8
08-10	6	5	8	3	6	7	6
10-12	5	4	5	8	11	3	4
12-14	1	5	7	7	5	5	5
14-16	6	6	10	8	10	3	5
16-18	3	2	7	14	6	5	3
18-20	3	4	6	4	6	5	5
20-22	2	5	6	6	3	7	4
22-24	4	7	8	8	5	10	3

### Patients by Department Referral



### No of Patients by Patient Race





# HOSPITAL EMERGENCY ROOM DASHBOARD

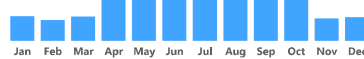
CONSOLIDATED VIEW

4/1/2023

10/30/2024

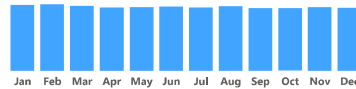
## No. of Patients

9216



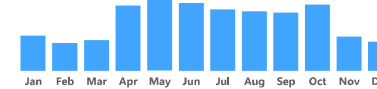
## Average Wait Time

35.3 Min



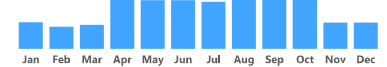
## Patients Satisfaction Score

4.99



## No. of Patients Referred

3816



Monthly View

Consolidative View

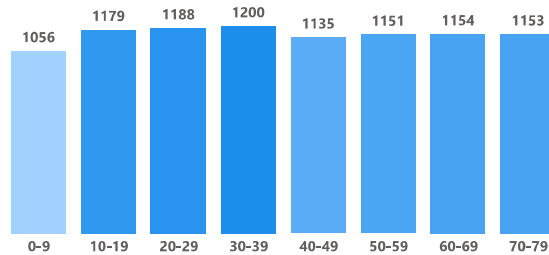
Patient Details

## Patient Admission Status

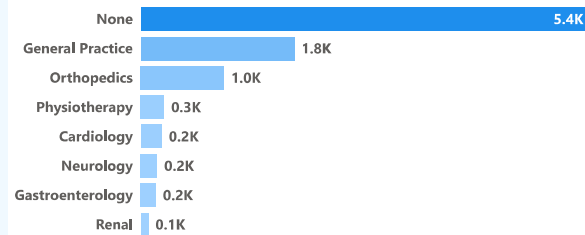
Admission Status Patients % of Total

Admitted	4612	50.04%
Not Admitted	4604	49.96%

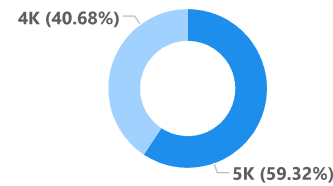
## Patients by Age Group



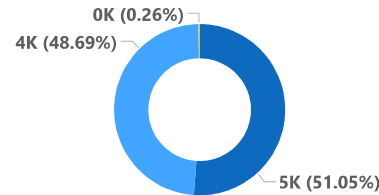
## Patients by Department Referral



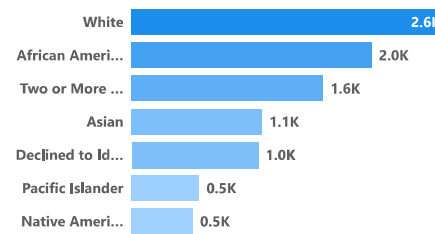
## % of Patient Seen Within 30 Minutes



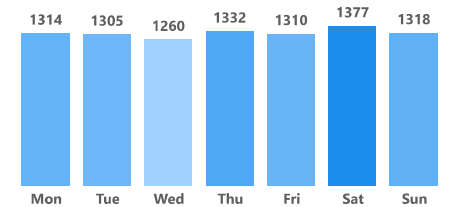
## No of Patients by Patient Gender



## No of Patients by Patient Race



## No of Patients by Day And Hour



Hours	Mon	Tue	Wed	Thu	Fri	Sat	Sun
00-02	114	107	102	106	113	118	118
03-04	111	107	104	100	113	128	98
04-06	125	122	104	104	98	114	110
06-08	84	123	111	124	127	102	119
08-10	116	112	107	113	102	124	100
10-12	107	106	98	111	122	109	99
12-14	115	107	117	105	107	123	102
14-16	99	94	117	111	102	110	129
16-18	104	116	102	121	98	99	97
18-20	123	84	94	105	124	113	110
20-22	110	105	97	116	89	110	121
22-24	106	122	107	116	115	127	115



# HOSPITAL EMERGENCY ROOM DASHBOARD

## PATIENT DETAILS

4/1/2023

10/30/2024

Monthly View

Consolidative View

Patient Details

Patient Id	Patient Full Name	Patient Gender	Patient Age	Patient Admin Date	Patient Race	Patient Waittime	Department Referral	Admission Status
100-17-5081	V Flicker	Male	67	Sunday, January 14, 2024	African American	60	None	Not Admitted
100-66-0896	I Prickett	Male	2	Tuesday, March 26, 2024	African American	23	Orthopedics	Admitted
100-70-0071	R Downham	Male	38	Sunday, January 14, 2024	African American	57	None	Not Admitted
100-72-5705	N Dudny	Female	60	Wednesday, June 19, 2024	African American	45	None	Admitted
102-20-6596	V Asson	Female	69	Tuesday, June 11, 2024	African American	33	General Practice	Not Admitted
102-24-8249	A Staples	Male	2	Friday, March 01, 2024	African American	27	General Practice	Not Admitted
102-54-1653	J Mowson	Female	50	Saturday, April 27, 2024	African American	51	Orthopedics	Not Admitted
102-85-6993	A McCumskay	Male	67	Sunday, March 24, 2024	African American	30	None	Not Admitted
103-04-9687	E Finby	Male	48	Saturday, December 23, 2023	African American	29	None	Not Admitted
103-34-3477	B Meanwell	Male	25	Thursday, April 18, 2024	African American	34	None	Not Admitted
103-34-9671	S Brissard	Male	38	Sunday, September 24, 2023	African American	54	None	Admitted
103-36-3561	U Shuttlewood	Male	17	Saturday, May 18, 2024	African American	49	Physiotherapy	Admitted
103-73-6870	Q Pickston	Male	15	Tuesday, October 24, 2023	African American	22	None	Not Admitted
103-87-1157	Y Pashby	Female	51	Friday, September 15, 2023	African American	46	None	Admitted
103-94-9474	S Ronald	Female	68	Tuesday, September 03, 2024	African American	30	Orthopedics	Admitted
104-44-8448	I Hatherley	Female	10	Sunday, June 18, 2023	African American	26	None	Not Admitted
105-08-6438	J Baumer	Male	2	Saturday, April 15, 2023	African American	27	None	Not Admitted
105-85-2242	J Enos	Male	27	Wednesday, March 27, 2024	African American	33	None	Not Admitted
106-58-3767	Z Briance	Female	10	Saturday, September 21, 2024	African American	43	None	Not Admitted
106-76-7225	A Gipson	Female	17	Thursday, September 14, 2023	African American	44	None	Admitted
106-91-6612	H Riguard	Female	63	Sunday, May 21, 2023	African American	27	Gastroenterology	Not Admitted
107-25-3448	H Littrik	Female	72	Monday, August 05, 2024	African American	21	None	Not Admitted
107-69-8839	O Plane	Male	32	Tuesday, December 26, 2023	African American	51	None	Admitted
109-39-8231	G Truse	Female	5	Friday, August 25, 2023	African American	48	Neurology	Not Admitted
110-15-3555	Y Veryan	Female	70	Wednesday, March 20, 2024	African American	33	Orthopedics	Not Admitted
Total			367305		324955			