



PIZZA SALES REPORT

Jan 15 - Dec 15

Pizza Category

All

Pizza Size

All

Home

Pizza Revenue

BUSIEST DAYS

DAYS

Orders are high on weekends - **Friday and Saturday** evenings

MONTHS

January and July have the highest sales

SALES PERFORMANCE

CATEGORY

Classic Pizzas contribute to maximum sales & have highest order count

SIZE

Large Pizzas are the most popular

817.86K

Total Revenue in USD

16.82

Average Order Value in..

50K

Total Pizzas Sold

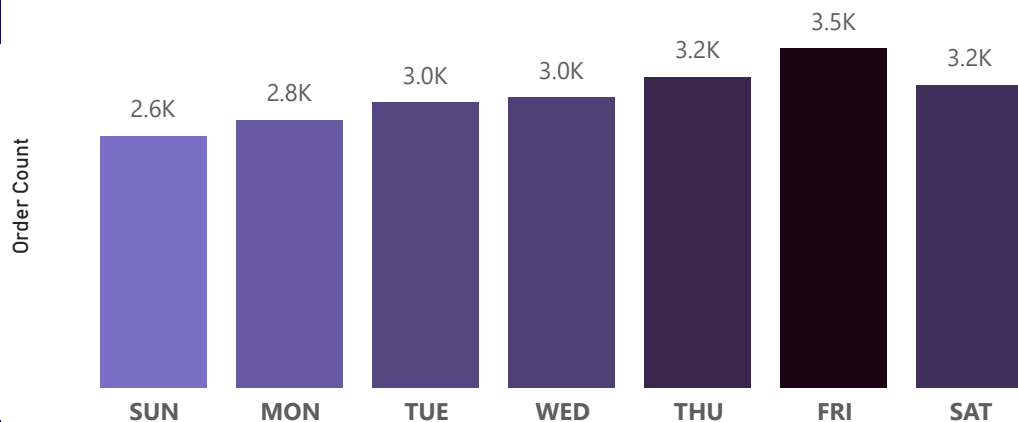
21.35K

Total Orders

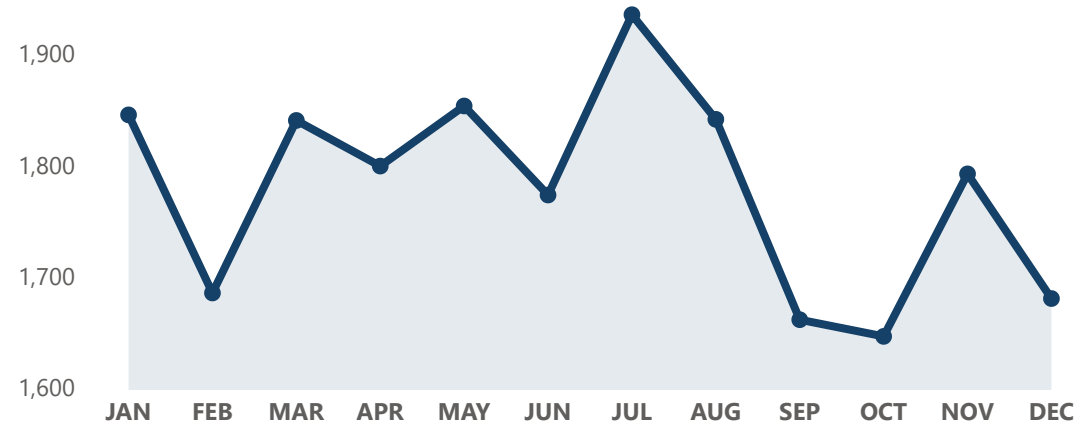
2.32

Average Pizzas per Order

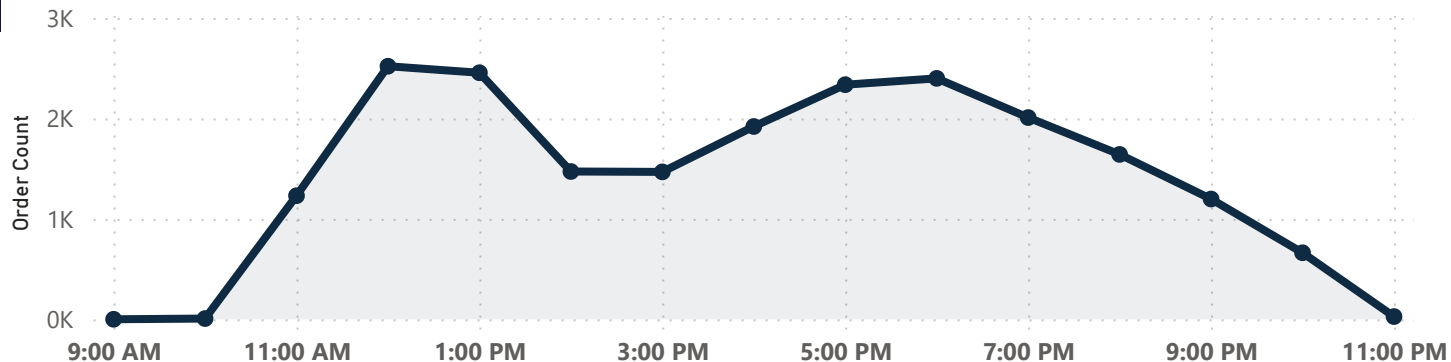
Daily Order Trend



Monthly Order Trend



Hourly Order Trend



Pizza Sales by Category

Classic

15K

Supreme

12K

Veggie

12K

Chicken

11K



PIZZA SALES REPORT

Jan 15 - Dec 15

Pizza Category

All

Pizza Size

All

Home

Pizza Revenue

BUSIEST DAYS

DAYS

Orders are high on weekends - **Friday and Saturday** evenings

MONTHS

January and July have the highest sales

SALES PERFORMANCE

CATEGORY

Classic Pizzas contribute to maximum sales & have highest order count

SIZE

Large Pizzas are the most popular

817.86K

Total Revenue in USD

16.82

Average Order Value in..

50K

Total Pizzas Sold

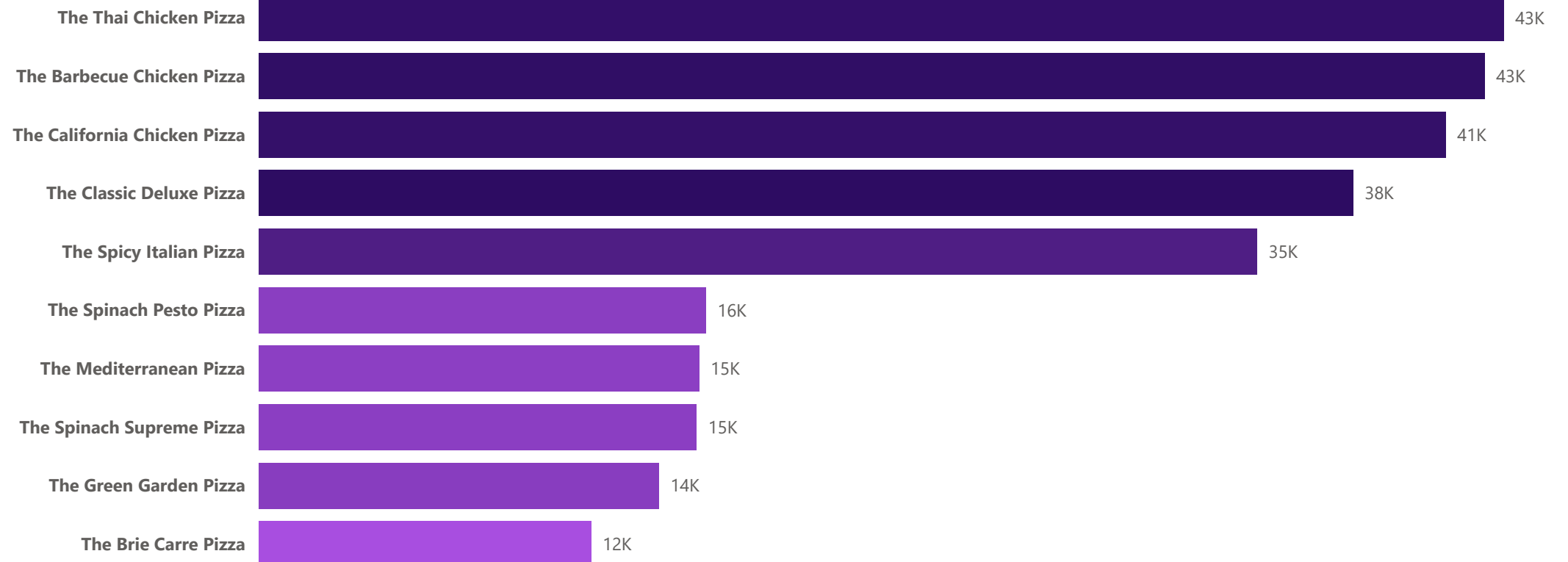
21.35K

Total Orders

2.32

Average Pizzas per Order

5 Best anf Worst Revenue Makers



Total Revenue in USD