

SALES ANALYTICS DASHBOARD

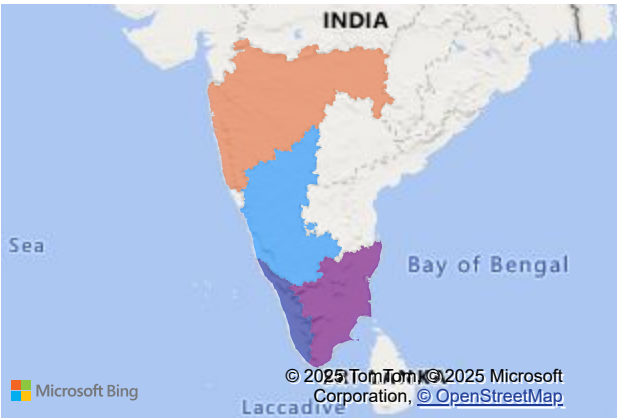
TOTAL SALES

1,702K

TOTAL CUSTOMERS

308

SALES BY STATE(INDIA)

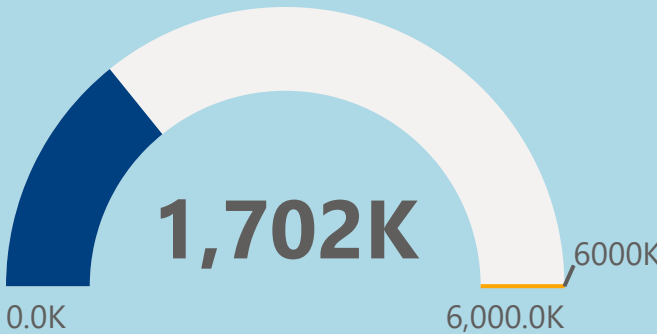


● Karnataka ● Kerala ● Maharashtra ● Tamil Nadu

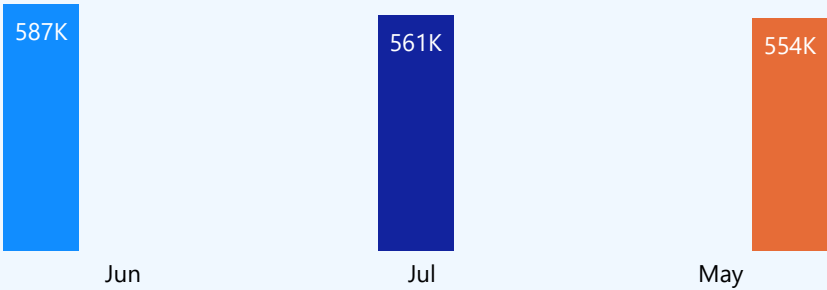
TOTAL ORDERS

3200

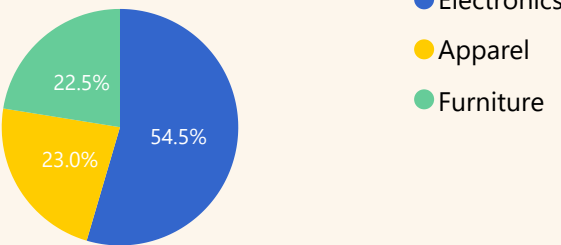
OVERALL SALES VS TARGET



MONTHLY SALES TREND

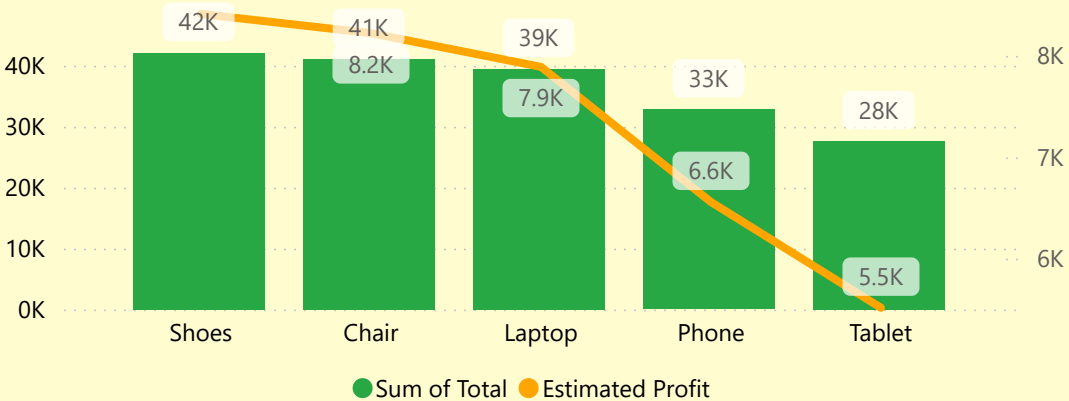


SALES BY CATEGORY




● Electronics
● Apparel
● Furniture

SALES VS PROFIT BY PRODUCT



TOP PRODUCTS BY REVENUE



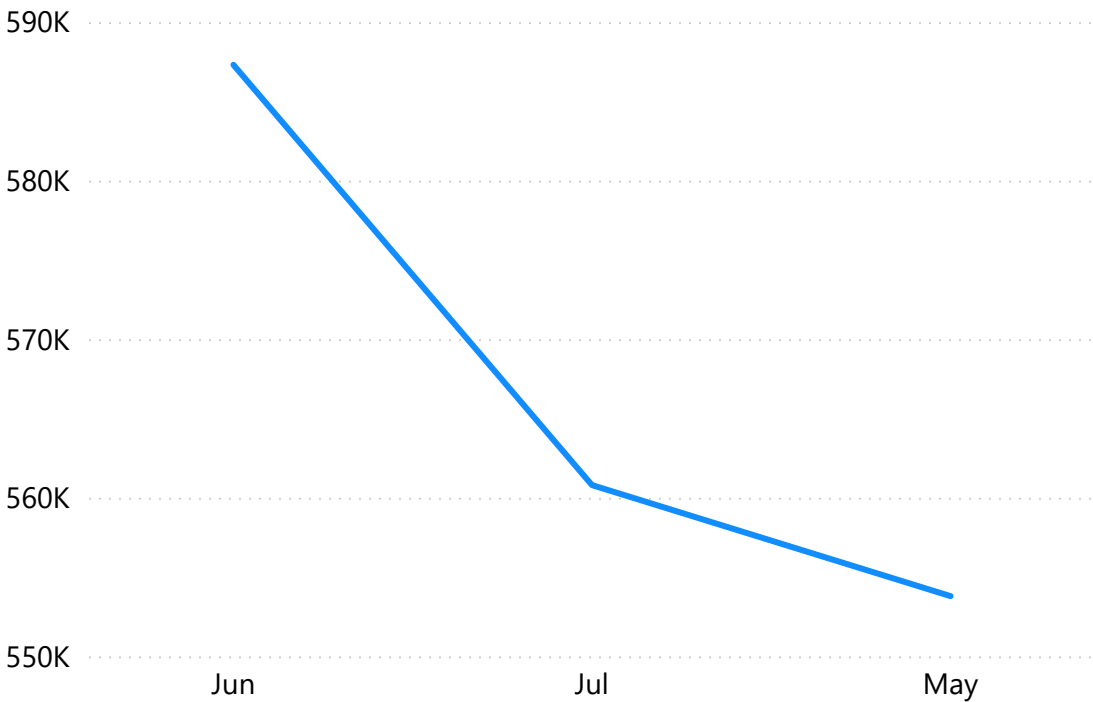
SALES BY SALESPERSON





PRODUCT DETAILS

MONTHLY SALES TREND



TOTAL QUANTITY

424

TOTAL REVENUE

1,701.90K

PRODUCT ORDERS

Sum of Quantity	Sum of Total	ProductName	OrderID	Sales Month
16	2,117.18	Chair	2913	Jan
10	1,868.40	Chair	2097	Aug
10	1,465.70	Chair	2246	May
10	362.20	Chair	2369	Aug
10	1,778.00	Chair	3413	Sep
10	1,748.20	Chair	3966	Nov
9	496.98	Chair	2496	Jul
9	1,515.60	Chair	2524	Dec
9	384.66	Chair	2648	Aug
9	118.80	Chair	2830	Nov
9	1,670.58	Chair	3242	Dec
424	41,110.82			