


# DATA VISUALIZATION FOR BUSINESS OPTIMISATION



48.65

AVERAGE DEMAND PER DAY

24.70


AVG. AVAILABILITY PER DAY

61K

TOTAL SUPPLY SHORTAGE

Lead: Nishu Pundir

# DATA VISUALIZATION FOR BUSINESS OPTIMISATION



301K




**TOTAL PROFIT**

8M

2.97K



**TOTAL LOSS**



**AVERAGE DAILY LOSS**