

# blinkit

India's Last Minute App

## Filter Panel

Outlet Location Type

All

Outlet Size

All

Item Type

All



\$1.20M

TOTAL SALES



8523

NO OF ITEMS



\$141

AVG.SALAES



3.9

AVG. RATING



Total Sales

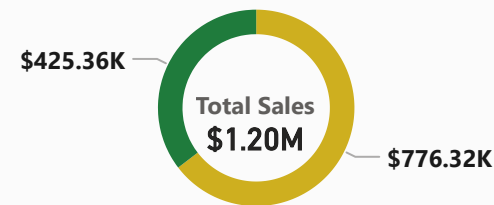
Avg sales

NO.of Items

Avg Rating

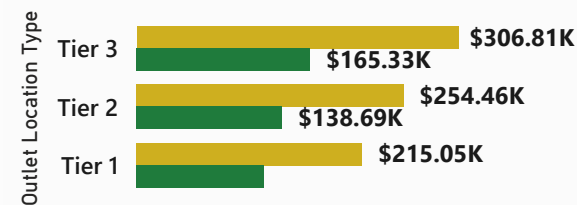
## FAT CONTAINT

Low Fat Regular

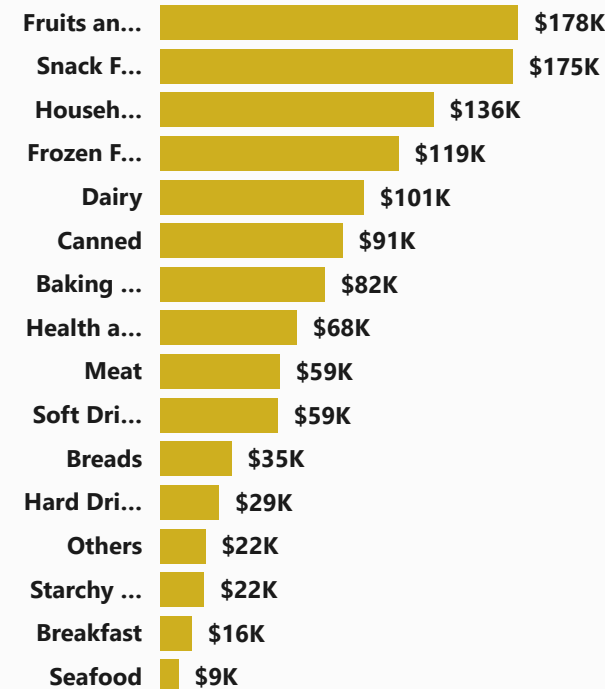


## FAT BY OUTLET

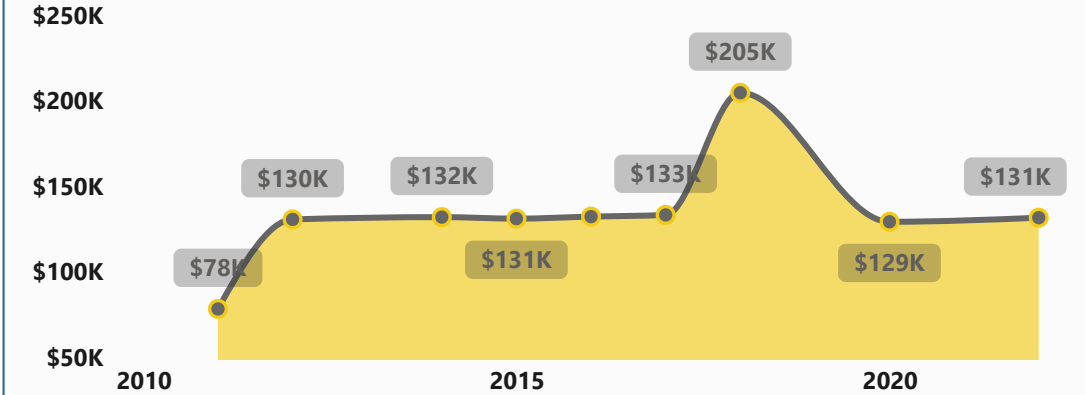
Low Fat Regular



## ITEM TYPE

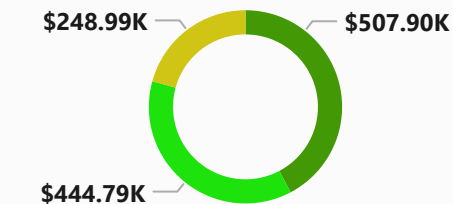


## OUTLET ESTABLISHMENT

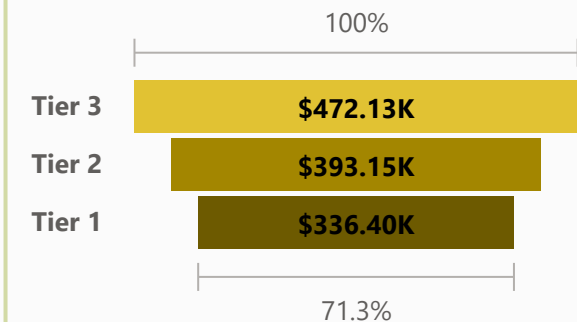


## OUTLET SIZE

Medium Small High



## OUTLET LOCATION



## OUTLET TYPE

Outlet Type	Total Sales	NO.of Items	Avg sales	Avg Rating	Item Visibility
Supermarket Type1	\$787.55K	5577	\$141	4	0.06
Grocery Store	\$151.94K	1083	\$140	4	0.10
Supermarket Type3	\$130.71K	935	\$140	4	0.06
Supermarket Type2	\$131.48K	928	\$142	4	0.06