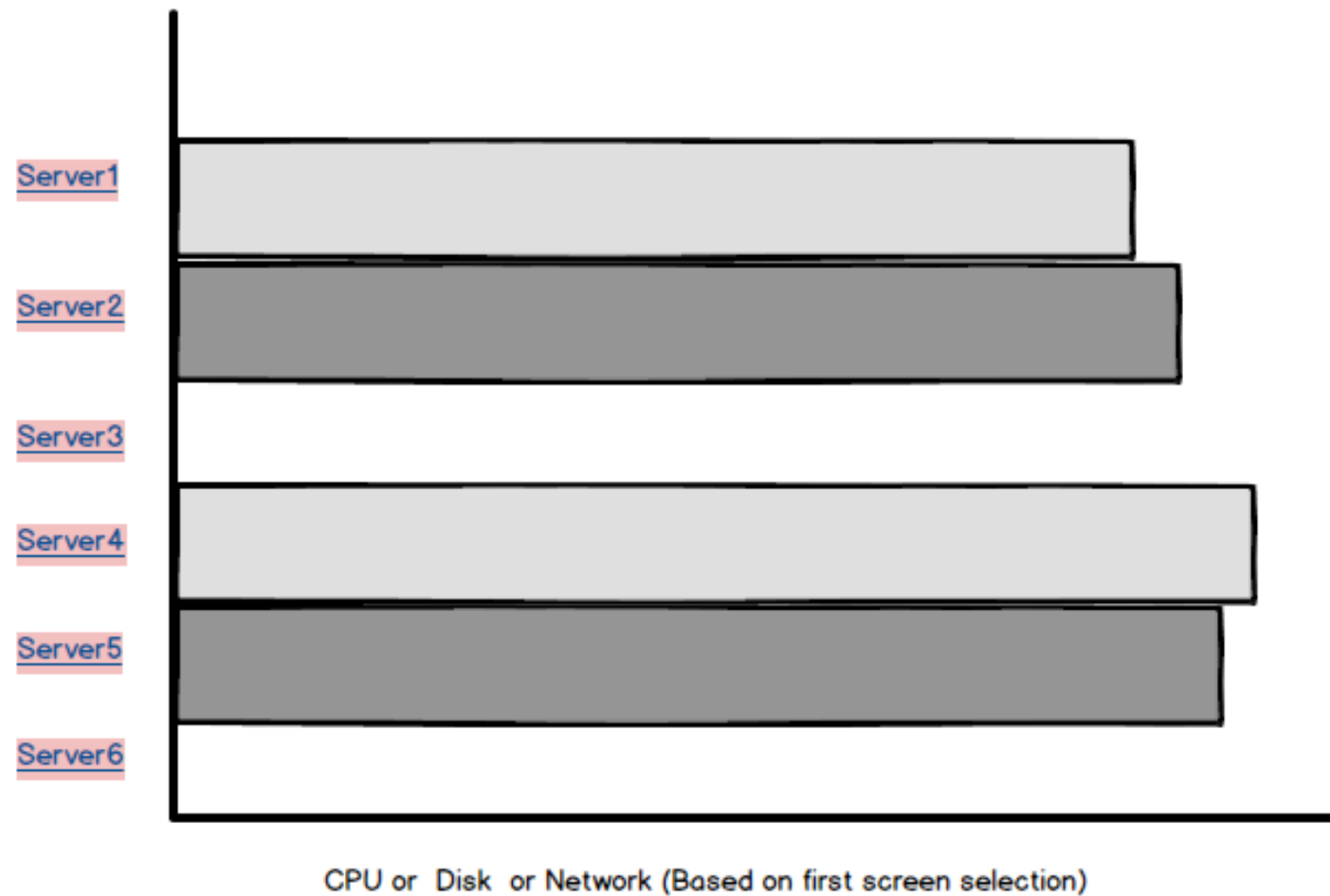


Devices by CPU or Disk or Network

(Based on first screen selection)

- ☒ Bar chart
- ☐ Pie chart
- ☐ Column chart
- ☐ Line chart



[Summary](#)[Alerts](#)[Monitors](#)[Graphs](#)

V CPU Alerts


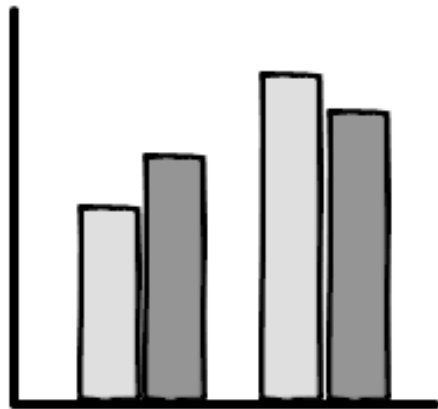
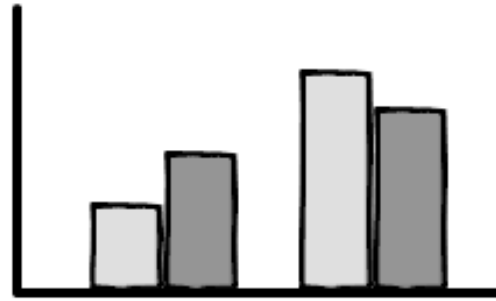
Message	Severity	Technician	Last Updates
Server1 cpu critical	Critical	Perter	Jan 23 2014 5.30 pm

V Disk Alerts

Message	Severity	Technician	Last Updates
Server1 cpu critical	Critical	Perter	Jan 23 2014 5.30 pm

V Network Alerts

Message	Severity	Technician	Last Updates
Server1 cpu critical	Critical	Perter	Jan 23 2014 5.30 pm



Summary

Alerts

Monitors

Graphs

V Service Monitors

V Performance monitors

V ??? Monitors

Summary

Alerts

Monitors

Graphs

Device Details

Host Name :

IP Address :

Geographical Location :

Vendor :

Memory :

CPU :

Device Type :

??? :

Settings link used for config is visible only for admin users

Overview

	Critical	Warning	OK
CPU Utilization	5	10	15
Disk Usage	3	25	2
Network Utilization	7	3	20

Clicking on each links will drill down to next page

CPU Utilization

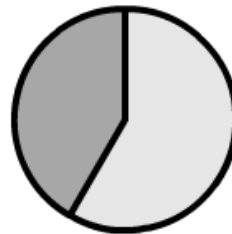
OK



Aggregation using Gauge representation

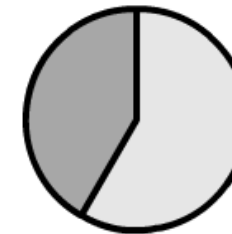
Disk Usage

Critical



Network Utilization

Warning



Health Monitor over time span

Type:

CPU

Disk

Network



3D representation graph based on time span for selected parameter



Network Monitoring Application

User name

Password

Mode

 ▼