



# ROAD ACCIDENT ANALYSIS

Road Surface

All

Weather Conditions

All

Total CY Casualties

195.7K

-11.9%

Total CY Accidents

144.4K

-11.7%

CY Fatal Casualties

2.9K

-33.3%

CY Serious Casualties

27.0K

-16.2%

CY Slight Casualties

165.8K

-10.6%

## Casualties By Vehicle Type



AGRICULTURE

399



BIKE

15610



BUS

6573



CAR

155804



OTHERS

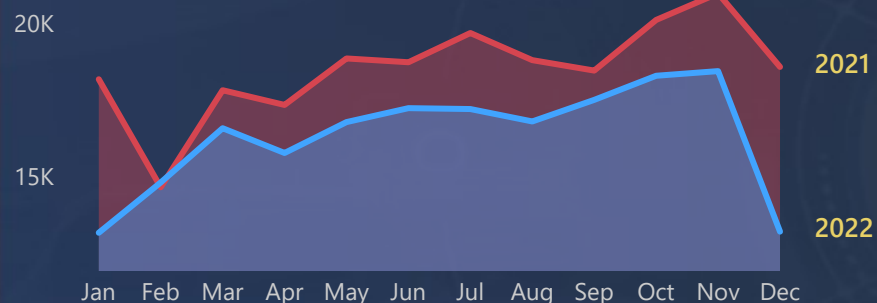
1446



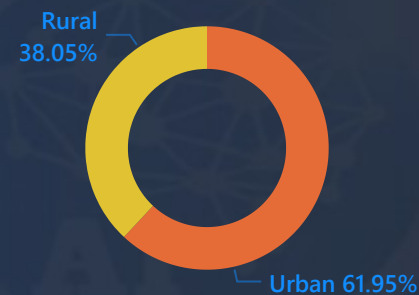
VAN

15905

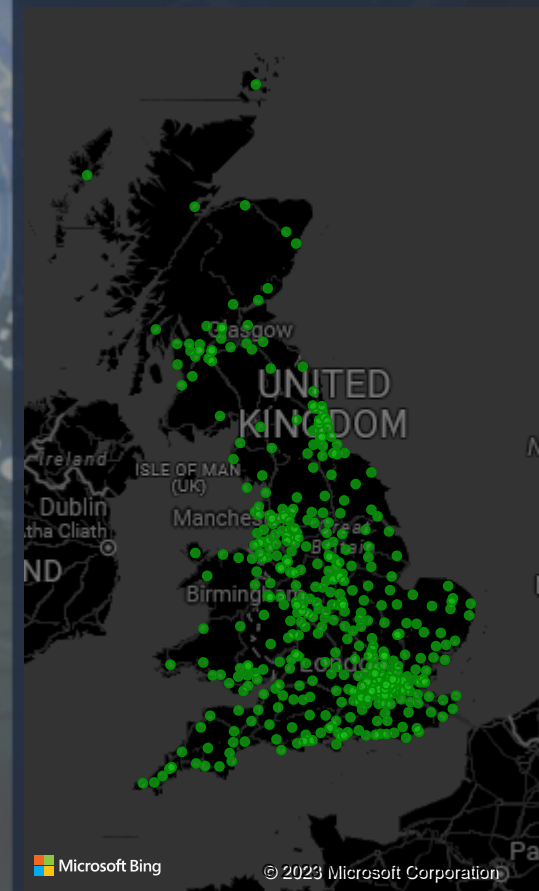
## CY Casualties Vs PY Casualties Monthly Trend



## Casualties By Urban/Rural



## Casualties By Location



## Casualties By Road Type



## Casualties By Light Condition

