

General overview

- I have an existing website for a small business (in the industry of professional service)
- Here is the demo of website frontend (no backend):
<http://mywebsitedemo.epizy.com>
- Total 6 webpages: 5 static html webpages, and another 1 webpage with form submission functionality
- The backend is already built (but not shown in demo). Any backend work is **not** needed.
- Please re-design the existing website style and layout, to make the new website have a modern looking and appear more professional.
- **must hand-code html/js/css, cannot use any CMS**

Home Page with Comments

The logo image is 156x32 pixels. If necessary, you may change its size in your new design, but you should keep the aspect ratio of 156:32.

Logo Image

Placeholder of The Name Of The Website



Here's Slogan 1 Placeholder ★ Here's Slogan 2 Placeholder ★ Here's Slogan 3 Placeholder

HOME

INTRODUCTION

HOW TO FLOW

FAQ

ABOUT US

SUBMIT FORM



Header Text 1:

Donec semper feugiat malesuada sidas.
Proin tempus interdum justo eu ultrices.
Nunc tincidunt fermentum sodales hicol.
Quisque nec turpis tortor, a sodales justo.



Header Text Placeholder A

Nulla ornare, nulla et egestas hendrerit, ipsum dui
vulputate dolor, et ornare orci erat eleifend pede.
Fusce eros libero, vestibulum non, elementum eu,
suscipit eget, leo. Donec consectetur tincidunt diam.
Sed et mauris in ligula feugiat hendrerit. Cras neque



Header Text Placeholder B

Fusce pharetra convallis urna. Quisque ut nisi,
nascetur ridiculus mus. Vestibulum vulputate metus in
ligula. Ut at tellus. Suspendisse potenti. Mauris in orci
eget risus condimentum tristique. Vivamus egestas,
neque ac posuere egestas, ante justo malesuada nunc.

The name of the website has 38 letters. If you wish, you may change the size or place it in elsewhere in the new design, but you must keep it 38 letters, and place it in a very **prominent** position.

Logo Image

Placeholder of The Name Of The Website



Here's Slogan 1 Placeholder ★ Here's Slogan 2 Placeholder ★ Here's Slogan 3 Placeholder

HOME

INTRODUCTION

HOW TO FLOW

FAQ

ABOUT US

SUBMIT FORM



Header Text 1:

Donec semper feugiat malesuada sidas.
Proin tempus interdum justo eu ultrices.
Nunc tincidunt fermentum sodales hicul.
Quisque nec turpis tortor, a sodales justo.



Header Text Placeholder A

Nulla ornare, nulla et egestas hendrerit, ipsum dui
vulputate dolor, et ornare orci erat eleifend pede.
Fusce eros libero, vestibulum non, elementum eu,
suscipit eget, leo. Donec consectetur tincidunt diam.
Sed et mauris in ligula feugiat hendrerit. Cras neque



Header Text Placeholder B

Fusce pharetra convallis urna. Quisque ut nisi,
nascetur ridiculus mus. Vestibulum vulputate metus in
ligula. Ut at tellus. Suspendisse potenti. Mauris in orci
eget risus condimentum tristique. Vivamus egestas,
neque ac posuere egestas, ante justo malesuada nunc.

These are 3 slogans. Each slogan has about 30 letters. In your new design, the 3 slogans must appear together simultaneously in a very **prominent** position.

Logo Image

Placeholder of The Name Of The Website



Here's Slogan 1 Placeholder ★ Here's Slogan 2 Placeholder ★ Here's Slogan 3 Placeholder

HOME

INTRODUCTION

HOW TO FLOW

FAQ

ABOUT US

SUBMIT FORM



Header Text 1:

Donec semper feugiat malesuada sidas.
Proin tempus interdum justo eu ultrices.
Nunc tincidunt fermentum sodales hical.
Quisque nec turpis tortor, a sodales justo.



Header Text Placeholder A

Nulla ornare, nulla et egestas hendrerit, ipsum dui
vulputate dolor, et ornare orci erat eleifend pede.
Fusce eros libero, vestibulum non, elementum eu,
suscipit eget, leo. Donec consectetur tincidunt diam.
Sed et mauris in ligula feugiat hendrerit. Cras neque



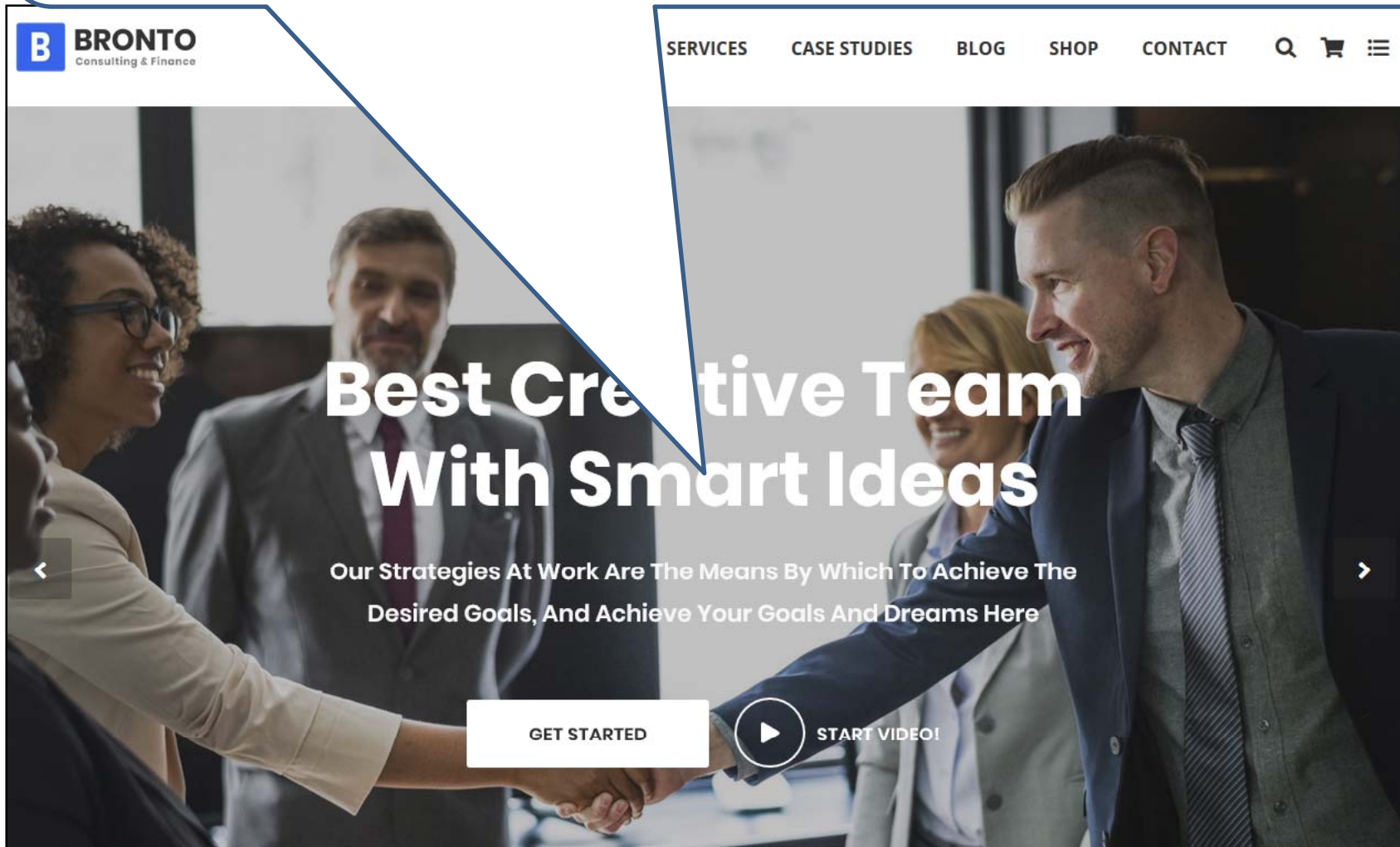
Header Text Placeholder B

Fusce pharetra convallis urna. Quisque ut nisi,
nascetur ridiculus mus. Vestibulum vulputate metus in
ligula. Ut at tellus. Suspendisse potenti. Mauris in orci
eget risus condimentum tristique. Vivamus egestas,
neque ac posuere egestas, ante justo malesuada nunc.

My thoughts about how to make the website name and the slogans in a **prominent** position:
The 38 letters can be put in the middle with a background image (I can provide the image).
The 3 slogans can be put underneath and has a typing-effect, like this:

<https://www.creativeblog.com/how-to/create-an-animated-typing-effect>

Note: These are just my thoughts. Feel free to propose better ideas and better effects.



This is the language selector. It is actually optional in the website. In the new design, the html code for selector should be easily removable (whenever I choose to do so) without any impact on webpage layout.

Logo Image

Placeholder of The Name Of The Website

Here's Slogan 1 Placeholder ★ Here's Slogan 2 Placeholder ★ Here's Slogan 3 Placeholder



HOME

INTRODUCTION

HOW TO FLOW

FAQ

ABOUT US

SUBMIT FORM



Header Text 1:

Donec semper feugiat malesuada sidas.
Proin tempus interdum justo eu ultrices.
Nunc tincidunt fermentum sodales hicul.
Quisque nec turpis tortor, a sodales justo.



Header Text Placeholder A

Nulla ornare, nulla et egestas hendrerit, ipsum dui vulputate dolor, et ornare orci erat eleifend pede. Fusce eros libero, vestibulum non, elementum eu, suscipit eget, leo. Donec consectetur tincidunt diam. Sed et mauris in ligula feugiat hendrerit. Cras neque



Header Text Placeholder B

Fusce pharetra convallis urna. Quisque ut nisi, nascetur ridiculus mus. Vestibulum vulputate metus in ligula. Ut at tellus. Suspendisse potenti. Mauris in orci eget risus condimentum tristique. Vivamus egestas, neque ac posuere egestas, ante justo malesuada nunc.

The 3 pictures change every 5 seconds (with 3 text fields on right). The images are at 400x266 pixels. If you wish, you may change their size in your new design, but you must keep the 3 images' aspect ratio of 3:2. Keeping the fade-in animation effect is not required.

[HOME](#)[HOW TO FLOW](#)[FAQ](#)[ABOUT US](#)[SUBMIT FORM](#)

Header Text 1:

Donec semper feugiat malesuada sidas.
Proin tempus interdum justo eu ultrices.
Nunc tincidunt fermentum sodales hicol.
Quisque nec turpis tortor, a sodales justo.



Header Text Placeholder A

Nulla ornare, nulla et egestas hendrerit, ipsum dui vulputate dolor, et ornare orci erat eleifend pede. Fusce eros libero, vestibulum non, elementum eu, suscipit eget, leo. Donec consectetur tincidunt diam. Sed et mauris in ligula feugiat hendrerit. Cras neque



Header Text Placeholder B

Fusce pharetra convallis urna. Quisque ut nisi, nascetur ridiculus mus. Vestibulum vulputate metus in ligula. Ut at tellus. Suspendisse potenti. Mauris in orci eget risus condimentum tristique. Vivamus egestas, neque ac posuere egestas, ante justo malesuada nunc.

These are 3 text fields that change every 5 seconds (with 3 pictures on left).
Each header text has 15 letters. Each sub-header text has about 180 letters.
I have added some placeholder texts.

Logo Image

Placeholder of The Name

Here's Slogan 1 Placeholder ★ Here's Slogan 2 Placeholder

Placeholder



HOME

INTRODUCTION

HOW TO FLOW

FAQ

SUBMIT FORM



Header Text 1:

Donec semper feugiat malesuada sidas.
Proin tempus interdum justo eu ultrices.
Nunc tincidunt fermentum sodales hicol.
Quisque nec turpis tortor, a sodales justo.



Header Text Placeholder A

Nulla ornare, nulla et egestas hendrerit, ipsum dui
vulputate dolor, et ornare orci erat eleifend pede.
Fusce eros libero, vestibulum non, elementum eu,
suscipit eget, leo. Donec consectetur tincidunt diam.
Sed et mauris in ligula feugiat hendrerit. Cras neque



Header Text Placeholder B

Fusce pharetra convallis urna. Quisque ut nisi,
nascetur ridiculus mus. Vestibulum vulputate metus in
ligula. Ut at tellus. Suspendisse potenti. Mauris in orci
eget risus condimentum tristique. Vivamus egestas,
neque ac posuere egestas, ante justo malesuada nunc.

My thoughts: in the new design, the 3 photos and associated texts can be just stack vertically like this in the homepage. Feel free to propose better ideas.



Header Text 1:

Donec semper feugiat malesuada sidas.
Proin tempus interdum justo eu ultrices.
Nunc tincidunt fermentum sodales hicul.
Quisque nec turpis tortor, a sodales justo.

Header Text 2:

Suspendisse arcu tortor, porta in lobortis et
Tuscipit eget nisl. In in lacinia orci.
Nunc euismod neque et purus gravida aliquet.
Ecenas vehicula tincidunt eros sed vulputate.



Header Text 3:

Aliquam nibh felis, fermentum sit amet ultricies.
Maecenas vehicula tincidunt eros sed vulputate.
Sed leo nunc, luctus eget sollicitudin nec.
Vitae euismod dolor semper at. Aliquam ligula.



These are 4 icons. Each icon image is 50x50 pixels. If you wish, you may slightly change its size in your new design, but you must keep the aspect ratio 1:1.



Header Text Placeholder A

Nulla ornare, nulla et egestas hendrerit, ipsum dui vulputate dolor, et ornare orci erat eleifend pede. Fusce eros libero, vestibulum non, elementum eu, suscipit eget, leo. Donec consectetur tincidunt diam. Sed et mauris in ligula feugiat hendrerit. Cras neque purus, mollis non, adipiscing ac, pretium eget, turpis. Cum sociis natoque penatibus et magnis dis parturient.



Header Text Placeholder C

Fusce a augue. Nullam ac erat. Donec a ipsum. Nullam tristique leo id lacus. Sed sed pede non arcu ornare interdum. Maecenas justo elit, rutrum in, adipiscing id, laoreet in, libero. Curabitur scelerisque sodales justo. Pellentesque non sapien quis igula iaculis vestibulum. Aenean dignissim arcu gravida nisi. Tempor elit enim at massa. Duis ac nisl. Nullam pulvinar.



Header Text Placeholder B

Fusce pharetra convallis urna. Quisque ut nisi, nascetur ridiculus mus. Vestibulum vulputate metus in ligula. Ut at tellus. Suspendisse potenti. Mauris in orci eget risus condimentum tristique. Vivamus egestas, neque ac posuere egestas, ante justo malesuada nunc. Ut sagittis ultrices urna eget erat non. Neque porro quisquam. Curabitur suscipit.



Header Text Placeholder D

Vestibulum lobortis. Cras risus ipsum, faucibus ut, ullamcorper id. Nullam non gravida purus dolor ipsum amet sit. Nec eleifend tincidunt nisi. Vestibulum lobortis. Donec at euismod nibh, eu bibendum quam. Lorem ipsum dolor sit amet, consectetur adipiscing elit. In volutpat scelerisque odio a accumsan. Ut eu porttitor risus. Integer quis blandit nisl.

These are 4 text fields. Each header text has about 25 letters. Each sub-header text has about 350 letters. I have added some placeholder texts.



Header Text Placeholder A

Nulla ornare, nulla et egestas hendrerit, ipsum dui vulputate dolor, et ornare orci erat eleifend pede. Fusce eros libero, vestibulum non, elementum eu, suscipit eget, leo. Donec consectetur tincidunt diam. Sed et mauris in ligula feugiat hendrerit. Cras neque purus, mollis non, adipiscing ac, pretium eget, turpis. Cum sociis natoque penatibus et magnis dis parturient.



Header Text Placeholder C

Fusce a augue. Nullam ac erat. Donec a ipsum. Nullam tristique leo id lacus. Sed sed pede non arcu ornare interdum. Maecenas justo elit, rutrum in, adipiscing id, laoreet in, libero. Curabitur scelerisque sodales justo. Pellentesque non sapien quis igula iaculis vestibulum. Aenean dignissim arcu gravida nisi. Tempor elit enim at massa. Duis ac nisl. Nullam pulvinar.



Header Text Placeholder B

Fusce pharetra convallis urna. Quisque ut nisi, nascetur ridiculus mus. Vestibulum vulputate metus in ligula. Ut at tellus. Suspendisse potenti. Mauris in orci eget risus condimentum tristique. Vivamus egestas, neque ac posuere egestas, ante justo malesuada nunc. Ut sagittis ultrices urna eget erat non. Neque porro quisquam. Curabitur suscipit.




Header Text Placeholder D

Vestibulum lobortis. Cras risus ipsum, faucibus ut, ullamcorper id. Nullam non gravida purus dolor ipsum amet sit. Nec eleifend tincidunt nisi. Vestibulum lobortis. Donec at euismod nibh, eu bibendum quam. Lorem ipsum dolor sit amet, consectetur adipiscing elit. In volutpat scelerisque odio a accumsan. Ut eu porttitor risus. Integer quis blandit nisl.


Responsive design:

computer view




Header Text Placeholder A

Nulla ornare, nulla et egestas hendrerit, ipsum dui vulputate dolor, et ornare orci erat eleifend pede. Fusce eros libero, vestibulum non, elementum eu, suscipit eget, leo. Donec consectetur tincidunt diam. Sed et mauris in ligula feugiat hendrerit. Cras neque purus, mollis non, adipiscing ac, pretium eget, turpis. Cum sociis natoque penatibus et magnis dis parturient.




Header Text Placeholder B

Fusce pharetra convallis urna. Quisque ut nisi, nascetur ridiculus mus. Vestibulum vulputate metus in ligula. Ut at tellus. Suspendisse potenti. Mauris in orci eget risus condimentum tristique. Vivamus egestas, neque ac posuere egestas, ante justo malesuada nunc. Ut sagittis ultrices urna eget erat non. Neque porro quisquam. Curabitur suscipit.



Header Text Placeholder C


Fusce a augue. Nullam ac erat. Donec a ipsum. Nullam tristique leo id lacus. Sed sed pede non arcu ornare interdum. Maecenas justo elit, rutrum in, adipiscing id, laoreet in, libero. Curabitur scelerisque sodales justo. Pellentesque non sapien quis igula iaculis vestibulum. Aenean dignissim arcu gravida nisi. Tempor elit enim at massa. Duis ac nisl. Nullam pulvinar.



Header Text Placeholder D


Vestibulum lobortis. Cras risus ipsum, faucibus ut, ullamcorper id. Nullam non gravida purus dolor ipsum amet sit. Nec eleifend tincidunt nisi. Vestibulum lobortis. Donec at euismod nibh, eu bibendum quam. Lorem ipsum dolor sit amet, consectetur adipiscing elit. In volutpat scelerisque odio a accumsan. Ut eu porttitor risus. Integer quis blandit nisl.

mobile view




Header Text Placeholder A

Nulla ornare, nulla et egestas hendrerit, ipsum dui vulputate dolor, et ornare orci erat eleifend pede. Fusce eros libero, vestibulum non, elementum eu, suscipit eget, leo. Donec consectetur tincidunt diam. Sed et mauris in ligula feugiat hendrerit. Cras neque purus, mollis non, adipiscing ac, pretium eget, turpis. Cum sociis natoque penatibus et magnis dis parturient.




Header Text Placeholder B

Fusce pharetra convallis urna. Quisque ut nisi, nascetur ridiculus mus. Vestibulum vulputate metus in ligula. Ut at tellus. Suspendisse potenti. Mauris in orci eget risus condimentum tristique. Vivamus egestas, neque ac posuere egestas, ante justo malesuada nunc. Ut sagittis ultrices urna eget erat non. Neque porro quisquam. Curabitur suscipit.



Header Text Placeholder C

Fusce a augue. Nullam ac erat. Donec a ipsum. Nullam tristique leo id lacus. Sed sed pede non arcu ornare interdum. Maecenas justo elit, rutrum in, adipiscing id, laoreet in, libero. Curabitur scelerisque sodales justo. Pellentesque non sapien quis igula iaculis vestibulum. Aenean dignissim arcu gravida nisi. Tempor elit enim at massa. Duis ac nisl. Nullam pulvinar.



Header Text Placeholder D

Vestibulum lobortis. Cras risus ipsum, faucibus ut, ullamcorper id. Nullam non gravida purus dolor ipsum amet sit. Nec eleifend tincidunt nisi. Vestibulum lobortis. Donec at euismod nibh, eu bibendum quam. Lorem ipsum dolor sit amet, consectetur adipiscing elit. In volutpat scelerisque odio a accumsan. Ut eu porttitor risus. Integer quis blandit nisl.

This is footer and copyright information. Please note that I don't want to show any address or any map information in here. So the footer needs to be very simple in your new design. I have added some placeholder texts.



Header Text Placeholder A

Nulla ornare, nulla et a
vulputate dolor, et ornar
Fusce eros libero, vestibul
suscipit eget, leo. Donec con
Sed et mauris in ligula feugiat
purus, mollis non, adipiscing ac,
Cum sociis natoque penatibus et n



Header Text Placeholder B

Fusce a augue. Nullam ac erat. Donec a ips
tristique leo id lacus. Sed sed pede non arcu
interdum. Maecenas justo elit, rutrum in, adipi
laoreet in, libero. Curabitur scelerisque sodales j
Pellentesque non sapien quis igula iaculis vestibulu
Aenean dignissim arcu gravida nisi. Tempor elit enim
at massa. Duis ac nisl. Nullam pulvinar.



Header Text Placeholder C

Fusce pharetra convallis urna. Quisque ut nisi,
nascetur ridiculus mus. Vestibulum vulputate metus in
ligula. Ut at tellus. Suspendisse potenti. Mauris in orci
eget risus condimentum tristique. Vivamus egestas,
neque ac posuere egestas, ante justo malesuada nunc.
Ut sagittis ultrices urna eget erat non. Neque porro
quisquam. Curabitur suscipit.



Header Text Placeholder D

Vestibulum lobortis. Cras risus ipsum, faucibus ut,
ullamcorper id. Nullam non gravida purus dolor ipsum
amet sit. Nec eleifend tincidunt nisi. Vestibulum
lobortis. Donec at euismod nibh, eu bibendum quam.
Lorem ipsum dolor sit amet, consectetur adipiscing
elit. In volutpat scelerisque odio a accumsan. Ut eu
porttitor risus. Integer quis blandit nisl.

Submit Form Page with Comments

Logo Image

Placeholder of The Name Of The Website



Here's Slogan 1 Placeholder ★ Here's Slogan 2 Placeholder ★ Here's Slogan 3 Placeholder

HOME

INTRODUCTION

HOW TO FLOW

FAQ

ABOUT US

SUBMIT FORM

SUBMIT FORM

Quisque nec turpis tortor, a sodales justo. Aenean ornare ven blandit. Nam iaculis ante vel turpis rhoncus ullamcorper. Etiam et rhoncus at, pellentesque a nisi. Phasellus eget tortor nibh, Fusce nibh diam, sagittis eget volutpat at, pellentesque in odio. In in lacinia orci. Nunc euismod neque et purus gravida aliquet. Cras vulputate erat elementum nibh commodo pharetra.

Your Email

Confirm Your Email

Nam iaculis ante vel turpis rhoncus ullamcorper. Etiam turpis nisl, aliquet

Lorem ipsum dolor sit amet odio, consectetur adipiscing elit comm?

--- Please Select ---

If a user enters hotmail, then it will display error message. This functionality is already done by using jquery validator. Please keep this functionality.

If a user chooses "No", then it will display warning message. This functionality is already completed by using JavaScript. Please keep this functionality.

Aenean commodo ligula eget ele
Cum sociis natoque penatibus et
Aenean massa ed yaur ad magnis?

First check minlength: 25. Then
check input for two words ABC and
EDF. If ABC and DEF are not input
by the client, then show an error
message, and this entire form
cannot submit.

This field will verify if the user
has entered two words ABC
and DEF. If not, then it will
display error message, and
users cannot submit the form.
This functionality is already
done by using jquery validator.
Please keep this functionality.

Requirements for <textarea>:

Look at this: <https://www.appacademy.io/immersive/application/full-time>

Go to “Employment History” section. Here is the screenshot:

Work Experience

Employment History ? *

I want to do something similar:

Make the caption above the <textarea>, so that the <textarea> is wider.

Nam iaculis ante vel turpis rhoncus ullamcorper. Etiam turpis nisl, aliquam et rhoncus at.

Your Education


I need this field re-designed. User should be able to click a (+) button to add a row. And users may click to add more rows of education. Each row must have the following: Year, University, Website, City, State, Major, Degree. All these are free text. Must validate user input.

I need this re-designed. User should be able to click (+) button to add multiple records of education. Each record must have the following: Year, University, Website, City, State, Major, Degree. All these are free text except for State which is a selector. After user added multiple education records, all of the education records must be **combined together** into **one string** for form submission. Do **not** separately submit each education record. This is because backend is already built (ajax/php/mysql backend is complete, so **no** backend work).


One of my thought about the “Your Education” section

Your Education

2016 Harvard Univ **[EDIT]** **[DELETE]**

 (click to add more of your education)





Year From	Year To	University Name
University Website	City	State
Major	Degree	
<div>Save</div>		

New lightbox
will pop up
and will look
similar to this

Another thought about the “Your Education” section

Instead of lightbox, we could display groups of form fields. Here is a rough mock up:

Please enter your education details

[year from] [year to]
[university name] [city] [state]
[university website]
[major] [degree]

[+ Add more of your education]

click button to
add/remove

Please enter your education details

[year from] [year to]
[university name] [city] [state]
[university website]
[major] [degree]

[year from] [year to]
[university name] [city] [state]
[university website]
[major] [degree] **[DELETE]**

[+ Add more of your education]

Note:

You may or may not use lightbox, as long as your code can meet the requirement that user can add/edit/delete multiple education records.

Then all of education records must be **combined together** into **one single string** for submission. **Don't** submit each individual field.

ZipCode

validate 00000

Your wage

--- Please Select ---

Do you have family ?

--- Please Select ---

Your Household Wage

--- Please Select ---

Please enter your age *

see * for detail

Submit Application

ajax message here: submitting form, please wait

If a user chooses "No Family", then "Household Wage" must disappear. The two wages must be combined with a comma and submitted to the form. Do not separately submit. This functionality is already completed by using JavaScript. Please keep this functionality.

If age is less than 18, then if user clicks submit, it will show an alert, and prevent the form from be submitted.

Use AJAX to show successful or error messages. This functionality is already completed by using JavaScript. Please keep this functionality.

General Requirements for New Design:

- must hand-code html/js/css, cannot use any CMS
- must be responsive (both desktop and mobile)
- must be compatible with all major web browsers
- source code must be as simple as possible
- source code must be clean and easy to read
- source code must pass w3 validator syntax checker
- white background and professional clean looking
- keep existing text and images placeholders
- keep text font and style as much as possible
- font face must be Tahoma or Verdana

Suggestions for New Design Style:

- Here are some examples that look good to me:
- <https://airtable.com/>
- <https://www.earthclassmail.com/>
- <https://bronto.netlify.app/>
- <https://www.virtual-dba.com/>
- <https://demos.dopetheme.com/html/esto/>
- <http://frontify.xyz/html/stbbiz/stbbiz/home3.html>
- <http://frontify.xyz/html/stbbiz/stbbiz/home6.html>
- The above websites are just examples of some professional business website templates. Personally, I like these kind of “**styles**” which look **elegant & clean & professional**. However, you don't need to use any of these templates.
- Current images may be a little small. If you need larger images, please feel free to resize placeholder images (but keep aspect ratio). I can provide new images if needed.

In your bid proposal, please mention: “I have reviewed the PDF file and understand the requirements”.

Thank you