

SALES DASHBOARD

Mr. Nitin Chityal

Kg

First Master Data.UOM

17%

Profit%

134K

Total selling value

Year
All

SALE TYPE
Online

PAYMENT MODE
All

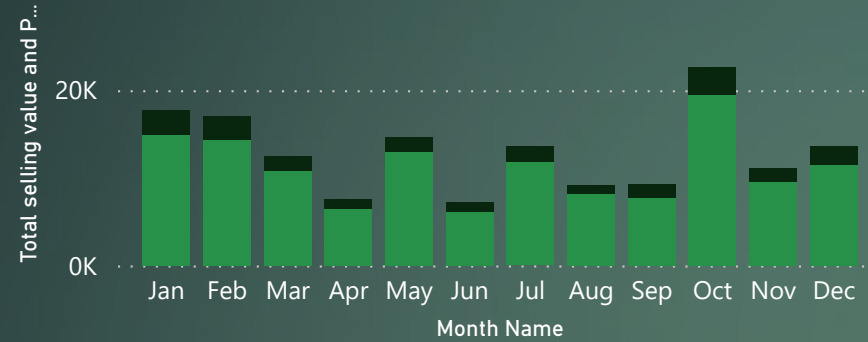
131
QUANTITY

1713
Profit


Month N...
☐ Jan
☐ Feb
☐ Mar
☐ Apr
☐ May
☐ Jun
☒ Jul
☐ Aug
☐ Sep
☐ Oct
☐ Nov
☐ Dec

Total selling value and Profit by Month Name

Total selling value Profit




Total selling value by Master Data.PRODUCT



Total selling value by Master Data.CATEGORY



Total selling value by PAYMENT MODE



Total selling value by SALE TYPE



Total selling value by Day

