

Super Sample Superstore Dashboard

DESCRIPTIVE

PRESCRIPTIVE

ANNOTATIONS

START DATE
9/1/2016

END DATE
3/31/2017

SELECT REGION
East

DATE COMPARISON
Prior Period

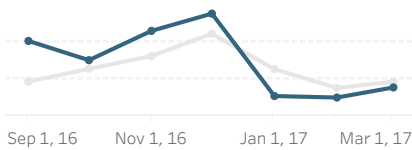
DATE GRANULARITY
Month



▲ \$104,007 SALES



TREND



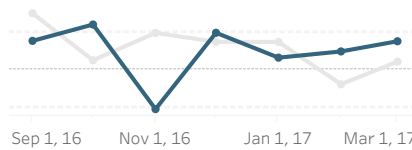
REGION COMPARISON



▼ 9.2% PROFIT RATIO



TREND



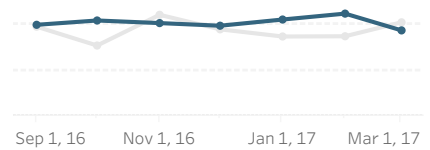
REGION COMPARISON



▲ 4.0 AVG DAYS TO SHIP



TREND



REGION COMPARISON



This workbook was created by Ryan Sleeper using the Sample - Superstore.xlsx data source.

