

ROAD ACCIDENT ANALYSIS

Road Surface

All

Weather Conditions

Rain

Total CY Casualties

26.3K

-16.2%

Total CY Accidents

19.0K

-15.1%

CY Fatal Casualties

0.3K

-48.7%

CY Serious Casualties

3150

-24.4%

CY Slight Casualties

22.9K

-14.3%

Casualties by Vehicle



Agricultural

51



Bike

1983



Bus

893



Car

21041



Other

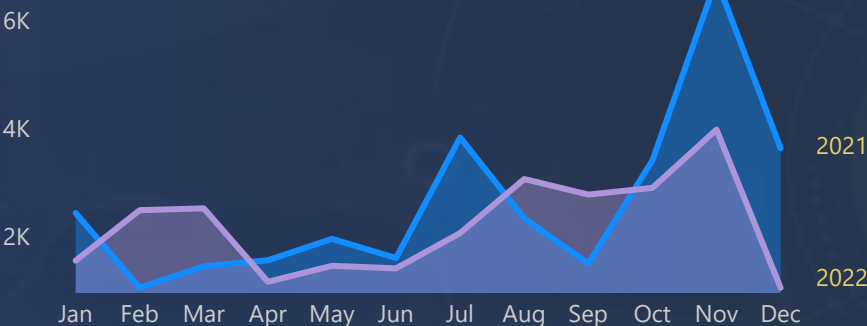
192



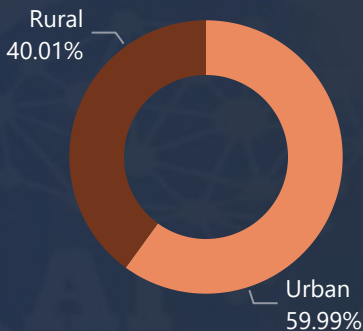
Van

2154

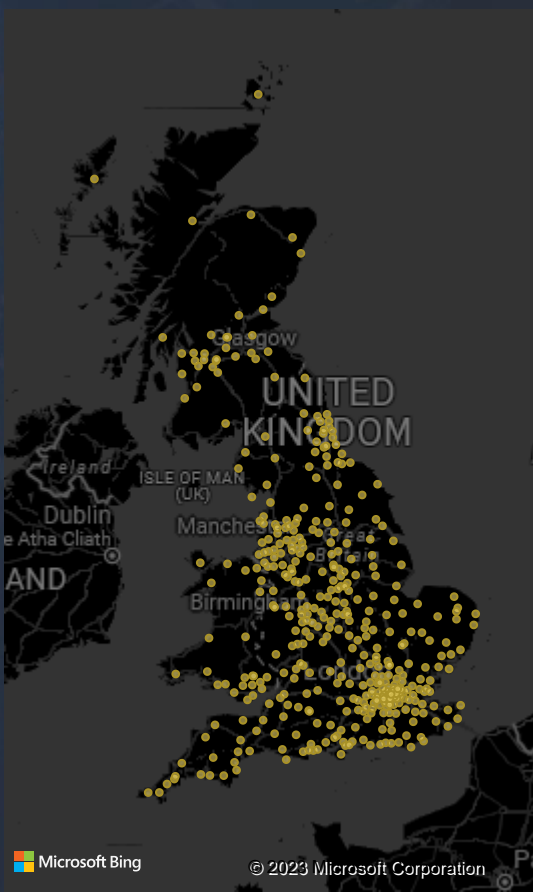
CY Casualties V/S PY Casualties Monthly Trend



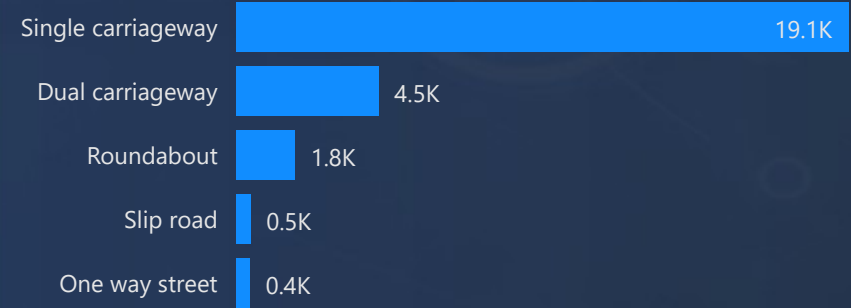
CY Casualties by Urban/Rural_Area



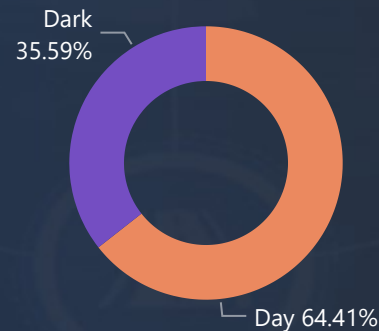
Casualties By Location



Casualties by Road Type_Type



Casualties by Light Conditions



CY Casualties