

STOCK MARKET ANALYSIS

Stocks

- ☐ AAPL
- ☐ GOOG
- ☐ MSFT
- ☐ NFLX

Total Stocks

4

Count of Ticker

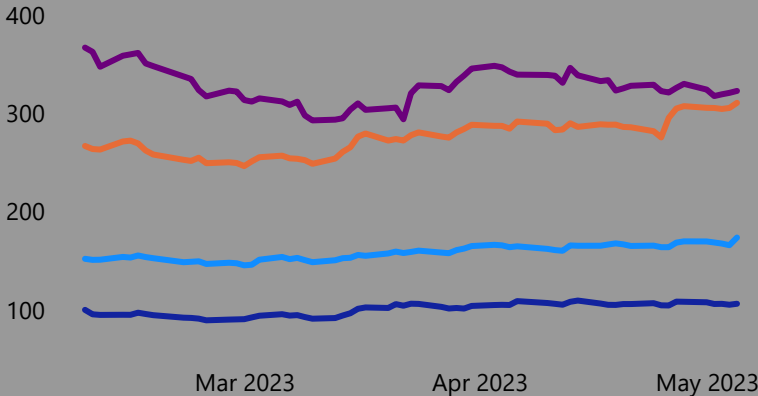
Average Volume

31.89M

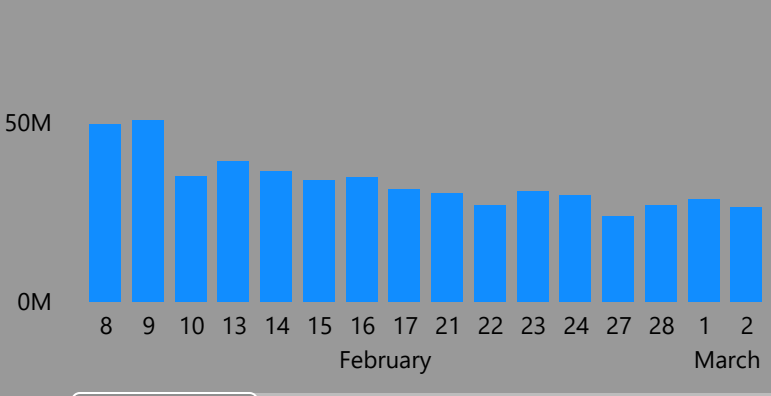
Average Cumulative Volume

1.07bn

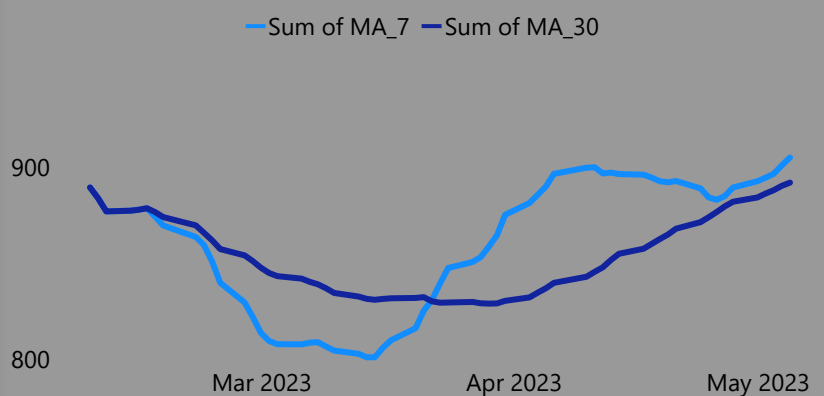
Price Trend



Spike in Trading Volume



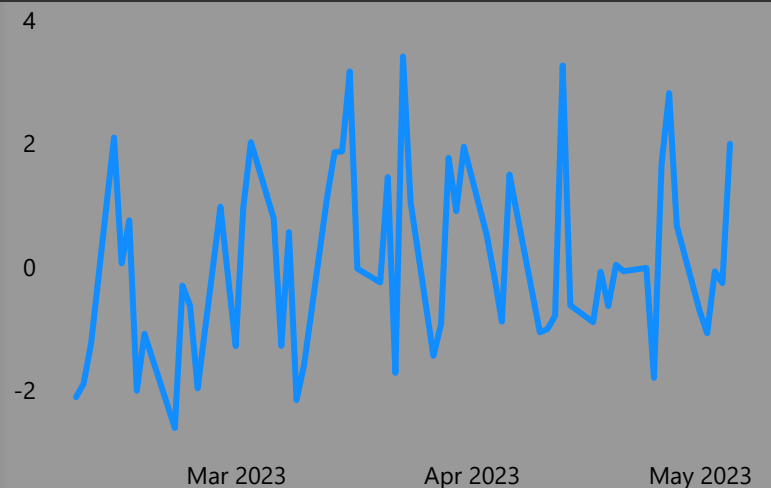
Moving Average 7 and 30



Summary view of each Stock

Ticker	Avg Volume	Avg Volatility	Avg Daily Return
AAPL	5,99,05,259.02	1.26	0.20
GOOG	3,06,75,972.13	2.12	-0.01
MSFT	3,05,20,598.36	1.55	0.26
NFLX	64,74,721.31	2.24	-0.17
Total	3,18,94,137.70	1.80	0.07

Average Daily Return



Risk vs Reward

