

SUPPLY CHAIN
MANAGEMENT

Total Products Sold

46K

Total Revenue

577.60K

Total Profit

572.32K

Average Profit Margin (%)

9,862%

Average Lead Time

17.35

supplier_name

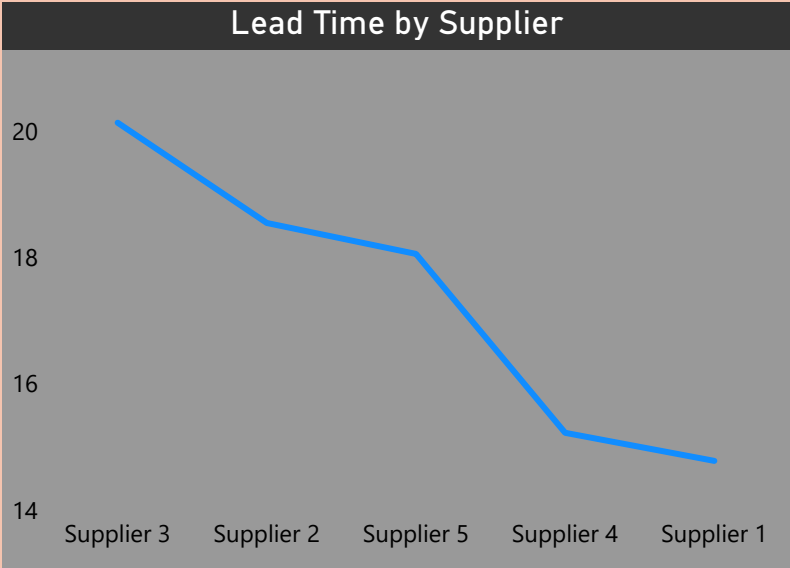
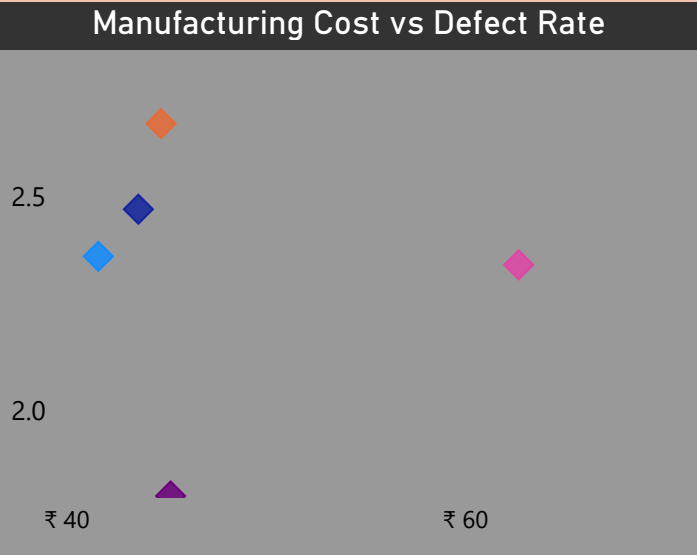
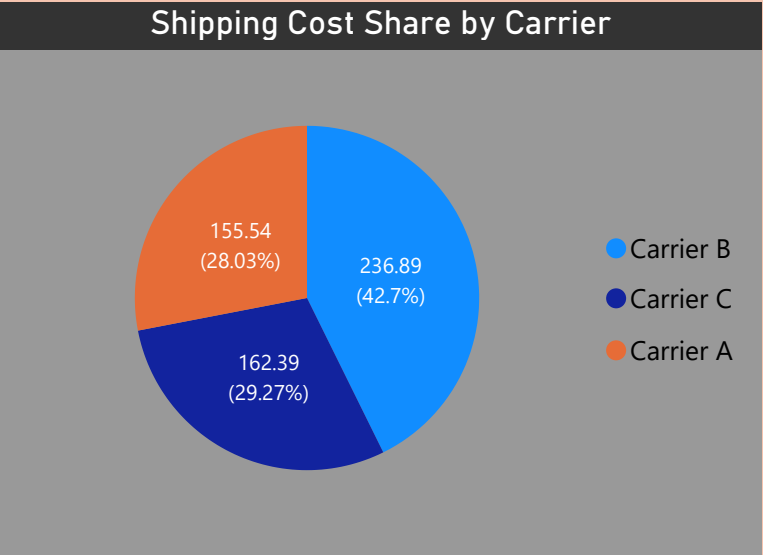
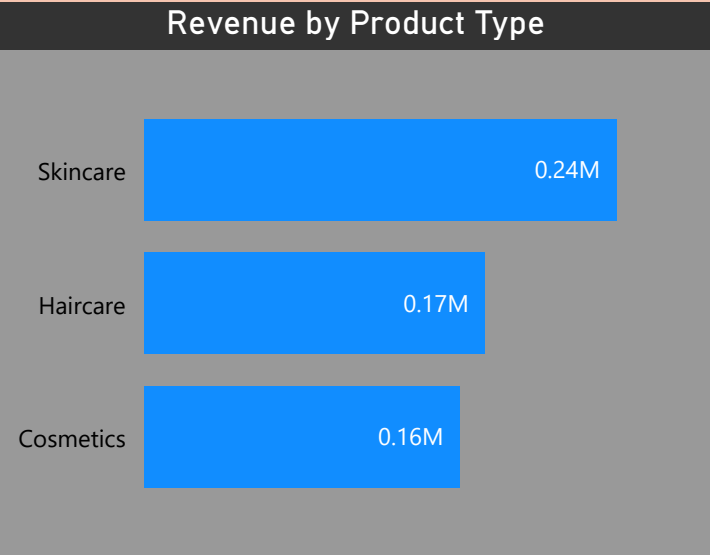
All

product_type

All

location

All



Supplier Performance

| supplier_name | Average of avg_defect_rate | Average of avg_manufacturing_cost | Average of avg_lead_time | Sum of total_revenue |
|---------------|----------------------------|-----------------------------------|--------------------------|----------------------|
| Supplier 1 | 1.80 | 45.25 | 14.78 | 1,57,528.98 |
| Supplier 2 | 2.36 | 41.62 | 18.55 | 1,25,467.45 |
| Supplier 3 | 2.47 | 43.63 | 20.13 | 97,795.98 |
| Supplier 4 | 2.34 | 62.71 | 15.22 | 86,468.97 |
| Supplier 5 | 2.67 | 44.77 | 18.06 | 1,10,343.48 |
| Total | 2.33 | 47.60 | 17.35 | 5,77,604.86 |

